Part III. Administrative, Procedural, and Miscellaneous

26 CFR 601.201: Rulings and determination letters.

(Also Part I, sections 846; 1.846-1.)

Rev. Proc. 99-15

SECTION 1. PURPOSE

This revenue procedure prescribes the loss payment patterns and discount factors for the 1998 accident year. These factors will be used for computing discounted unpaid losses under § 846 of the Internal Revenue Code. See Rev. Proc. 98–11, 1998–4 I.R.B. 9, for background concerning the loss payment patterns and application of the discount factors.

SEC. 2. SCOPE

This revenue procedure applies to any taxpayer that is required to discount its unpaid losses under § 846 for a line of business using discount factors published by the Secretary.

SEC. 3. TABLES OF DISCOUNT FACTORS

.01 The following tables present separately for each line of business the discount factors under § 846 for accident year 1998. All the discount factors presented in this section were determined using the applicable interest rate under

§ 846(c) for 1998, which is 6.31 percent, and by assuming all loss payments occur in the middle of the calendar year.

.02 If the groupings of individual lines of business on the annual statement changes, taxpayers must discount the unpaid losses on the resulting lines of business in accordance with the discounting patterns that would have applied to those unpaid losses based on their classification on the 1995 annual statement. In addition, section V of Notice 88-100, 1988-2 C.B. 439, provides rules concerning the determination of losses for accident years not separately reported on the annual statement.

D:------

.03 Tables

Accident and Health (Other Than Disability Income or Credit Disability Insurance)

Discount factor for all years equals 96.9869 percent.

Auto Physical Damage

Tax Year	Cumulative Losses Paid (%)	Estimated Losses Paid Each Year (%)	Unpaid Losses at Year End (%)	Unpaid Losses at Year End (%)	Discount Factors (%)
AY+0	89.9430	89.9430	10.0570	9.7016	96.4662
AY+ 1	99.3814	9.4384	0.6186	0.5822	94.1086
AY+2	N/A	0.3093	0.3093	0.3000	96.9869
AY+ 3	N/A	0.3093	0.0000	0.0000	***

Commercial Auto/Truck Liability/Medical

			Discounted	
Cumulative	Estimated	Unpaid	Unpaid	
Losses	Losses Paid	Losses at	Losses at	Discount
Paid	Each Year	Year End	Year End	Factors
(%)	(%)	(%)	(%)	(%)
25.8075	25.8075	74.1925	64.9208	87.5031
49.8793	24.0718	50.1207	44.1976	88.1823
67.6592	17.7799	32.3408	28.6542	88.6007
79.7711	12.1119	20.2289	17.9741	88.8535
88.2132	8.4421	11.7868	10.4038	88.2671
93.1778	4.9646	6.8222	5.9415	87.0908
95.9623	2.7845	4.0377	3.4454	85.3310
97.0091	1.0468	2.9909	2.5835	86.3785
97.5719	0.5628	2.4281	2.1662	89.2148
98.2191	0.6471	1.7809	1.6357	91.8421
N/A	0.6471	1.1338	1.0717	94.5157
N/A	0.6471	0.4867	0.4721	96.9869
N/A	0.4867	0.0000	0.0000	***
	Losses Paid (%) 25.8075 49.8793 67.6592 79.7711 88.2132 93.1778 95.9623 97.0091 97.5719 98.2191 N/A N/A	Losses Losses Paid Paid Each Year (%) (%) (%) 25.8075 25.8075 49.8793 24.0718 67.6592 17.7799 79.7711 12.1119 88.2132 8.4421 93.1778 4.9646 95.9623 2.7845 97.0091 1.0468 97.5719 0.5628 98.2191 0.6471 N/A 0.6471 N/A 0.6471	Losses Losses Paid Losses at Year End Paid Each Year Year End (%) (%) (%) 25.8075 74.1925 49.8793 24.0718 50.1207 67.6592 17.7799 32.3408 79.7711 12.1119 20.2289 88.2132 8.4421 11.7868 93.1778 4.9646 6.8222 95.9623 2.7845 4.0377 97.0091 1.0468 2.9909 97.5719 0.5628 2.4281 98.2191 0.6471 1.7809 N/A 0.6471 1.1338 N/A 0.6471 0.4867	Losses Losses Paid Losses at Year End Losses at Year End Paid Each Year Year End Year End (%) (%) (%) (%) 25.8075 74.1925 64.9208 49.8793 24.0718 50.1207 44.1976 67.6592 17.7799 32.3408 28.6542 79.7711 12.1119 20.2289 17.9741 88.2132 8.4421 11.7868 10.4038 93.1778 4.9646 6.8222 5.9415 95.9623 2.7845 4.0377 3.4454 97.0091 1.0468 2.9909 2.5835 97.5719 0.5628 2.4281 2.1662 98.2191 0.6471 1.7809 1.6357 N/A 0.6471 1.1338 1.0717 N/A 0.6471 0.4867 0.4721

Composite Discount Factors

Tax Year	Cumulative Losses Paid	Estimated Losses Paid Each Year	Unpaid Losses at Year End	Discounted Unpaid Losses at Year End	Discount Factors
	(%)	(%)	(%)	(%)	(%)
AY+0	35.4611	35.4611	64.5389	55.1909	85.5157
AY+1	59.1449	23.6838	40.8551	34.2539	83.8423
AY+2	70.8220	11.6771	29.1780	24.3754	83.5404
AY+3	81.9019	11.0799	18.0981	14.4894	80.0603
AY+4	86.3688	4.4669	13.6312	10.7980	79.2152
AY+5	90.0497	3.6809	9.9503	7.6841	77.2246
AY+6	92.7488	2.6991	7.2512	5.3860	74.2771
AY+ 7	93.8259	1.0771	6.1741	4.6153	74.7524
AY+8	94.2415	0.4156	5.7585	4.4780	77.7634
AY+ 9	94.8568	0.6153	5.1432	4.1261	80.2252
AY+10	N/A	0.6153	4.5279	3.7520	82.8658
AY+11	N/A	0.6153	3.9125	3.3543	85.7336
AY+12	N/A	0.6153	3.2972	2.9316	88.9107
AY+13	N/A	0.6153	2.6819	2.4821	92.5511
AY+14	N/A	0.6153	2.0665	2.0043	96.9869
AY+15	N/A	2.0665	0.0000	0.0000	***
		Fidelity/Sure	ty	Discounted	
	Cumulative	Estimated	Unpaid	Unpaid	
	Losses	Losses Paid	Losses at	Losses at	Discount
Tax Year	Paid	Each Year	Year End	Year End	Factors
	(%)	(%)	(%)	(%)	(%)
AY+ 0	24.1540	24.1540	75.8460	70.0985	92.4222
AY+1	59.0961	34.9421	40.9039	38.4941	94.1086
AY+2	N/A	20.4520	20.4520	19.8357	96.9869
AY+3	N/A	20.4520	0.0000	0.0000	***
111 3	11/11	20.1320	0.0000	0.0000	
	Fin	nancial Guaranty/Mort	gage Guaranty		
	Cumulative	Estimated	Unpaid	Discounted Unpaid	
	Losses	Losses Paid	Losses at	Losses at	Discount
Tax Year	Paid	Each Year	Year End	Year End	Factors
	(%)	(%)	(%)	(%)	(%)
AY+0	9.2513	9.2513	90.7487	83.8302	92.3762
AY+1	50.5659	41.3146	49.4341	46.5217	94.1086
AY+2	N/A	24.7171	24.7171	23.9723	96.9869
AY+3	N/A	24.7171	0.0000	0.0000	***

International (Composite)

Discounted

Tax Year	Cumulative Losses Paid (%)	Estimated Losses Paid Each Year (%)	Unpaid Losses at Year End (%)	Unpaid Losses at Year End (%)	Discount Factors (%)
AY+0	35.4611	35.4611	64.5389	55.1909	85.5157
AY+1	59.1449	23.6838	40.8551	34.2539	83.8423
AY+2	70.8220	11.6771	29.1780	24.3754	83.5404
AY+3	81.9019	11.0799	18.0981	14.4894	80.0603
AY+4	86.3688	4.4669	13.6312	10.7980	79.2152
AY+5	90.0497	3.6809	9.9503	7.6841	77.2246
AY+ 6	92.7488	2.6991	7.2512	5.3860	74.2771
AY+ 7	93.8259	1.0771	6.1741	4.6153	74.7524
AY+ 8	94.2415	0.4156	5.7585	4.4780	77.7634
AY+ 9	94.8568	0.6153	5.1432	4.1261	80.2252
AY+10	N/A	0.6153	4.5279	3.7520	82.8658
AY+11	N/A	0.6153	3.9125	3.3543	85.7336
AY+12	N/A	0.6153	3.2972	2.9316	88.9107
AY+13	N/A	0.6153	2.6819	2.4821	92.5511
AY+14	N/A	0.6153	2.0665	2.0043	96.9869
AY+15	N/A	2.0665	0.0000	0.0000	***
	N	Iedical Malpractice —	Claims-Made		
Tax Year	Cumulative Losses Paid	Estimated Losses Paid Each Year	Unpaid Losses at Year End	Discounted Unpaid Losses at Year End	Discount Factors
	(%)	(%)	(%)	(%)	(%)
AY+0	6.3899	6.3899	93.6101	76.7454	81.9841
AY+ 1	24.0011	17.6112	75.9989	63.4297	83.4614
AY+2	42.6970	18.6959	57.3030	48.1554	84.0365
AY+3	58.0610	15.3640	41.9390	35.3527	84.2955
AY+4	69.6653	11.6043	30.3347	25.6187	84.4533
AY+5	75.6033	5.9380	24.3967	21.1127	86.5391
AY+ 6	81.8786	6.2753	18.1214	15.9746	88.1535

5.9753

1.6668

4.7818

4.7818

0.9157

12.1461

10.4793

5.6975

0.9157

0.0000

10.8217

9.7859

5.4731

0.8881

0.0000

89.0962

93.3839

96.0616

96.9869

AY+7

AY+8

AY+9

AY+10

AY+11

87.8539

89.5207

94.3025

N/A

Medical Malpractice — Occurrence

				Discounted	
	Cumulative	Estimated	Unpaid	Unpaid	
	Losses	Losses Paid	Losses at	Losses at	Discount
Tax Year	Paid	Each Year	Year End	Year End	Factors
	(%)	(%)	(%)	(%)	(%)
AY+0	2.1239	2.1239	97.8761	71.4127	72.9623
AY+1	6.4831	4.3592	93.5169	71.4242	76.3757
AY+2	15.5987	9.1156	84.4013	66.5322	78.8284
AY+3	31.9062	16.3075	68.0938	53.9163	79.1794
AY+4	45.0931	13.1868	54.9069	43.7218	79.6290
AY+5	50.0751	4.9821	49.9249	41.3439	82.8121
AY+ 6	60.9728	10.8976	39.0272	32.7165	83.8298
AY+7	69.2138	8.2411	30.7862	26.2837	85.3752
AY+ 8	72.8658	3.6519	27.1342	24.1769	89.1010
AY+ 9	80.0005	7.1347	19.9995	18.3460	91.7325
AY+10	N/A	7.1347	12.8648	12.1473	94.4228
AY+11	N/A	7.1347	5.7300	5.5574	96.9869
AY+12	N/A	5.7300	0.0000	0.0000	***

Miscellaneous Casualty

Tax Year	Cumulative Losses Paid (%)	Estimated Losses Paid Each Year (%)	Unpaid Losses at Year End (%)	Discounted Unpaid Losses at Year End (%)	Discount Factors (%)
AY+0	77.6669	77.6669	22.3331	21.1580	94.7384
AY+1	94.0673	16.4004	5.9327	5.5832	94.1086
AY+2	N/A	2.9664	2.9664	2.8770	96.9869
AY+3	N/A	2.9664	0.0000	0.0000	***

Multiple Peril Lines (Homeowners/Farmowners Multiple Peril, Commercial Multiple Peril, and Special Liability (Ocean Marine, Aircraft (All Perils), Boiler and Machinery))

Tax Year	Cumulative Losses Paid (%)	Estimated Losses Paid Each Year (%)	Unpaid Losses at Year End (%)	Discounted Unpaid Losses at Year End (%)	Discount Factors (%)
AY+0	55.9587	55.9587	44.0413	39.0450	88.6553
AY+1	77.8939	21.9352	22.1061	18.8920	85.4607
AY+2	84.0083	6.1144	15.9917	13.7797	86.1681
AY+3	91.3188	7.3105	8.6812	7.1116	81.9199
AY+4	92.1670	0.8482	7.8330	6.6858	85.3545
AY+5	94.3838	2.2168	5.6162	4.8220	85.8592
AY+6	96.4959	2.1121	3.5041	2.9486	84.1467
AY+7	97.3670	0.8712	2.6330	2.2365	84.9399
AY+8	98.0034	0.6364	1.9966	1.7214	86.2176
AY+ 9	98.4059	0.4025	1.5941	1.4151	88.7674
AY+10	N/A	0.4025	1.1916	1.0894	91.4173
AY+11	N/A	0.4025	0.7892	0.7431	94.1661
AY+12	N/A	0.4025	0.3867	0.3750	96.9869
AY+13	N/A	0.3867	0.0000	0.0000	***

Other (Including Credit)

			/		
Tax Year	Cumulative Losses Paid (%)	Estimated Losses Paid Each Year (%)	Unpaid Losses at Year End (%)	Discounted Unpaid Losses at Year End (%)	Discount Factors (%)
AY+ 0 AY+ 1 AY+ 2 AY+ 3	66.7418 89.2755 N/A N/A	66.7418 22.5337 5.3622 5.3622	33.2582 10.7245 5.3622 0.0000	31.3484 10.0927 5.2007 0.0000	94.2575 94.1086 96.9869 ***
		Other Liability — Cla	aims-Made		
Tax Year	Cumulative Losses Paid (%)	Estimated Losses Paid Each Year (%)	Unpaid Losses at Year End (%)	Discounted Unpaid Losses at Year End (%)	Discount Factors (%)
AY+ 0 AY+ 1 AY+ 2 AY+ 3 AY+ 4 AY+ 5 AY+ 6 AY+ 7 AY+ 8 AY+ 9 AY+10 AY+11	10.2440 29.3763 44.4111 67.8197 73.4753 78.8604 83.5027 84.0676 85.2129 90.5992 N/A N/A	10.2440 19.1323 15.0349 23.4086 5.6555 5.3852 4.6422 0.5649 1.1453 5.3863 5.3863 4.0145	89.7560 70.6237 55.5889 32.1803 26.5247 21.1396 16.4973 15.9324 14.7871 9.4008 4.0145 0.0000	73.7589 58.6864 46.8875 25.7103 21.5014 17.3057 13.6112 13.8876 13.5830 8.8865 3.8936 0.0000	82.1771 83.0973 84.3470 79.8946 81.0617 81.8638 82.5054 87.1656 91.8570 94.5285 96.9869 ***
		Other Liability — O	ccurrence		
Tax Year	Cumulative Losses Paid (%)	Estimated Losses Paid Each Year (%)	Unpaid Losses at Year End (%)	Discounted Unpaid Losses at Year End (%)	Discount Factors (%)
AY+ 0 AY+ 1 AY+ 2 AY+ 3 AY+ 4 AY+ 5 AY+ 6 AY+ 7 AY+ 8 AY+ 9 AY+10 AY+11 AY+12 AY+13	13.5751 26.3964 40.2725 55.4566 65.3309 74.0647 80.9090 84.3622 84.6163 86.7311 N/A N/A	13.5751 12.8213 13.8761 15.1841 9.8742 8.7339 6.8442 3.4532 0.2542 2.1147 2.1147 2.1147 2.1147	86.4249 73.6036 59.7275 44.5434 34.6691 25.9353 19.0910 15.6378 15.3837 13.2689 11.1542 9.0395 6.9247 4.8100	67.7139 58.7671 48.1680 35.5516 27.6139 20.3511 14.5784 11.9378 12.4290 11.0329 9.5486 7.9707 6.2932 4.5099	78.3500 79.8426 80.6464 79.8134 79.6498 78.4690 76.3627 76.3395 80.7938 83.1483 85.6057 88.1769 90.8806 93.7612
AY+14	N/A	2.1147	2.6953	2.6140	96.9869

2.6953

0.0000

0.0000

AY+15

Private Passenger Auto Liability/Medical

				Discounted	
	Cumulative	Estimated	Unpaid	Unpaid	
	Losses	Losses Paid	Losses at	Losses at	Discount
Tax Year	Paid	Each Year	Year End	Year End	Factors
	(%)	(%)	(%)	(%)	(%)
AY+0	37.9339	37.9339	62.0661	56.2567	90.6400
AY+1	67.7044	29.7705	32.2956	29.1111	90.1396
AY+2	81.5316	13.8272	18.4684	16.6913	90.3774
AY+3	89.8898	8.3583	10.1102	9.1266	90.2713
AY+4	94.6531	4.7633	5.3469	4.7912	89.6074
AY+5	97.1265	2.4734	2.8735	2.5433	88.5087
AY+6	98.4587	1.3322	1.5413	1.3302	86.3036
AY+7	98.9811	0.5224	1.0189	0.8755	85.9258
AY+8	99.2330	0.2519	0.7670	0.6710	87.4859
AY+ 9	99.4067	0.1737	0.5933	0.5343	90.0498
AY+10	N/A	0.1737	0.4196	0.3889	92.6798
AY+11	N/A	0.1737	0.2460	0.2344	95.2948
AY+12	N/A	0.1737	0.0723	0.0701	96.9869
AY+13	N/A	0.0723	0.0000	0.0000	***

Products Liability — Claims-Made

Tax Year	Cumulative Losses Paid (%)	Estimated Losses Paid Each Year (%)	Unpaid Losses at Year End (%)	Discounted Unpaid Losses at Year End (%)	Discount Factors (%)
AY+0	4.9750	4.9750	95.0250	75.3503	79.2952
AY+1	15.1072	10.1322	84.8928	69.6580	82.0540
AY+2	30.9560	15.8488	69.0440	57.7122	83.5875
AY+ 3	38.2420	7.2860	61.7580	53.8414	87.1813
AY+4	68.6101	30.3681	31.3899	25.9272	82.5975
AY+5	78.5966	9.9865	21.4034	17.2665	80.6719
AY+6	88.3971	9.8005	11.6029	8.2511	71.1122
AY+ 7	93.2957	4.8986	6.7043	3.7210	55.5008
AY+ 8	88.3815	-4.9142	11.6185	9.0226	77.6571
AY+ 9	89.6105	1.2290	10.3895	8.3247	80.1263
AY+10	N/A	1.2290	9.1604	7.5828	82.7774
AY+11	N/A	1.2290	7.9314	6.7940	85.6598
AY+12	N/A	1.2290	6.7024	5.9555	88.8568
AY+13	N/A	1.2290	5.4733	5.0641	92.5229
AY+14	N/A	1.2290	4.2443	4.1164	96.9869
AY+15	N/A	4.2443	0.0000	0.0000	***

Products Liability — Occurrence

Tax Year	Cumulative Losses Paid (%)	Estimated Losses Paid Each Year (%)	Unpaid Losses at Year End (%)	Discounted Unpaid Losses at Year End (%)	Discount Factors (%)
AY+0	9.0653	9.0653	90.9347	68.5447	75.3780
AY+1	14.9035	5.8382	85.0965	66.8503	78.5583
AY+2	29.2591	14.3555	70.7409	56.2670	79.5396
AY+3	45.6462	16.3871	54.3538	42.9213	78.9665
AY+4	57.5945	11.9483	42.4055	33.3101	78.5514
AY+5	63.8634	6.2689	36.1366	28.9483	80.1080
AY+6	75.2266	11.3632	24.7734	19.0587	76.9322
AY+7	78.2679	3.0413	21.7321	17.1256	78.8030
AY+8	78.1898	-0.0781	21.8102	18.2867	83.8447
AY+ 9	81.8722	3.6825	18.1278	15.6437	86.2972
AY+10	N/A	3.6825	14.4453	12.8340	88.8455
AY+11	N/A	3.6825	10.7628	9.8469	91.4903
AY+12	N/A	3.6825	7.0803	6.6714	94.2243
AY+13	N/A	3.6825	3.3979	3.2955	96.9869
AY+14	N/A	3.3979	0.0000	0.0000	***
	Rein	nsurance A (Nonpropor	tional Property)		
	Cumulative	Estimated	Unpaid	Discounted Unpaid	
	Losses	Losses Paid	Losses at	Losses at	Discount
Tax Year	Paid	Each Year	Year End	Year End	Factors
Tux Tour	(%)	(%)	(%)	(%)	(%)
AY+0	27.1668	27.1668	72.8332	64.6044	88.7020
AY+1	68.7008	41.5340	31.2992	25.8566	82.6112
AY+2	70.0362	1.3354	29.9638	26.1113	87.1429
AY+3	87.5338	17.4976	12.4662	9.7178	77.9528
AY+ 4	90.2132	2.6794	9.7868	7.5683	77.3318

1.1619

3.0095

-1.0552

1.0387

1.0387

1.0387

1.0387

1.0387

1.4771

8.6249

5.6155

6.6707

5.6320

4.5932

3.5545

2.5158

1.4771

0.0000

6.8479

4.1770

5.5286

4.8065

4.0387

3.2226

2.3549

1.4325

0.0000

79.3965

74.3844

82.8791

85.3426

87.9283

90.6623

93.6071

96.9869

AY+5

AY+6

AY+7

AY+8

AY+9

AY + 10

AY+11

AY+12

AY+13

91.3751

94.3845

93.3293

N/A

N/A

N/A

N/A

N/A

Reinsurance B (Nonproportional Liability)

				Discounted	
	Cumulative	Estimated	Unpaid	Unpaid	
	Losses	Losses Paid	Losses at	Losses at	Discount
Tax Year	Paid	Each Year	Year End	Year End	Factors
	(%)	(%)	(%)	(%)	(%)
AY+0	6.6962	6.6962	93.3038	68.4920	73.4075
AY+1	22.3944	15.6982	77.6056	56.6279	72.9689
AY+2	32.6486	10.2542	67.3514	49.6284	73.6858
AY+3	50.2234	17.5748	49.7766	34.6391	69.5892
AY+4	53.5839	3.3605	46.4161	33.3600	71.8715
AY+5	55.6838	2.0999	44.3162	33.2998	75.1415
AY+6	63.6144	7.9306	36.3856	27.2240	74.8210
AY+ 7	66.4211	2.8066	33.5789	26.0480	77.5726
AY+ 8	N/A	2.8066	30.7723	24.7978	80.5850
AY+ 9	N/A	2.8066	27.9656	23.4687	83.9199
AY+10	N/A	2.8066	25.1590	22.0558	87.6656
AY+11	N/A	2.8066	22.3524	20.5537	91.9531
AY+12	N/A	2.8066	19.5457	18.9568	96.9869
AY+13	N/A	19.5457	0.0000	0.0000	***

Reinsurance C (Financial Lines)

			Discounted	
Cumulative	Estimated	Unpaid	Unpaid	
Losses	Losses Paid	Losses at	Losses at	Discount
Paid	Each Year	Year End	Year End	Factors
(%)	(%)	(%)	(%)	(%)
11.4622	11.4622	88.5378	76.8712	86.8230
44.5791	33.1169	55.4209	47.5760	85.8449
63.9134	19.3343	36.0866	30.6431	84.9154
65.6185	1.7051	34.3815	30.8186	89.6372
79.9778	14.3593	20.0222	17.9578	89.6897
88.9152	8.9374	11.0848	9.8759	89.0943
91.2490	2.3338	8.7510	8.0928	92.4785
94.7645	3.5155	5.2355	4.9788	95.0957
N/A	3.5155	1.7200	1.6682	96.9869
N/A	1.7200	0.0000	0.0000	***
	Losses Paid (%) 11.4622 44.5791 63.9134 65.6185 79.9778 88.9152 91.2490 94.7645 N/A	Losses Losses Paid Each Year (%) (%) (%) 11.4622	Losses Losses Paid Losses at Year End Paid Each Year Year End (%) (%) (%) 11.4622 11.4622 88.5378 44.5791 33.1169 55.4209 63.9134 19.3343 36.0866 65.6185 1.7051 34.3815 79.9778 14.3593 20.0222 88.9152 8.9374 11.0848 91.2490 2.3338 8.7510 94.7645 3.5155 5.2355 N/A 3.5155 1.7200	Cumulative Estimated Unpaid Unpaid Losses Losses Paid Losses at Losses at Paid Each Year Year End Year End (%) (%) (%) (%) 11.4622 11.4622 88.5378 76.8712 44.5791 33.1169 55.4209 47.5760 63.9134 19.3343 36.0866 30.6431 65.6185 1.7051 34.3815 30.8186 79.9778 14.3593 20.0222 17.9578 88.9152 8.9374 11.0848 9.8759 91.2490 2.3338 8.7510 8.0928 94.7645 3.5155 5.2355 4.9788 N/A 3.5155 1.7200 1.6682

Special Property (Fire, Allied Lines, Inland Marine, Earthquake, Glass, Burglary and Theft)

Tax Year	Cumulative Losses Paid (%)	Estimated Losses Paid Each Year (%)	Unpaid Losses at Year End (%)	Unpaid Losses at Year End (%)	Discount Factors (%)
AY+0	57.4895	57.4895	42.5105	40.4271	95.0992
AY+ 1	90.5193	33.0297	9.4807	8.9222	94.1086
AY+2	N/A	4.7404	4.7404	4.5975	96.9869
AY+ 3	N/A	4.7404	0.0000	0.0000	***

Losses Tax Year Paid (%) AY+023.6461 AY+144.8166

AY+2

AY+3

AY+4

AY+5

AY+6

AY+7

AY + 8

AY+9

AY+10

AY+11

AY+12

AY+13

AY+14


AY+15


DRAFTING INFORMATION

The principal author of this revenue procedure is Katherine A. Hossofsky of the Office of the Assistant Chief Counsel (Financial Institutions and Products). For further information regarding this revenue procedure, contact Ms. Hossofsky on (202) 622-3477 (not a toll-free number).

57.9652 72.0542 80.5542 84.8876

Cumulative





Workers' Compensation

Unpaid

Losses at

Year End

76.3539

55.1834

42.0348

27.9458

19.4458

15.1124

12.8827

11.7353

11.4596

11.1938

10.9279

10.6621

10.3963

10.1304

9.8646

0.0000

(%)

Estimated

Each Year

23.6461

21.1705

13.1486

14.0889

8.5000

4.3334

2.2297

1.1473

0.2757

0.2658

0.2658

0.2658

0.2658

0.2658

0.2658

9.8646

(%)

Losses Paid

Discounted

Discount

Factors

81.4474

80.2490

79.7466

75.5385

70.3380

66.6527

65.2770

66.1001

69.4810

73.1708

77.1719

81.5163

86.2394

91.3813

96.9869 ***

(%)

Unpaid

Losses at

Year End

62.1882

44.2841

33.5213

21.1099

13.6778

10.0728

8.4094

7.7571

7.9622

8.1906

8.4333

8.6913


8.9657

9.2573

9.5674

0.0000

(%)



N/A

N/A

N/A

N/A

N/A