

Publication 4163

Modernized e-File (MeF) Information for Authorized IRS *e-file* Providers for Business Returns

TAX YEAR 2011 PROCESSING YEAR 2012



INTERNAL REVENUE SERVICE MISSION STATEMENT

Provide America's taxpayers top quality service by helping them understand and meet their tax responsibilities and by applying the tax law with integrity and fairness to all.

Table of Contents

TY 2011 PUBLICATION 4163 NATURE OF SUBSTANTIVE CHANGES	7
PART 1	
INTRODUCTION AND GENERAL INFORMATION	8
What is Modernized e-File (MeF)	9
Using Publication 4163	9
GENERAL INFORMATION	
AUTHORIZED IRS E-FILE PROVIDERS.	
DEFINITIONS OF ROLES AND RESPONSIBILITIES FOR EACH PROVIDER OPTION	
Electronic Return Originator (ERO)	
ERO Responsibilities	
Transmitter	
Transmitter Responsibilities	
Software Developer	
Software Developer Responsibilities	
Online Provider	
Online Provider Responsibilities	
Intermediate Service Provider (ISP)	
ISP Responsibilities	
Large Taxpayer	
Communicating with IRS	
Modernized e-File (MeF) Status Page	
Helpful Publications and Information	
OVERVIEW AND BENEFITS OF MODERNIZED E-FILE (MEF)	
FORMS FOR TAX YEAR 2011 / PROCESSING YEAR 2012	
Extension Applications	
Corporation Returns	
Tax Exempt/Government Entity Returns	
Partnership Returns	
Excise Tax and e-filing Compliance Returns (ETEC)	
New MeF Forms and Schedules for Tax Year 2011	
New Processes-Procedures for Tax Year 2011 /Processing Year 2012	
Preparer Tax Identification Number (PTIN)	
TAX RELIEF IN DISASTER SITUATIONS	
THE REQUIREMENT TO E-FILE.	
Large Business and International (LB&I) Corporations (1120/1120-F/1120S)	
Foreign Corporations (1120-F)	
Partnerships (1065/1065-B)	
Tax Exempt/Government Entities (TEGE) (990, 990-PF, 990-N)	
Excise Tax Returns (Form 2290)	
	2
PART II	
MEF RULES AND REQUIREMENTS	21
PARTICIPATING IN THE IRS <i>E-FILE</i> PROGRAM	22
MAINTAINING YOUR IRS E-FILE APPLICATION	
Important information on maintaining your IRS e-file Application:	
ADHERENCE TO MEF RULES	
PROTECTING TAXPAYER INFORMATION (GRAMM-LEACH-BLILEY ACT OF 1999 & FEDERAL TR.	ADE COMMISSION
RULES)	
SAFEGUARDING MEF DATA FROM FRAUD AND ABUSE	
Safeguarding Taxpayer Information	
Safeguarding Against Fraud and Abuse	
DISCLOSURE OF TAX RETURN INFORMATION	26

SUBMITTING A TIMELY-FILED ELECTRONIC TAX RETURN	26
Preparer Penalties	26
PAPERWORK REDUCTION ACT NOTICE	
PROVIDER RESPONSIBILITIES IN OBTAINING, HANDLING, AND PROCESSING RETURN INFORMATION	
Making Substantive Changes to the Return	28
Providing a Copy of the Return to the Taxpayer	
PART III	
MEF INFORMATION APPLICABLE TO ALL FORM TYPES	29
Preparing Your Return	30
VALIDATING YOUR RETURN	30
RETURN/EXTENSION DUE DATE TABLES	
SHORT PERIOD RETURNS FOR CORPORATE AND PARTNERSHIP RETURNS	31
Current Year Software is Available	31
Current Year Software is Not Available	
Valid reasons for Forms 1120 or 1120-F short period returns:	32
Valid reasons for Form 1120S short period returns:	
Form 1065 and 1065-B Technical Termination Returns:	
SUPERSEDING AND AMENDED RETURNS	33
Superseding Returns	33
Amended Returns	
SIGNING AN ELECTRONIC RETURN	35
Practitioner Personal Identification Number (PIN) Signature Method- Form 8879	36
Scanned Form 8453 Signature Method	
APPLICATIONS FOR EXTENSION OF TIME TO FILE - FORMS 7004 AND 8868	39
OTHER FORMS AND ELECTIONS REQUIRING SIGNATURES	39
Signature Requirements for Elections	
ATTACHING PORTABLE DOCUMENT FORMAT (PDF) FILES	
SPECIAL INSTRUCTIONS FOR SUPPORTING DATA REQUIRED BY FORM 8865	
Name Controls	
Addresses	42
Domestic Address Changes	
Foreign Addresses	
Foreign Country Codes for Forms 8858 and 926	43
NORTH AMERICAN INDUSTRY CLASSIFICATION SYSTEM (NAICS) CODES	
Refunds	44
Payments	45
Balance Due Returns	45
Electronic Funds Withdrawal (EFW)	
Revoking or Cancelling EFW Payments	
Payments by Check	
Electronic Federal Tax Payment System (EFTPS)	47
SPECIAL INSTRUCTIONS WHEN COPIES OF ORIGINAL FORMS ARE REQUIRED	
SUBMITTING THE ELECTRONIC RETURN TO THE IRS	
RECORD KEEPING AND DOCUMENTATION REQUIREMENTS	
ACKNOWLEDGEMENTS OF TRANSMITTED RETURN DATA	50
Acknowledgement Alerts for Form 1120-F	
Transmission Perfection Period	
How to Determine IRS Received Date:	52
REJECTED E-FILED RETURNS	
Resubmission of Rejected Applications for Filing Extensions	
INTEGRATING DATA/ELECTIONS INTO YOUR RETURN	
Special Instructions for Consolidated Returns	
PREPARING SUPPORTING DATA REQUIRED BY IRS FORMS OR FORM INSTRUCTIONS	
Example 1 – Supporting data required by IRS forms	
Example 2 – Supporting data required by IRS form instructions	

	Example 3 – Supporting data required as another IRS form	
	Example 1 – Creating Elections and/or Disclosure Statements That Do Not Contain Columnar Data	
	Example 2 - Creating Elections and/or Disclosure Statements That Apply to Multiple Subsidiaries	65
	Example 3 – Creating Elections and/or Disclosure Statements That Contain Columnar Data	65
	PREPARING ELECTIONS AND/OR DISCLOSURE STATEMENTS THAT REQUIRE SUPPORTING DATA	66
	ELECTRONIC POSTMARK	66
	MEF ROUTINE MAINTENANCE	
	ENSURING TAXPAYER DATA INTEGRITY	68
	MEF FED/STATE PROGRAM	68
	PART IV	
N	TEF INFORMATION FOR SPECIFIC FORMS	Supporting data required for tables on IRS forms
	FORM 7004 - APPLICATION FOR AUTOMATIC EXTENSION OF TIME TO FILE CERTAIN BUSINESS INCOME TAX,	
	TY 2011 Form 7004 cannot be e-filed for:	71
	,	
	11 2011 1 0 mis 1000/1000 B	• • • • • •
	1.1. 4V.1.1. EV.1116 77V	/ 🔿

TY 2010 Forms 990	78
EXCISE TAX E-FILE AND COMPLIANCE (ETEC) - FORMS 720, 2290 AND 8849	78
TY 2011 Forms 720, 2290 and 8849 that cannot be e-filed for	
ETEC Extension Requests:	
FORMS 720, 2290 AND \$849 RETURN DUE DATES	
TY 2011 Forms 720 and 2290	79
TY 2010 Forms 720 and 2290	79
TY 2009 Forms 720 and 2290	79
720, 2290 AND 8849 MEF ACCEPTED FORMS AND SCHEDULES	79
TY 2011 Forms 720, 2290 and 8849	79
TY 2010 Forms 720, 2290 and 8849	
TY 2009 Forms 720, 2290 and 8849	
DADE V	
PART V	N 4 TE / (E) A N/
IRS E-FILE FOR LARGE TAXPAYERS FILING THEIR OWN CORPORATE INCO	
RETURN TAX YEAR 2011/PROCESSING YEAR 2012	80
PURPOSE OF PART V	81
Certain Large Taxpayers and Tax-Exempt Organizations Required to e-file	
WHY CERTAIN LARGE TAXPAYERS ARE REQUIRED TO E-FILE	
How to Meet the Requirement to <i>e-file</i>	
Online Provider	
Direct Transmission	
Third-Party Transmitter	
HOW TO REGISTER AND APPLY TO E-FILE AS A LARGE TAXPAYER	
Register with e-Services	
Information Needed to Register:	
Apply to e-file	
Responsible Official:	
Delegated User	
WHAT IS DIFFERENT IN PREPARING RETURNS TO E-FILE	89
Traditional Paper Filing Process	89
MeF Filing Process	90
Consolidated Returns	90
Aggregation of Data from Different Sources	90
Attaching Data Not Defined in XML Schemas	90
Attaching Data in PDF Format	91
Treasury Decision (T.D). 9300 - Eliminating Signature Requirements for Certain Forms	
Return Address and Name Control	92
Signing the Electronic Return	
HOW TO TRANSMIT ELECTRONIC RETURNS TO THE IRS	94
Transmission Channels	
Internet Filing Application (IFA)	
Application-to-Application (A2A)	
Methods of Transmission	
Retrieving an Acknowledgement	
Elements of the Acknowledgement:	
TIMELY FILED ELECTRONIC RETURNS	
ADDITIONAL RESOURCES	
TELEPHONE ASSISTANCE CONTACTS FOR BUSINESS CUSTOMERS	
E-SERVICES - ONLINE TOOLS FOR TAX PROFESSIONALS	100
EXHIBITS	101
EXHIBIT 1 STANDARD U.S. POSTAL SERVICE STATE ABBREVIATIONS AND ZIP CODES	102
EXHIBIT 2 FOREIGN COUNTRY CODES	
EXHIBIT 3 SCHEMAS AND BUSINESS RULES	
EXHIBIT 4 RECOMMENDED NAMES AND DESCRIPTIONS FOR PDFS	

TY 2011 Publication 4163 Nature of Substantive Changes

- 2008 Tax Year Products were removed.
- 2011 Tax Year Products were added.
- Page 11 updated Transmitter's Requirements, *added 1st bulleted item*.
- Page 13, 22, 27, 81, Definition of Large TP was amended to note "...or a partnership with more than 100 partners without regard to the asset threshold..."
- Page 15 and 100, removed Large Corporate e-mailbox and TEGE-EO-eFile mailbox.
- Page 18, updated New MeF Forms and Schedules for Tax Year 2011.
- Page 19, removed Application-to Application (A2A) Strong Authentication (transmitters only).
- Page 20, added information under Tax Exempt/Government Entities (TEGE) (990, 990-PF, 990-N).
- Page 32, added Technical Terminations Section for Partnerships.
- Page 33, added Wavier Information for Partnerships.
- Page 34, added Required Information when filing Form 8082.
- Page 36, under the PIN Signature Method, revised the ERO's responsibility when a paid preparer is used.
- Page 44, updated link to Principal Business Activity Codes, (North American Industry Classification (NAICS Codes); page 102, removed NAICS Codes, formally Exhibit 3.
- Page 46 added note on the acceptance of checks or money orders.
- Page 51 and 98, added "The yearly cutover period does not extend the 10 day
 Transmission Perfection Period." Also added, "The perfection period is never extended
 regardless of weekends, holidays or the end of the year cutoff."
- Pg 73 Form 1120 was redesigned for TY 2011 and does not include line 32f or a need for "special Instructions".
- Pg 74 added, "Common Trust Fund Returns can now be e-filed for 2009, 2010 and 2011".
- Page 87 Changed the age of a Responsible Official from 21 to 18: An individual who is a U.S. citizen or legal resident alien (lawful permanent resident) and has attained the age of 18 as of the date of the application.
- Page 87 removed the Note to the 1120-F filers and the instructions for Foreign Corporations Who Intend to *e-file* Their Own Return.

Note: When reading this Publication "We" refers to the IRS, while "You" refers to the reader.

Part 1 Introduction and General Information

What is Modernized e-File (MeF)

Modernized e-File is an important component of IRS re-engineering efforts to improve service, enhance enforcement, and modernize technology and work processes. It is an internet-based system that uses standardized Extensible Mark-Up Language (XML) constructs, which provide corporations the capability to electronically file Forms 1120, 1120S, and 1120-F. MeF also processes Forms 1065, 1065-B, 990, 990-EZ, 990-N, 990-PF, 1120-POL, 720, 2290, 8849, 7004, and 8868.

Using Publication 4163

This document addresses Tax Years 2009, 2010 and 2011 returns filed during 2012. Publication 4163 is designed to provide Authorized IRS *e-file* Providers and Large Taxpayers with specific requirements and procedures for electronic filing through the Modernized e-File (MeF) system. IRS *e-file* instructions for Large Taxpayers filing their own corporate income tax returns are included in Part V of this publication. The procedures in this publication apply to all MeF business *e-file* programs. All publications referenced in this document are available at IRS.gov. Be sure to check the website frequently for updated information on e-filing through Modernized e-File (MeF) Program Information.

General Information

When a new tax form is added to the MeF platform, that form may only be filed electronically during the current processing year (e.g., PY 2012) and future processing years. Furthermore, for any given processing year, MeF will accept returns for the most recent tax year and two prior tax years. For example, during processing year 2012, Form(s) 1120/1120S/1120-F can only be effled for TY 2011, TY 2010 and TY 2009.

Authorized IRS e-file Providers

Authorized IRS *e-file* **Providers** are firms and organizations that develop software, originate and/or transmit electronic returns to the IRS, and provide services to a multitude of taxpayer clients. The roles and responsibilities of Providers vary according to the *e-file* activities that firms conduct. A firm identifies its *e-file* activity by selecting the appropriate Provider Option in the IRS *e-file* Application. Each Provider Option entails a different role and may have different responsibilities that relate specifically to the *e-file* activity of the firm. Some Providers may have more than one *e-file* business activity. For example, an ERO may also be a Transmitter. Providers must adhere to all IRS *e-file* rules and requirements applicable to their multiple *e-file* roles.

Provider Options include:

- Electronic Return Originator (ERO)
- Transmitter
- Software Developer
- Online Provider
- Intermediate Service Provider (ISP)
- Large Taxpayer (Provider Option on the IRS *e-file* Application but *it is not* an Authorized IRS *e-file* Provider)

Definitions of Roles and Responsibilities For Each Provider Option

Electronic Return Originator (ERO)

The **ERO** is the Authorized IRS *e-file* Provider that originates the electronic submission of a return to the IRS. The ERO is usually the first point of contact for most taxpayers filing a return using IRS *e-file*. Please refer to <u>Publication 3112</u> and <u>Revenue Procedure 2007- 40</u>, Internal Revenue Bulletin (IRB): 2007-26 for additional information.

ERO Responsibilities

Origination of an Electronic Return: Although an ERO may also engage in return preparation, that activity is separate and distinct from the origination of the electronic submission of the return to the IRS. An ERO originates the electronic submission of a return **after** the taxpayer authorizes the filing of the return via IRS *e-file*. The return must have been either prepared by the ERO **or** collected from a taxpayer. An ERO originates the electronic submission by any one of the following:

- Electronically sending the return to a Transmitter that will transmit the return to the IRS (most taxpayers use this method); or
- o Directly transmitting the return to the IRS (rarely used); or
- Providing a return to an ISP for processing, prior to transmission to the IRS, (rarely used).

In originating the electronic submission of a return, the ERO has a variety of responsibilities, including, but not limited to:

- Timely originating the electronic submission of returns;
- Submitting required supporting paper documents to the IRS
- Providing copies to taxpayers;
- Retaining records and making records available to the IRS;
- Accepting returns **only** from taxpayers and Authorized IRS *e-file* Providers; and
- Working with the taxpayer and/or the transmitter to correct rejected returns.

If the taxpayer chooses not to have the electronic portion of a return corrected and retransmitted to the IRS, or if the electronic portion of a return cannot be accepted for processing by the IRS, the taxpayer must file a paper return. See Part III under the heading "Transmission Perfection Period" for detailed instructions about filing a paper return.



Taxpayers required to *e-file* their return under <u>Treasury Decision (T.D.) 9363</u> or Section 1224 of the Taxpayer Relief Act of 1997 must contact the e-help Desk for authorization to file their paper return.

Transmitter

A **Transmitter** sends the electronic return data directly to the IRS. An ERO may apply to be a transmitter and transmit return data itself, or it may contract with an accepted Third-Party Transmitter to transmit the data.

Transmitter Responsibilities

A Provider participating in MeF as a **Transmitter** has a variety of responsibilities that include, but are not limited to the requirements below:

- Conducting a one-time communication test: no further testing is required as additional forms are added to MeF. This applies to MeF Transmitters using Software Developers' software to prepare and transmit returns;
- Transmitting all electronic portions of returns to the IRS within three calendar days of receipt;
- Retrieving the acknowledgement file within two work days of transmission;
- Matching the acknowledgement file to the original transmission file and sending, or making available, the acknowledgement file to the ERO, Intermediate Service Provider or Large Taxpayer for all rejected and accepted returns, within two work days of retrieval;
- Retaining an acknowledgement file received from the IRS until the end of the calendar year in which the electronic return was filed, or, for fiscal year filers, for nine (9) months after the transmission date, whichever is later;
- Immediately contacting the IRS e-help Desk toll-free number 1-866-255-0654 for further instructions if an acknowledgement has not been received within 24 hours of transmission:
- Working with the ERO or Large Taxpayer to promptly correct any transmission error that caused an electronic transmission to be rejected;
- Contacting the IRS e-help Desk toll-free number 1-866-255-0654 for assistance if the electronic portion of the return has been rejected after three transmission attempts;
- Ensuring the security of all transmitted data; and

• Ensuring against the unauthorized use of its Electronic Filing Identification Number (EFIN) or Electronic Transmitter Identification Number (ETIN). A Transmitter must not transfer its EFIN or ETIN by sale, merger, loan, gift, or any other transaction to another entity.

The Transmitter must notify the ERO, ISP or taxpayer of the following:

Accepted Returns

• Date the return was accepted

Rejected Returns

- The date the return was rejected;
- The Business Rule explaining why the return rejected. Business Rules can be found on the IRS website on the Modernized e-File (MeF) Schemas and Business Rules page;
- The steps the ERO or taxpayer need to take to correct any errors that caused the reject.

Software Developer

A **Software Developer** creates software that formats electronic return information according to IRS *e-file* specifications and/or transmits electronic return information directly to the IRS. IRS *e-file* specifications are found in <u>Publication 4164</u>, "<u>Modernized e-File (MeF) Guide for Software Developers And Transmitters</u>". Additional resources, such as the Automated Enrollment User Guide, MeF Submission Composition Guide and MeF State and Trading Partner Reference Guide can be found on <u>IRS.gov</u> on the <u>Modernized e-File (MeF) User Guides and Publications</u> page.

Software Developers must pass the Assurance Testing System (ATS). If an Authorized IRS *e-file* Provider is a Software Developer whose only role in IRS *e-file* is software development, the Principals and Responsible Officials need not pass a suitability check during the application process. However, if a Software Developer performs the function of any Provider Options in addition to software development, then suitability checks will apply.

Software Developers are not required to retest when new schemas, either major or minor, are posted. However, retesting using the ATS system is strongly recommended when updating software with schema changes.

Software Developer Responsibilities

The Software Developer has a variety of responsibilities that include, but are not limited to:

- Adhering to specifications provided in official IRS publications;
- Ensuring its software creates accurate electronic returns;
- Promptly correcting all software errors that cause tax returns to reject; and
- Distributing the corrections to all affected parties.

Online Provider

An **Online Provider** transmits business income tax return information prepared by a taxpayer using commercially purchased software or software provided by an internet site.

Online Provider Responsibilities

The Online Provider has a variety of responsibilities that include, but are not limited to:

- Ensuring the use of an EFIN or ETIN obtained for Online Filing;
- Ensuring the EFIN of the Intermediate Service Provider (ISP) is included in the electronic return data when applicable;
- Transmitting Online returns electronically to the IRS;
- Notifying the taxpayer of the status of a return by:
 - sending an electronic transmission to the taxpayer or the Intermediate Service Provider, when applicable, within two work days of retrieving the acknowledgment file from the IRS, or
 - o mailing a written notification to the taxpayer within one work day of retrieving the acknowledgment file;
- Providing the Internet Protocol (IP) information, which consists of the IP Address, IP Date, IP Time and IP Time Zone;
- Entering into agreements with companies to allow access to Online Filing only if the company correctly captures the IP Address of the computer submitting the return and the date, time, and time zone of the computer receiving it; and
- Including the Originator Type "Online Filer" in the Return Header.

Intermediate Service Provider (ISP)

An **Intermediate Service Provider (ISP)** assists with processing return information between an ERO, or the taxpayer in the case of Online Filer, and a Transmitter.

ISP Responsibilities

The ISP has a variety of responsibilities that include, but are not limited to:

- Including its Electronic Filing Identification Number (EFIN) and the ERO's EFIN with all return information forwarded to a Transmitter;
- Serving as a contact point between its client ERO and the IRS, if requested;
- Providing the IRS with a list of each client ERO, if requested; and
- Adhering to all applicable rules that apply to Transmitters.

Large Taxpayer

A Large Taxpayer is also a Provider Option on the IRS *e-file* Application but *it is not* an Authorized IRS *e-file* Provider. The creation of an IRS *e-file* Application for Large Taxpayers is different from the Authorized IRS *e-file* Providers Application. Therefore, large corporations should carefully read Part V of this publication for specific information.



For purposes of electronic filing, the IRS defines a Large Taxpayer as a business or other entity with assets of \$10 million or more, or a partnership with more than 100 partners without regard to the asset threshold, which originates the electronic submission of its own return(s).

Communicating with IRS

The following IRS *e-file* information resources are available to Providers:

The **IRS e-help Desk** provides assistance in support of MeF software and communication testing for corporate, partnership, excise and tax exempt returns throughout the filing season. The e-help Desk also provides assistance with e-Services Registration and the IRS *e-file* Application processes. Contact the e-help Desk at 1-866-255-0654 or outside U.S. & U.S. Territories 1-512-416-7750. You may also contact the e-help Desk with comments or suggestions regarding Publication 4163 or if you have technical questions regarding the e-filing of Forms 720, 1065, 1065-B, 1120, 1120-F, 1120S, 2290, 7004 and/or the 8849.

Modernized e-File (MeF) Status Page

The MeF Status page provides information on:

- Current system status;
- System Maintenance;
- Unplanned system interruptions and processing delays; and
- Volume of Accepted Returns by Form Type

MeF uses QuickAlerts, an IRS e-mail service, to quickly disseminate information regarding MeF issues to subscribers. This service keeps tax professionals up to date on MeF issues throughout the year, with particular emphasis on issues during the filing season.

After subscribing, Authorized IRS e-file Providers receive "round the clock" communications about issues such as processing delays, program updates, and early notification of seminars and conferences. New subscribers may sign up through the "subscription page" link located on the QuickAlerts "More" *e-file* Benefits for Tax Professionals page.

The subject line of a QuickAlert will usually identify targeted Providers such as Software Developers and Transmitters, and/or Electronic Return Originators as well as the targeted taxpayer type, either Individual or Business *e-file*.

For additional information and assistance on MeF and forms and publications, see below:

TOPIC	SERVICE	PHONE NUMBER
Electronic Funds	ctronic Funds Check the status of payments or cancelled warehoused	
Withdrawal (Direct	(deferred) payments	
Debit) Deposits		
Publications and	Publications and Obtain IRS publications and tax forms by phone or go to	
Tax Forms	Tax Forms Forms and Publications	
Draft Tax Forms	Obtain draft versions of IRS tax forms and instructions	1-800-829-4933
And Instructions	<u>Draft Tax Forms</u>	
Tax Help	Request IRS Tax Assistance for corporate, partnership or	1-800-829-4933
	tax exempt returns	

Helpful Publications and Information

The publications or information below can be accessed by **any** of the following methods:

- 1. Access the following link on IRS.gov for <u>Telephone Assistance Contacts for Business</u> Customers.
- 2. Access <u>Forms and Publications</u>; under the heading "Download Forms and Publications", select "Publication Number". You may also request these publications in XML or SGML format by clicking on the "List files in XML/SGML" link.
- 3. Access the following link: IRS *e-file* Technical Publications
- 4. Search on **IRS.gov** "Keyword/Search Terms" box
- 5. Access the links in the following table:

PROCESS	PROVIDER OPTION	PUBLICATION DESCRIPTION AND/OR LINK			
e-Services	All	Welcome to Registration Services			
Registration					
		Screen shots of the Registration process:			
		Allows individuals to conduct business electronically with IRS through a			
G i IDG	EDO	one-time, universal registration process.			
Creating an IRS	EROs	Publication 3112 IRS <i>e-file</i> Application and Participation:			
e-file Application	Transmitters				
	Software	Provides information on how to create an IRS <i>e-file</i> Application.			
	Developers	Successful completion of the IRS <i>e-file</i> Application provides the			
	Online	Electronic Filing Identification Number (EFIN) and Electronic Transmitter			
	Providers	Identification Number (ETIN), if necessary, to originate and transmit			
	ISPs	returns to IRS.			
	Large	Part V of Publication 4163: IRS <i>e-file</i> for Large Taxpayers Filing Their			
	Taxpayers	Own Corporate Income Tax Return.			
		Drawides information on have to anote on IDS a file Application analific to			
		Provides information on how to create an IRS <i>e-file</i> Application specific to			
		Large Taxpayers. Successful completion of the IRS <i>e-file</i> Application			
		provides an Electronic Filing Identification Number (EFIN) and Electronic			
		Transmitter Identification Number (ETIN) necessary to originate and transmit returns to IRS.			
G . G 1	G C				
Current Schema	Software	Known e-file Issues & Solutions			
Known e-file	Developers and				
Issues & Solutions	Transmitters	Contains temporary workaround solutions for known issues within active			
		schema versions. The issues and solutions can be found on the same page			
		the schema is posted, by tax year.			

PROCESS	PROVIDER OPTION	PUBLICATION DESCRIPTION AND/OR LINK			
Assurance Test System (ATS) Testing	All	Publication 4162 Modernized e-File Test Package for Forms 1120/1120-F/1120S, includes 7004 tests.			
		Publication 4505 Modernized e-File Test Package for Forms 1065/1065-B.			
		Publication 4205 Modernized e-File Test Package for Exempt Organization Filings.			
		Publication 4594 Modernized e-File Test Package for Forms 2290/ 8849 and 720.			
		Instructions and test case scenarios for software developers, transmitters and Large Taxpayers for use in the Assurance Testing System (ATS). See all publications relevant to the forms you will be transmitting to IRS.			
		All the test publications can be found at Modernized e-File (MeF) User Guides & Publications on IRS.gov.			
Technical Information	Software Developers and Transmitters	Publication 4164 Modernized e-File Guide for Software Developers and Transmitters.			
		Contains communications procedures, transmission formats, business rules and validation procedures for returns e-filed through MeF.			
Attachments to	EROs and	Accepted Forms and Schedules for MeF Returns			
Exempt Organization returns Forms 990/990-EZ/ 990-PF/1120-POL	Software Developers	A list of all attachments, forms and schedules that can be filed with exempt organization returns, 990/990-EZ/ 990-PF/1120-POL.			
Attachments to tax		Accepted Forms and Schedules for MeF Returns			
returns Form 1120/1120S/ 1120-F	Software Developers	A list of all attachments, forms and schedules that can be filed with corporate tax returns, 1120/1120S/1120-F.			
Attachments to tax		Accepted Forms and Schedules for MeF Returns			
returns Form 1065/ 1065-B	Software Developers	A list of all attachments, forms and schedules that can be filed with U.S. Return of Partnership Income, 1065/1065B.			

Overview and Benefits of Modernized e-File (MeF)

The Modernized e-File (MeF) system was developed to provide a standardized format using the widely accepted Extensible Markup Language (XML) format and standardized transmission methods for e-filed returns. IRS works regularly with stakeholders, including accounting firms, practitioners, software developers and the states, to identify and resolve issues relative to MeF return and downstream processing. MeF also provides:

- **More explicit error conditions** Plain English explanations in the Acknowledgement File pinpoint the location of the error(s) in the return and provide complete information.
- **Faster acknowledgements** Transmissions are processed upon receipt and acknowledgments are returned in near real-time.
- Integrated refund and payment options Refunds can be electronically deposited in bank accounts or balance due payments can be electronically withdrawn from bank accounts. Payments are subject to limitations of the Federal Tax Deposit Rules found in Publication 3151 and 3151A.
- The capability to attach supporting forms and schedules Forms 1120, 1120-F, 1120S, 7004, 990, 990-EZ, 990-N, 990-PF, 1120-POL, 8868, 1065, 1065-B, 720, 2290, 8849 and their supporting forms and schedules can be e-filed in MeF. See the applicable link "Tax Year 2011 Accepted Forms and Schedules for MeF Returns" at IRS.gov or in the table above.
- **24/7 transmissions** MeF allows transmitters to send transmissions to the IRS year round, except for a short cutover period at the end of the calendar year.
- A completely paperless process—Taxpayers using a third-party practitioner can use the Practitioner PIN option; see "Signing An Electronic Return" in this document. Forms 8453-C, 8453-S, 8453-I, 8453-PE, 8453-B, 8453-EX and 8453-EO can be printed, signed by the Corporate Officer or Principal and when applicable, the ERO and/or Paid Preparer, and then scanned and attached to the return as a Portable Document Format (PDF) file. All other attachments for which XML schemas have not been developed can be attached as PDF files.
- **Support for filing prior-year returns** MeF can process the current and two previous years of returns. For Processing Year 2012, taxpayers can *e-file* returns for TY2011, TY2010 and TY2009.

Forms for Tax Year 2011 / Processing Year 2012

Beginning January 5, 2012, MeF can process all the following parent forms in XML. A complete listing of forms, including new forms, that MeF accepts can be found on the IRS website at <u>Tax Year 2011 Accepted Forms and Schedules for MeF Returns.</u>

Extension Applications

• Form 7004, Application for Automatic Extension of Time to File Certain Business Income Tax, Information, and Other Returns

• Form 8868, Application for Extension of Time To File an Exempt Organization Return

Corporation Returns

- Form 1120, U.S. Corporation Income Tax Return
- Form 1120-F, U.S. Income Tax Return of a Foreign Corporation
- Form 1120S, U.S. Income Tax Return for an S Corporation

Tax Exempt/Government Entity Returns

- Form 990, Return of Organization Exempt From Income Tax
- Form 990-EZ, Short Form Return of Organization Exempt From Income Tax
- Form 990-N, Electronic Notice [e-Postcard] for Tax-Exempt Organizations Not Required To File Form 990 or 990-EZ
- **Form 990-PF,** Return of Private Foundation or Section 4947(a)(1) Nonexempt Charitable Trust Treated as a Private Foundation
- Form 1120-POL, U.S. Income Tax Return for Certain Political Organizations
- **Form 8868,** Part I, automatic 3-month extension and Form 8868 Part II, additional 3-month extension of time to file.

Partnership Returns

- Form 1065, U.S. Return of Partnership Income
- Form 1065-B, U.S. Return of Income for Electing Large Partnerships

Excise Tax and e-filing Compliance Returns (ETEC)

- Form 2290, Heavy Highway Vehicle Use Tax Return
- Form 720, Quarterly Federal Excise Tax Return
- Form 8849, Claim for Refund of Excise Taxes (All Schedules available)

New MeF Forms and Schedules for Tax Year 2011

- **1125-A,** *Cost of Goods Sold*, will be accepted electronically. It can be attached to Forms 1120, 1120-C, 1120-F, 1120-S, 1065 and 1065-B.
- **1125-E,** *Compensation of Officers*, will be accepted electronically. It can be attached to Forms 1120, 1120-C, 1120-F and 1120-RIC.
- Form 5884-B, *New Hire Retention Credit*; previously available in PDF format, now available in XML.
- **F8938,** *Statement of Specified Foreign Financial Assets* will be accepted in PDF format. It can be attached to Forms 1120, 1120F, 1120S, 1065 and 1065B.

New Processes-Procedures for Tax Year 2011 / Processing Year 2012

Preparer Tax Identification Number (PTIN)

In accordance with IRS regulations (REG-134235-08), beginning January 1st, 2011, all paid tax return preparers must use a Preparer Tax Identification Number (PTIN) issued by the Internal Revenue Service (IRS) to identify themselves in the paid preparer section of the tax return. They no longer have the option to use an SSN in lieu of the PTIN. To facilitate compliance with the new requirement, the IRS has revised the "Preparer's SSN or PTIN" line of various tax forms.

An Alert with the following message will generate when an SSN is entered in the Preparer Tax Identification Number (PTIN) field - "If you are a paid tax return preparer, you must use a Preparer Tax Identification Number (PTIN) issued by the Internal Revenue Service (IRS) to identify yourself in the paid preparer section of the tax return. In future years, tax returns may be rejected if an SSN, or any number that is not a valid PTIN, is included in this field."

Additional information on the PTIN process is located on IRS.gov.

Tax Relief in Disaster Situations

Special Tax provisions may help businesses recover financially from the impact of disasters. For additional information, please access <u>Disaster Assistance</u>.

The Requirement to *e-file*

While millions of taxpayers e-file voluntarily, certain corporations, partnerships, and tax exempt organizations are required to e-file. In the past several years, regulations were issued by the Department of the Treasury requiring certain entities to e-file. Complete regulations and the history of the requirement to e-file can be found on the IRS website at the following links:

Large Business and International (LB&I) Corporations (1120/1120-F/1120S)

Foreign Corporations (1120-F)

<u>Treasury Decision (T.D.) 9363</u> provides authorization to extend the requirement to *e-file* for certain corporations, including Form 1120-F. For tax years ending on or after December 31, 2008, foreign corporations who file Form 1120-F and meet the T.D. 9363 criteria are required to *e-file* their return(s). Be sure to check the IRS website for the latest information on the requirement to *e-file* this form.

Partnerships (1065/1065-B)

Treasury Regulations Section 301.6011-3(a) provides that if a partnership with more than 100 partners is required to file a partnership return, the information required by the applicable forms and schedules must be filed electronically, unless a waiver from the electronic filing requirement has been granted. Returns filed electronically must be prepared in accordance with applicable

revenue procedures or publications. Announcement 2002-3 excludes Fiscal Year filers for Tax Year 2001 only.

Tax Exempt/Government Entities (TEGE) (990, 990-PF, 990-N)

Required e-filing of Forms 990 and 990-PF for certain large tax-exempt organizations - For tax years ending on or after December 31, 2006, exempt organizations with \$10 million or more in total assets may be required to e-file if the organization files at least 250 returns in a calendar year, including income, excise, employment tax and information returns. (See the example below.) Private foundations and non-exempt charitable trusts are required to file Forms 990-PF electronically regardless of their asset size, if they file at least 250 returns annually. The electronic filing requirement does not apply to Form 8868. Part 1 of Form 8868 for the automatic three month extension can be filed electronically or by paper.

Annual Electronic Filing Requirement for Small Exempt Organizations — Form 990-N (e-Postcard): Most small tax-exempt organizations whose annual gross receipts are normally \$50,000 or less (\$25,000 for tax years ending after December 31, 2007 and before December 31, 2010) are required to electronically submit Form 990-N, also known as the e-Postcard, unless they choose to file a complete Form 990 or Form 990-EZ instead.

There is no requirement to *e-file* Forms 990-EZ or 1120POL.

Excise Tax Returns (Form 2290)

The American Jobs Creation Act statutorily requires that any taxpayer who files a Form 2290 with respect to 25 or more vehicles for any taxable period shall file such returns electronically.

Note: Corporations, partnerships or tax exempt organizations **not meeting the criteria** set out for their particular form in Treasury Decision (T.D.) 9363 and the Taxpayer Relief Act of 1997, Section 1224 (December 31, 2000), and American Jobs Creation Act (October 2004) are excluded from the requirement to *e-file*. However, these entities are encouraged to *e-file* voluntarily.

Return to Table of Contents

Part II MeF Rules and Requirements

Participating in the IRS *e-file* Program

<u>Part V</u> of this publication provides details for Large Taxpayers who electronically file their own income tax return. For purposes of electronic filing, the IRS defines a Large Taxpayer as a business or other entity with assets of \$10 million or more, or a partnership with more than 100 partners without regard to the asset threshold, which originates the electronic submission of its own return(s).

To begin e-filing tax returns or developing tax preparation software for the submission of returns to the IRS, you must apply and be accepted as an Authorized IRS *e-file* Provider.

To **apply for IRS** *e-file*, you must **first register** with e-Services. This is a one-time, universal registration process that authenticates individuals and allows them to conduct business electronically with the IRS. Complete instructions for registering for e-Services can be found by accessing e-services – Online Tools for Tax Professionals on the IRS website.

Once you have successfully registered and confirmed your registration, you will need to **complete an online IRS** *e-file* **Application** for your business location. Part I of this document, and <u>Publication 3112</u>, "IRS *e-file* Application and Participation", explain the different types of Provider Options as well as the roles and responsibilities of being an Authorized IRS *e-file* Provider. They also include information on passing suitability and other requirements.

Note: Software developers with no other Provider options (ERO, Transmitter, etc.) are not required to undergo suitability.



It is recommended that you complete the e-Services registration and IRS *e-file* Application process **at least 45 days before** you plan to *e-file* any returns.

In order to transmit returns directly to IRS, all Providers must designate one or more representatives on the IRS *e-file* Application as their MeF Internet Transmitter (IFA) and/or MeF System Enroller (A2A).

Revenue Procedure 2007- 40, IRB 2007-26, which was published on June 25, 2007, supersedes Revenue Procedure 2005-60 (2005-35 IRB 449). Revenue Procedure 2007-40 informs Authorized IRS *e-file* Providers of their obligations to the IRS, taxpayers, and other participants in the IRS *e-file* program.

Return to Table of Contents

Maintaining Your IRS e-file Application

Important information on maintaining your IRS *e-file* Application:

- 1. **Form Types -** IRS *e-file* Applications must be current and must list all the form types (1120, 1065, 990, etc.) that you plan to originate and transmit to the IRS throughout the year. To avoid having returns reject because of an incorrect return type, IRS *e-file* Applications must be kept up to date. Please be aware of all the forms that each family includes, e.g., the 1120 family includes 1120, 1120S, 1120-F and 7004; the 1065 family includes 1065, 1065-B and 7004. In your *e-file* Application, check the appropriate box for each of the forms you plan to file.
- 2. **Maintain your IRS** *e-file* **Application -** Update your IRS *e-file* Application to remove any Principal, Responsible Official or Delegated User who no longer works with your organization and who is no longer assigned the designated responsibility on the Application.
- 3. **Responsible Officials and Delegated Users must change their passwords** every **180** days. You must keep your e-Services password active to maintain your IRS *e-file* Application. IRS recommends that you have at least **two** Responsible Officials for back-up purposes.
- 4. **If your Password or PIN has expired, is forgotten, or lost**, you must repeat the Authentication and Confirmation process using the **Expired, Forgotten or Lost password or PIN** link on the e-Services login page. You will be required to create both a new Password and PIN. You will need your username, SSN, date of birth and shared secrets. If the information you provide matches our data, we will issue a registration confirmation code to you via the U.S. Postal Service. To complete your registration, you must log back into our web site within 28 days of your registration submission and enter the confirmation code you received.



You should keep all other information (i.e. addresses, phone numbers) on the application current to avoid having your ETIN/EFIN disabled.

Adherence to MeF Rules

All Providers must adhere to IRS *e-file* rules and requirements to continue participation in IRS *e-file*. Certain requirements are included in Revenue Procedure 2007- 26, IRB 2007- 40, which was published on June 25, 2007, and supersedes Revenue Procedure 2005-60 (2005-35 IRB 449). Adherence to all rules and requirements, regardless of where published, is expected of all Providers. Some rules and requirements are specific to the activities performed by the Provider and are included in appropriate parts of this publication. The following list of requirements, while not all-inclusive, applies to all Authorized IRS *e-file* Providers of corporate income tax

returns, tax-exempt organization returns, excise returns and partnership returns. These rules do not apply to Software Developers who do not engage in any IRS *e-file* activity (i.e. transmitting returns) other than software development.

Authorized IRS *e-file* Providers requirements:

- Maintain an acceptable cumulative error or reject rate,
- Adhere to the requirements for ensuring that tax returns are properly signed,
- Include the ERO's EFIN as the return EFIN for returns the ERO submits to an Intermediate Service Provider (ISP) or Transmitter,
- Include the ISP's EFIN in the designated ISP field in the electronic return record, and
- Submit an electronic return to the IRS with information that is identical to the information provided to the taxpayer.

Protecting Taxpayer Information (Gramm-Leach-Bliley Act of 1999 & Federal Trade Commission Rules)

Title V of the Gramm-Leach-Bliley Act (GLB Act) of 1999 established the policy stating that "financial institutions" have an obligation to respect the privacy of, and protect the security and confidentiality of their customers' nonpublic personal information. "Financial institutions" is defined in GLB Act – 15 USC Subchapter II, as "any institution engaged in the business of providing financial services to customers who maintain a credit, deposit, trust, or other financial account or relationship with the institution", and are significantly engaged in financial activities. "Financial institutions" include tax preparation firms as well as their affiliates. Refer to 16 CFR 313.2 and 313.3 for more information on the definition of "financial institutions".

The GLB Act directed the Federal Trade Commission (FTC) to establish the Financial Privacy Rule and the Safeguards Rule. These rules apply to "financial institutions". The Financial Privacy Rule requires companies to give consumers privacy notices that explain the institutions' information-sharing practices. In turn, consumers have the right to limit some - but not all - sharing of their information. The Safeguards Rule requires "financial institutions" under FTC jurisdiction to have measures in place, such as a written information security plan, to keep customer information secure. The Safeguards Rule also applies to recipients of and service providers to "financial institutions". Thus, tax preparation firms that collect nonpublic personal information from customers have an obligation to make sure that their service providers safeguard the information.

FTC advises, "The Financial Privacy Rule does not supersede the restrictions in section 7216. The GLB Act and the Agencies' implementing regulations do not authorize a "financial institution" to disclose nonpublic personal information in a way that is prohibited by some other law. Therefore, you [financial institutions] may not avoid the restrictions of section 7216 by providing customers with an opt-out notice and a reasonable opportunity to opt-out."

The GLB ACT, the Financial Privacy Rule and the Safeguards Rule cover volunteer tax assistance services. The Financial Privacy Rule does not apply to businesses such as Payroll Service Providers whose customers are other businesses and not individual consumers.

The IRS provides a <u>link to the FTC website</u>, which provides documents, guidance, and useful information about the GLB Act, the Financial Privacy Rule and the Safeguards Rule.

Safeguarding MeF Data from Fraud and Abuse

Safeguarding Taxpayer Information

IRS Publication 4557, Safeguarding Taxpayer Data: A Guide for Your Business

provides guidance on federal and state information security laws and regulations, as well as industry standards and best practices. Providers should read this publication to ensure they are handling taxpayer data in the manner prescribed by law.

IRS Publication 4600, Safeguarding Taxpayer Information: Quick Reference Guide for Business is a tri-fold brochure that summarizes and introduces Publication 4557. Businesses may use the brochure as an information security awareness and marketing tool.

If you have any comments on Publication 4557 or Publication 4600, please send an e-mail to Safeguard.data.tp@irs.gov

Safeguarding Against Fraud and Abuse

A potentially abusive return is a return that the taxpayer is required to file but contains inaccurate information that may lead to an understatement of a liability or the overstatement of a credit resulting in a refund to which the taxpayer may not be entitled.

Neither the IRS nor Providers benefit when fraud or allegations of abuse tarnish the integrity and reputation of IRS *e-file*. Safeguarding of IRS *e-file* from fraud and abuse is the shared responsibility of the IRS and Authorized IRS *e-file* Providers. Providers must be diligent in recognizing and preventing fraud and abuse in IRS *e-file*.

Each Principal, Responsible Official and Delegated User is responsible for ensuring they conform to IRS *e-file* rules and requirements. Providers with problems involving fraud and abuse may be suspended or expelled from the IRS *e-file* program, may be assessed civil and preparer penalties, or may be subject to legal action.

To learn about the integrity of MeF data and security during transmission of MeF returns over the Internet access <u>Security During Transmission of MeF Returns Using the Internet (November 25, 2008)</u> on the IRS website.

Disclosure of Tax Return Information

Under 26 CFR §301.7216, disclosure of tax return information among Authorized IRS *e-file* Providers for the purpose of preparing a tax return is permissible. For example, an ERO may pass on tax return information to an ISP and/or a Transmitter for the purpose of having an electronic return formatted and/or transmitted to the IRS. However, if the tax return information is disclosed or used in any other way, an Intermediate Service Provider and/or a Transmitter may be subject to the penalties described in §301.7216 and/or the civil penalties in Internal Revenue Code (IRC) §6713 for unauthorized disclosure or use of tax return information

Submitting a Timely-Filed Electronic Tax Return

All prescribed due dates for filing paper income tax returns apply to electronic returns. All Providers must ensure that returns or applications for extensions of time to file are timely processed. See information in Part III for information concerning <u>Electronic Postmarks</u>.

An electronically-filed return is not considered filed until the electronic portion of the tax return has been acknowledged by the IRS as "Accepted" for processing. Note, to be accepted, all efiled returns must have a signature – either an attached PDF signature document (Forms 8453 series) or through use of the Practitioner PIN method (Forms 8879 series). See Part III, Signing an Electronic Return, or "Signing an Electronic Tax Return" page on IRS.gov for more information.

Transmitters may provide electronic postmarks to taxpayers if the Transmitters adhere to the requirements in Part III of this publication. The receipt of an electronic postmark will provide taxpayers with confidence that they have filed their return timely. All requirements for signing the return, as well as resubmitting a rejected timely-filed return, must be adhered to for the electronic postmark to be considered the date of filing.

Preparer Penalties

Preparer penalties may be asserted against an individual or firm meeting the definition of an income tax preparer under <u>IRC §7701(a) (36)</u> and <u>IRC §301.7701-15</u>. Preparer penalties that may be asserted under appropriate circumstances include, but are not limited to, those set forth in <u>IRC §6694, 6695, and 6713</u>.

Under IRC §301.7701-15(d), Authorized IRS *e-file* Providers are not income tax return preparers for the purpose of assessing most preparer penalties, as long as their services are limited to "typing, reproduction, or other mechanical assistance in the preparation of a return or claim for refund". If an ERO, ISP, Transmitter, or the tax preparation product of a Software Developer alters the return information in a non-substantive way, this alteration will be considered to come under the "mechanical assistance" exception described in IRC §301.7701-15(d). A non-substantive change is a correction or change limited to a transposition error, misplaced entry, spelling error, or arithmetic correction.

If an ERO, ISP, Transmitter, or the tax preparation product of a Software Developer alters the return in a way that does not come under the "mechanical assistance" exception, the Authorized IRS *e-file* Provider may be considered "income preparers" for purposes of asserting income tax return preparer penalties. See IRC §301.7701-15; Rev. Rul. 85-189, 1985-2 C.B. 341 which describes a situation in which the Software Developer was determined to be an income tax return preparer and subject to certain preparer penalties.

In addition to the above-specified provisions, the IRS reserves the right to assert all appropriate preparer and non-preparer penalties against an Authorized IRS *e-file* Provider as warranted.

For further information about rules for tax preparers who are authorized to *e-file*, see <u>Publication</u> 3112.

Paperwork Reduction Act Notice

The collection of information contained in this publication has been reviewed and approved by the Office of Management and Budget in accordance with the Paperwork Reduction Act (44 U.S.C. 3507) under control number 1545-1708.

An agency may not conduct or sponsor, and a person is not required to respond to, a collection of information unless the collection of information displays a valid control number. Books or records relating to a collection of information must be retained as long as their contents may become material in the administration of any internal revenue law. Generally, tax returns and tax return information are confidential, as required by 26 U.S.C. § 6103.

This information is required to implement IRS *e-file* and to enable taxpayers to file their corporate, partnership and tax-exempt organization income tax returns electronically. The information will be used to ensure taxpayers receive accurate and essential information regarding the filing of their electronic returns and to identify the persons involved in the filing of electronic returns. The collection of information is required to retain the benefit of participating in IRS *e-file*. The likely respondents are business or other for-profit institutions.

Return to Table of Contents

Provider Responsibilities in Obtaining, Handling, and Processing Return Information

Note: Details for those "Large Taxpayers" required to electronically file their own income tax return may be found in <u>Part V</u> of this publication. For purposes of electronic filing, the IRS defines a Large Taxpayer as a business or other entity with assets of \$10 million or more, or a partnership with more than 100 partners without regard to the asset threshold, which originates the electronic submission of its own return(s).

Making Substantive Changes to the Return

An ERO who chooses to originate returns collected, but not prepared, becomes an "income tax return preparer" of the returns when, as a result of entering the data, discovers errors on the return that require substantive changes **and then makes the changes to correct those errors**. A non-substantive change is a correction limited to a transposition error, misplaced entry, spelling error or arithmetic correction. The IRS considers all other changes substantive, and an ERO becomes a tax return preparer when these changes are made. As such, the ERO may be required to sign the tax return as the tax return preparer.



A substantive change is one in which the "Total Income" amount differs by more than \$150 or the "Taxable Income" amount differs by more than \$100. If the electronic return data on a corporate income tax return is changed after the taxpayer signed the jurat, the taxpayer must sign a new Form 8453 if the "Total Income" amount differs by more than \$150 or the "Taxable Income" amount differs by more than \$100.

Providing a Copy of the Return to the Taxpayer

An ERO is required to submit an electronic return to the IRS with information that is identical to the information provided to the taxpayer and provide a complete copy of the return filed with the IRS to the taxpayer. The copy given to the taxpayer may be in any media acceptable to both the taxpayer and the Provider. A complete copy of a taxpayer's return consists of the electronic portion of the return, including all schedules, forms, PDF attachments and jurats, which were filed with the IRS. The copy provided to the taxpayer must include all information submitted to the IRS to enable the taxpayer to determine what schedules, forms, electronic files and other supporting material have been filed with the return. The copy, however, need not contain the taxpayer identification number of the Paid Preparer. The electronic portion of the return can be contained on a replica of an official form or on an unofficial form. On an unofficial form, however, data entries must be referenced to the line numbers or descriptions on an official form.

The taxpayer should be advised to retain a complete copy of the return and any supporting information. It is recommended to retain this information for a minimum of three years from the due date or extended due date of the tax return. This corresponds to the Statute of Limitations for that tax period, which is generally three years from the date the tax return is filed.

Part III MeF Information Applicable to All Form Types

Preparing Your Return

Most corporations, partnerships and tax-exempt organizations have used software to prepare their returns for years. Whether you prepare your own return or have a third-party tax professional prepare it, you need to ensure that the software purchased has all the forms and schedules necessary to file your return. Not all software providers support all forms and schedules. It is the taxpayer's responsibility to verify the software provider chosen supports all the forms and schedules required, including the ability to file amended tax returns and/or short period returns, if necessary.

You can find software developers who have passed ATS on the IRS website at the following sites:

Form	List of Authorized IRS e-file Providers			
1120/1120-F/1120S/7004	<u>Corporate Returns, Forms 1120/1120-F/1120S/7004</u>			
1065/1065-B	<u>1065 e-file</u>			
990/ 990N/990-EZ/	Exempt Organizations electronic filings (returns and notices)			
990-PF/1120-POL/8868				
720	<u>720 e-file</u>			
2290	2290 e-file			
8849	8849 e-file Providers			

Validating Your Return

Validating an *e-file* return involves running the diagnostics built into the software used to prepare a return. IRS provides software developers all the business rules and XML schema requirements needed for each form and schedule to build into their software (See <u>Exhibit 3</u>). To ensure that the electronic return is complete and contains all required information, please follow the steps below:

- 1. Prepare the return using IRS-approved software that has all the forms and schedules necessary to file,
- 2. Check/validate the return to make sure it includes all forms, schedules, and attachments required to be filed with the return,
- 3. Check/validate the return to make sure it will be accepted by IRS,
- 4. Receive proper authorization to *e-file* the return,
- 5. Transmit the return.

When the return is transmitted to IRS, each of the XML schema requirements and business rules are checked. If there are no errors, the return will be accepted. If the return fails any of the business rules or schema requirements, the transmitter receives an acknowledgement from the IRS with the error description(s). When Third-Party Transmitters are used, they must notify their clients of the rejection.

Return/Extension Due Date Tables

The return due date and extended due date tables for TY 2011 for each MeF form can be found on the IRS website at: <u>Tax Year 2011 Due Date Chart</u>.

Short Period Returns for Corporate and Partnership Returns

MeF accepts short period corporate and partnership returns.

Current Year Software is Available

When a taxpayer needs to file a short period return and the current year software is available, ensure that the Tax Year in the Return Manifest and Return Header reflect the Tax Year of the schemas being used (e.g., in the current year, use TY2011). Then, enter the actual Beginning and Ending Date of the short period return (e.g., 11/01/2011 - 01/31/2012).

Current Year Software is Not Available

In certain situations, a taxpayer may need to file a short period return before their software is ready for the next tax year. For instance, at the beginning of calendar year 2012, a taxpayer may need to file a short period TY2011 return with Tax Period Beginning Date 01/01/11 and Tax Period Ending Date 01/31/11. Such a return would normally be filed on TY2011 software, but in this scenario, the TY2011 software may have not been developed. In this case, the taxpayer may use TY2010 software. Ensure that the Tax Year in the Return Manifest and Return Header reflect the Tax Year of the TY2010 schema and then enter the actual Beginning and Ending Dates of the short period return (i.e., 01/01/2011 - 01/31/2011). The return must reflect the laws applicable to the TY2011 return even though the schema being used is a TY2010 schema. When a short period corporate return is filed, regulations may require the taxpayer to *attach Form 1128*, *provide an explanation* of why the short period return is being filed, *and/or cite the applicable Revenue Procedure* (Rev. Proc.).

Note: Once current year TY 2011 software becomes available, it must be used to prepare the short period TY 2011 return.

If you use the Form 1128, attach it to the top-level of the return as a PDF file and describe it as "Form 1128 for Short Period Return".

If a Revenue Procedure is required to be cited on the tax return, then the schema provides the ability to indicate "Pursuant to Rev. Proc. 2006-45" or "Pursuant to Rev. Proc. 2006-46".

To prevent processing delays, a number of indicators have been added to the 1120, 1120S and 1120-F schemas, which include a list of valid reasons that should be used to explain why a short period return, is being filed. The indicator for the 1120 and 1120-F returns is named shortPeriodReason11201120FInd. The indicator for the 1120S returns is shortPeriodReason1120SInd. If the reason for your short period return is not on this list, use the General Dependency to indicate the reason that a short period return is being filed.

The General Dependency may be submitted in the General Dependency XML document or in a PDF file. Provide the regulatory citation and explanation in the General Dependency PDF file with the description "Short Period Return Explanation."

Note: The values transmitted in the return must be labeled precisely using one of the following values. Failure to name these items exactly as shown will cause the return to reject with a schema reject.

Valid reasons for Forms 1120 or 1120-F short period returns:

- National Office Grant Letter
- Filed under Revenue Procedure 2006-45 or 2006-46
- Notation referring to Section 898 (c)((1) A)
- Election Change in taxable year under Section 898 (c)(2)
- Section 1398 Election
- Second Short Year after Section 1398 Election
- Section 444 Election Terminated

Valid reasons for Form 1120S short period returns:

- National Office Grant Letter
- Filed Under Revenue Procedure 2006-46
- S Election Termination or revocation is checked
- Statement on Qualifying Disposition under Reg. 1.1368-1(g)(2)(i)
- Statement on Termination of Shareholders Interest under Reg. 1377(a)(2) and 1.1377-(1)b
- Statement referring to S Election and taxpayer is changing to 12/31 calendar year end
- Statement the S corporation is coming out of consolidation
- Statement the corporation is a qualified sub chapter S subsidiary
- Section 444
- 1120S Box A contains a date which matches the Tax Period Begin Date
- Section 1398 Election
- Second Short Year after Section 1398 Election

Form 1065 and 1065-B Technical Termination Returns:

Section 708(b)(1)(B) provides that a termination occurs where, "within a 12-month period, there is a sale or exchange of 50% or more of the total interest in partnership capital and profits." This is known as a type B termination or technical termination. Returns should be prepared for the appropriate tax period reflecting the respective partnership interests during that time. The 'final' return for the period prior to the change in partner interest should have the "Technical Termination" and the "Final Return" checkbox marked. A second return will also be filed to reflect the "initial" return of the new partner(s)' interest(s) and should have the "Technical Termination" and the "Initial Return" checkbox marked. For further information, please see Item G on front page of the Form 1065 and the Form 1065 instructions.

Superseding and Amended Returns

The MeF system processes both superseding and amended returns for Forms 1120, 1120S, 1120-F, 1065 and 1065-B. For Forms 990, 990-EZ, 990-PF and 1120-POL, MeF only processes amended returns. The table below indicates the form types for which superseding and amended returns can be processed through MeF (A=amended return, S=superseding return).

Tax Year	1120	1120S	1120-F	1065	1065-B	990 Series	2290
2009	A/S	A/S	A/S	A/S	A/S	A	A
2010	A/S	A/S	A/S	A/S	A/S	A	A
2011	A/S	A/S	A/S	A/S	A/S	A	A

If a taxpayer is or was required to *e-file* an original return in tax years ending on or after December 31, 2008, and the taxpayer needs to file an amended or superseding return, for that tax year, the amended or superseding return must also be e-filed.

Any taxpayer who has received an approved waiver from IRS to file on paper is exempted from this requirement. For tax years 2005 through 2008, which are no longer available on MeF, if the taxpayer was previously required to *e-file* an original return and is now filing an amended return, they are exempt from the requirement to *e-file* and should file using the existing paper process. In this situation, the taxpayer is not required to request a waiver.

Partnerships who are required to file an amended return electronically **for a tax year no longer supported by MeF** must contact the e-help Desk at 1-866-255-0654. The taxpayer should indicate they are required to file electronically an amended return, but MeF no longer supports the tax year for which they are filing the amended return. Therefore, they are requesting a waiver from the requirement to file the amended return electronically.

Note: Corporate amended returns with carryback claims may be e-filed as long as the carryback claim box is checked.

Superseding Returns

A superseding return is a return filed subsequent to the originally filed return but filed within the filing period, including extensions. A superseding return must be a complete XML filing of the entire return, with all required forms, schedules and attachments (XML or PDF, if applicable).

Note: A "Superseding Return" checkbox is available on certain MeF business returns; however, this checkbox is not available on their paper counterparts.

Access <u>corporate superseding returns</u> on the IRS website for more information on corporate superseding returns.

For partnership returns, see Guidance for Amended Partnership Returns.

To file a superseding Form 990, 990-EZ, 990-PF, 1120-POL, and 2290, within the filing period (including extensions), the taxpayer should check the "Amended Return" box in the relevant schema. This eliminates the possibility of receiving a rejection for a duplicate filing.

For Forms 1065, 1065-B, 1120, 1120S, 1120-F, a taxpayer filing a superseding return must select the Superseded Return checkbox (designation) in the software or the return will reject as a duplicate filing. All of the business rules enforced for e-filing original returns are also enforced for superseding returns.

Amended Returns

An amended return is a return filed subsequent to the originally filed or superseding return and filed after the expiration of the filing period (including extensions).

Note: An "Amended Return" checkbox is available on certain MeF business returns. However, this checkbox is not available on their paper counterparts.

The MeF amended return mirrors the paper amended return filing, in that it is a subset of information from the original return. When amending Form 1120, 1120S, 1120-F, 1065, and 1065-B returns, the taxpayer should include the main form and any forms and schedules necessary to support the changes that were made.

To facilitate this for **Form 1120, 1120S and 1120-F amended returns**, only a subset of business rules relevant to the corresponding original returns will be enforced. This subset is posted on the IRS website.

For **1065 and 1065-B amended returns**, all of the business rules for e-filing original returns will be enforced.

New: For Tax Year 2011, Partnerships who are required to file a Form 8082 along with their amended return will need to complete the Form 8082 available electronically and attach the "GeneralDependencySmall" to indicate

- If you are a Tax Matters Partner (TMP) filing an Administrative Adjustment Request (AAR) on behalf of the pass through entity and you are or not requesting a substituted return treatment.
- If you are an Electing Large Partnership.

Most taxpayers who *e-file* an amended return have previously e-filed the underlying original tax return. In these situations, the easiest way to *e-file* an amended return is simply to update the original return for the changed items. Once this has been completed, attach the required XML document (see below) and any other supporting explanations and *e-file* the amended return, ensuring that the Amended Return checkbox is selected.

Amended returns require at a minimum:

1. The corrected Form 1120, 1120S, or 1120-F return, completed in its entirety (all pages of the return), with the Amended Return checkbox selected.

- 2. All forms, schedules and attachments that changed or that support changes on the amended Form 1120, 1120S, or 1120-F including any subsidiary returns (if changed) and the information to support those changes.
- 3. One of the following:
 - o For Form 1120 Attach to the amended Form 1120, the XML Form 1120X completed through Part I, line 10 or 11, as applicable, and Part II with the line number of each amended item, the corrected amount or treatment of the item, and an explanation of the reasons for each change. **OR**
 - o For Forms 1120S and 1120-F Attach to the amended Form 1120S or Form 1120-F, the XML document, <u>AmendedReturnChanges</u>, which identifies the line number of each amended item, description, the amount on the previous return, the amount on the amended return, and an explanation of the reasons for each change.
- 4. A signed signature document, Form 8453-C/S/I, as applicable or use of a Practitioner's Pin.
- 5. Appropriate forms to make a payment, request a refund or request a credit carryover to another year.

For Forms 1065, 1065-B, 990, 990-EZ, 990-PF, 1120-POL, and 2290, there is an "Amended Return" box in the XML schema. For these amended returns, a subset of business rules is currently not in place. In order to pass the business rules for these forms, you need to complete the entire return and all applicable fields.

An amended return for Form 720 (Form 720X) must be filed using the existing paper procedures.

For information on Forms 1065/1065-B amended returns, see <u>Guidance for Amended Partnership Returns</u>.

Signing an Electronic Return

A tax return filed through MeF is a composite of electronically transmitted data. As with any income tax return submitted to the IRS on paper, an electronic income tax return must be signed by an authorized tax return signer of the entity type (corporation, partnership, or exempt organization), the ERO (if applicable) and the paid preparer (if applicable). If the electronic return does not have an appropriate signature, see below, the return will be rejected. Treasury Decision (T.D.) 9300 provides guidance on signing requirements for each return type.

The MeF system requires taxpayers and Providers to use one of two signature methods for signing electronic returns. The two available options are the Practitioner Personal Identification Number (PIN) method using Form 8879 or the Scanned Form 8453 method.

Practitioner Personal Identification Number (PIN) Signature Method- Form 8879

The Practitioner PIN option can **only** be used if the taxpayer uses an ERO. Follow the processes below to sign the return electronically:

- 1. The ERO contacts the taxpayer and requests they choose a five-digit, self-selected PIN as their electronic signature. The taxpayer can authorize the ERO to input this in the software (by phone, fax, etc.), or they can come to the ERO's office and enter the PIN directly into the software.
- 2. Each Form 8879 is tailored to a unique parent form; see the list below. The ERO completes and prints out the appropriate Form 8879 and includes their PIN and the taxpayer's self-selected PIN. The ERO's electronic signature is comprised of an 11-digit PIN. The first six positions of the PIN are made up of the ERO's Electronic Filing Identification Number (EFIN) and the next five positions are made up of numeric characters the ERO chooses.

Note: The ERO must sign and complete the requested information in the "Declaration of Electronic Return Originator [ERO]" section after thoroughly reading the declaration. An ERO may authorize members of its firm or designate employees to sign for the ERO, but the ERO is still responsible for all electronically filed returns originated by its firm. EROs do not have to disclose their Employer Identification Number (EIN) or Social Security Number (SSN) on the copies they provide to taxpayers.

- 3. If the return was prepared for a fee, the ERO's responsibility is to **identify the paid preparer** in the appropriate fields of the electronic return record for transmission. The ERO should complete the Form 8879 with the information received from the taxpayer. The paid preparer should keep a copy of the return approved and signed by the taxpayer using the Form 8879.
- 4. The ERO must retain the Form 8879 for three years from the return due date, extended due date, or the IRS received date, whichever is later. The ERO should provide a copy of the Form 8879 to the taxpayer, along with other return data as required. Do not mail these forms to the IRS.

As the ERO completes the XML schema return header, the following fields are required for the Practitioner PIN method, or the return will be rejected:

- Practitioner PIN
- PIN Entered By Indicator
- Name of Officer
- Title of Officer
- Taxpayer PIN
- Date Signed

Signature authorization is made on the following Forms 8879 for corporate, partnership, tax-exempt organizations and excise tax filers. The forms are available for downloading at <u>Forms</u> and <u>Publications</u> on the IRS website.

For Form 1120:

Form 8879-C (PDF) IRS *e-file* Signature Authorization for Form 1120

For Form 1120S:

Form 8879-S (PDF) IRS *e-file* Signature Authorization for Form 1120S

For Form 1120-F:

Form 8879-I (PDF) IRS *e-file* Signature Authorization for Form 1120-F

For Forms 990, 990EZ, 990-PF, 1120-POL and 8868:

Form 8879-EO (PDF) IRS *e-file* Signature Authorization for an Exempt Organization

For Form 1065:

Form 8879-PE (PDF) IRS *e-file* Signature Authorization for Form 1065

For Form 1065-B:

Form 8879-B (PDF) IRS *e-file* Signature Authorization for Form 1065-B

For Forms 720, 2290 and 8849:

Form 8879-EX (PDF) IRS e-file Signature Authorization for Forms 720, 2290, and 8849

Scanned Form 8453 Signature Method

The Scanned Form 8453 method involves signing a paper document and attaching it to your electronic return. The authorized tax return signer of the entity type, corporation, partnership, exempt organization, signs the appropriate form, see list below. The form is then scanned and attached to the electronic return as a Portable Document Format (PDF) file. The tax preparation software selected will provide instructions on how and where to attach this document to the electronic return. You must describe the scanned Form 8453 attachment in the return software as "8453 Signature Document".

The Form 8453 series may be used as a declaration that the taxpayer signed the electronic return. This document is a jurat, an affidavit in which the taxpayer attests to the truth of the information contained in the return and attached return information. It has the same legal effect as if the taxpayer had actually and physically signed the return.

These forms were created specifically for each parent return type and need to be signed and dated by the authorized tax return signer of the entity type (corporation, partnership, or exempt organization). **The IRS will not accept these documents submitted on paper.** Once signed and dated, they are to be scanned and submitted with the e-filed return as a PDF file. Signing and dating the Forms 8453 authorizes the ERO, Transmitter, or ISP to send the return to the IRS. **The Consent to Disclosure** authorizes the IRS to disclose information to the taxpayer's Authorized IRS *e-file* Provider. See each individual Form 8453 for specifics on the extent of disclosure authorized. EROs, Transmitters and ISPs are authorized to receive acknowledgement of receipt or reason for rejection of the electronic return from IRS.



If the electronic return data on a corporate income tax return is changed after the taxpayer signed the jurat, the taxpayer must sign a new Form 8453 if the "Total Income" amount differs by more than \$150 or the "Taxable Income" amount differs by more than \$100.

A copy of the signed form should be retained by the corporation, partnership or tax-exempt organization, but should not be mailed to the IRS.

Signature authorization is made on the following Forms 8453 for corporate, partnership, tax-exempt organizations and excise tax filers. The forms are available for downloading at <u>Forms</u> and <u>Publications</u> on the IRS website.

Form 1120:

Form 8453-C U.S. Corporation Income Tax Declaration for an IRS *e-file* Return

Form 1120S:

Form 8453-S U.S. S Corporation Income Tax Declaration for an IRS e-file Return

Form 1120-F:

Form 8453-I Foreign Corporation Income Tax Declaration for an IRS e-file Return

Form 1065:

Form 8453-PE U.S. Partnership Declaration and Signature for Electronic Filing

Form 1065-B:

Form 8453-B U.S. Electing Large Partnership Declaration for an IRS *e-file* Return

For Forms 990, 990-EZ, 990-PF, 1120-POL and 8868:

Form 8453-EO Exempt Organization Declaration & Signature for Electronic Filing

For Forms 720, 2290 and 8849:

Form 8453-EX (PDF) Excise Tax Declaration for an IRS *e-file* Return

Note: Form 2290 on-line filers who do not use an ERO should refer to <u>Publication 4164</u> for alternative signature requirements.

Return to Table of Contents

Applications for Extension of Time to File - Forms 7004 and 8868

A signature is not required **if a payment is not submitted** with Form 7004.

If a payment is submitted with Form 7004, you must use the Practitioner PIN or the ACH Debit Agreement Indicator to sign the extension application and payment.

- When filing through an ERO, you may use the Practitioner PIN to sign your extension.
- If you are not filing through an ERO, then the ACH Debit Agreement Indicator is the option you must use to sign your return. Check with your software developer for further instructions.

Form 8868, Application of Extension of Time to File an Exempt Organization Return, Part I, does not require a signature if it is not submitted with a payment. A signature is always required for Form 8868, Part II. If providing a payment with either Part I or Part II, you may use the Practitioner PIN or the scanned Form 8453-EO method to submit the extension application and payment.

Other Forms and Elections Requiring Signatures

Many forms that may be attached to MeF forms have separate signature lines. IRS' Chief Counsel reviewed regulations to identify forms and elections that require a separate signature to determine if the requirements can be changed. Treasury Decision (T.D.) 9300 contains amendments to the Income Tax Regulations (26 CFR Part 1) and Procedure and Administration Regulations (26 CFR part 301). This decision also eliminates some of the regulatory requirements considered impediments to the electronic submission of tax returns and other forms filed by corporations, partnerships and other businesses with regard to third party signature requirements. These regulations impeded electronic filing by requiring taxpayers to:

- 1) Include third party signatures on their tax returns,
- 2) Attach documents or statements generated by third parties, and/or
- 3) Sign an IRS form and file it as an attachment to their income tax return.

Signature Requirements for Elections

IRS Chief Counsel has provided guidance in <u>T.D. 9264</u> and <u>T.D. 9300</u> that allows corporations to retain the supporting documentation in their offices, rather than submitting it to IRS with the return.

Attaching Portable Document Format (PDF) Files

Portable Document Format (PDF) files attached to a return must contain a meaningful file name and description. The description will be used when the IRS displays the name of the attachment, for example, "Foreign Tax Credit Carryover". (See Exhibit 4 for recommended names and

descriptions for PDFs). We recommend that PDF files be attached at the top-level return, unless there is a reason it needs to be attached at a form level or to one of the General Dependency schemas

The reference is created from the element to the Binary Attachment XML document, not to the PDF file. If no reference is created to the Binary Attachment XML document, then the PDF file is considered to be "attached" to the Submission. Creating reference(s) to PDF files is necessary when the IRS specifies the conditions under which the reference must be created and the reference locations within return data where the reference must exist.



In order to facilitate the processing of your return, **do not** password protect or encrypt PDF attachments submitted through MeF.

Special Instructions for Supporting Data Required by Form 8865

In many instances, information on schedules attached to Form 1065 will be the same schedules as required to be filed with Form 8865, *Return of U.S. Person with Respect to Certain Foreign Partnerships.* You should copy the data from the Form 1065 completed Schedules B, D, K, K1, L, M-1 and/or M-2 to the corresponding Form 8865 Schedules and submit them with Form 8865. Do not attach these schedules with the Form 1065.

Name Controls

Name Control matching is a process in MeF that verifies the Employer Identification Number (EIN) and Name Control of the filer against the IRS' National Account Profile (NAP) database. Name Control mismatch is one of the most common causes for the rejection of returns in MeF, so it is critical to ensure that each return submitted has the correct Name Control.

The IRS uses the following rules to check Name Controls. Generally, the Business Name Control is derived from the first four characters of the business name and consists of up to four alpha and/or numeric characters. If you are unable to determine your business name control with certainty, after reading the rules below, please contact the IRS Business & Specialty Help Line (1-800-829-4933) and request assistance with verification of your organization's Name Control. Below are links with detailed information on Name Control:

Corporations: <u>Using the Correct Name Control in e-filing Corporate Tax Returns</u>

Partnerships: <u>Using the Correct Name Control in e-filing Partnership Tax Returns</u>

Name Control - General Information:

• The Name Control consists of up to four alpha and/or numeric characters.

- The Name Control can be fewer than four characters, but not more. Blanks may be present only at the end of the Name Control.
- The Name Control should be determined from the information specified on the first name line. Generally, the Name Control is derived from the first four characters of the entity name. The ampersand (&) and hyphen (-) are the only special characters allowed in the Name Control.
- Note: Do not include "DBA" or "dba" (doing business as) as part of the Name Control.

Name Control Valid Characters:

- Numeric (0-9)
- Alpha (A-Z)
- Hyphen (-),
- Ampersand (&)

Name Control Special Rule:

• If an invalid character is used in the name line, drop the special character from the taxpayer's name. Example: "4U.com" should be "4UCO".

The following examples should assist in establishing the correct Name Control. Please note, many software developers have built the IRS' Name Control parameters into their software.

Name Control	Name	
(Underlined)	Control	Rule
Sumac Field Plow Inc.	SUMA	Derive the Name Control from the first four
11TH Street Inc.	11TH	significant characters of the corporation
P & P Company	P&PC	name.
<u>Y-Z D</u> rive Co	Y-ZD	
ZZZ Club	ZZZC	
Palm Catalpa Ltd.	PALM	
<u>Fir H</u> omeowners Assn.	FIRH	
The Willow Co.	WILL	When determining the business name
The Hawthorn	THEH	control, omit "The" when it is followed by
		more than one word. Include the word
		"The" when it is followed by only one
		word.
John Hackberry PA	JOHN	If a business name contains any of the
Sam Sycamore SC	SAMS	following abbreviations, treat as the
<u>Carl</u> Eucalyptus M.D.P.A.	CARL	business name of a corporation:
		PC – Professional Corporation
		SC – Small Corporation
		PA –Professional Association
		PSProfessional Service
The Joseph Holly Fund	JOSE	Apply Name Control rules when the
The <u>Joseph Holly Foundation</u>	JOSE	organization name contains "Fund",

Name Control	Name	
(Underlined)	Control	Rule
Kathryn Fir Memorial Fdn.	KATH	"Foundation" or "Fdn".
City of Fort Hickory Board	CITY	Apply the Name Control rules to chapter
Walnut County Employees	WALN	names of national fraternal organizations.
Association		
Rho Alpha Chapter Alpha Tau	RHOA	
Fraternity		
House Assn. of Beta XI Chapter of	HOUS	
Omicron Delta Kappa		

In addition to the above Name Control rules, tax exempt organizations use the following Name Control rules:

Exempt Organization Name Control (Underlined	Name Control	Rule
Local 210 <u>Inte</u> rnational Post 3120, <u>Vete</u> rans of Wars AFL-CIO <u>Labo</u> rer's Union <u>BPOE</u> Benevolent Order of Elks AMVETS <u>Ame</u> rican Veterans Southbend <u>Ame</u> rican Legion <u>Boy S</u> couts of America (BSA)	INTE VETE LABO BENE AMER AMER BOYS	The Name Control is the first four characters of the national title.
Parent Teacher's Association of Vermont PTA of Georgia	PTAV PATG	The Name Control is "PTA" plus the first letter of the state, whether or not the state name is present as part of the name of the organization.
Diocese of Kansas <u>ST</u> . <u>Ro</u> se's Hospital <u>ST</u> . <u>Si</u> lver's Church Diocese of Lani Building Fund, <u>ST</u> . <u>Be</u> rnard's Church	STRO STSI STBE	For churches and their subordinates, (i.e., nursing homes, hospitals) derive the Name Control from the legal name of the church.
Committee to elect <u>John</u> Smith Citizens for <u>John</u> Doe Friends of <u>Jani</u> ce Doe	JOHN JOHN JANI	Derive the Name Control of Political Organizations from the first four characters of the individual's name.

Addresses

Domestic Address Changes

MeF accepts all domestic address changes provided by the taxpayer in the entity portion of the parent return. However, in the case of a consolidated return, the name change is effective only for the top consolidated entity. When the "Name or Address Change" checkbox on the return is checked, the specific address entered on the return will become the taxpayer's new "official

address of record" within IRS' Master File. The IRS uses a taxpayer's address of record for various notices that are required to be sent to a taxpayer's "last known address" under the Internal Revenue Code and for refunds of overpayments of tax, unless otherwise specifically directed by taxpayers, such as by using Direct Deposit.

An ERO's address should generally not be entered in fields reserved for taxpayers' addresses in the electronic return record. The only exceptions are (1) if the ERO is the taxpayer or (2) if the address of a power of attorney, for the taxpayer of the tax return, is the same as the address of the ERO.

See <u>Exhibit 1</u> at the end of this Publication for a link to the Standard State Address Abbreviations and Valid Postal ZIP Codes as recognized by the U.S. Postal Service.

Foreign Addresses

An income tax return or extensions, except for *Form 990-PF*, with a foreign address in the entity portion of the return may be filed electronically as long as the foreign address is formatted correctly.

Foreign address changes are also accepted when filing through MeF. IRS will update the business' entity information with the change of address. The specific address entered on the return will become the taxpayer's new "official address of record" within IRS' Master File. The IRS uses a taxpayer's address of record for various notices that are required to be sent to a taxpayer's "last known address" under the Internal Revenue Code and for refunds of overpayments of tax, unless otherwise specifically directed by taxpayers, such as by using Direct Deposit.

Some returns, forms or attachments require the preparer to enter the two-character Foreign Country Code. This code should always be the code of the Foreign Country or Foreign Sovereignty as recognized by the United States Department of State.

See Exhibit 2 at the end of this Publication for a link to the IRS website for the accepted Foreign Country Codes.

For example, Scotland, Wales, and England are part of the foreign country United Kingdom. The Foreign Country Code for United Kingdom is "UK". The Balearic Islands are a part of Spain and should be coded as Spain, "SP". When entering foreign addresses on the return or form, the state or republic, such as Scotland or England, can be entered with the city, "London, England" and the country as "United Kingdom" or "UK".

Foreign Country Codes for Forms 8858 and 926

Form instructions for the 8858 and 926 specify that a foreign address has to be entered with the country name using the full country name rather than an abbreviation. However, taxpayers effling these forms through MeF should continue to use a country code for the country name.

North American Industry Classification System (NAICS) Codes

To facilitate the administration of the Internal Revenue Code (IRC), a principal business activity and associated code are used to classify an enterprise by the type of activity in which it is involved. These principal business activity codes are based on the North American Industry Classification System (NAICS). A list of valid Principal Business Activity Codes (NAICS Codes) can be found in the <u>Instructions for the Form 1120-FSC</u> on IRS.gov.

Refunds

There are several options available regarding refunds through MeF:

- Apply it to next year's estimated tax,
- Receive it as a Direct Deposit or paper check,
- Split it between portions applied to next year's estimated tax with the remainder received as Direct Deposit or paper check.

Please note: Direct deposits are not available on Excise Tax returns.

Taxpayers often elect the Direct Deposit option because it is the fastest way of receiving refunds. Providers must accept any Direct Deposit election to any eligible financial institution designated by the taxpayer. Refunds may be designated for Direct Deposit to qualified accounts in the taxpayer's name. Qualified accounts include savings, checking, share draft, or consumer asset accounts, for example, IRA or money market accounts.

Direct Deposit refunds may not be designated to credit card accounts. Qualified accounts must be held by financial institutions within the United States. Qualifying institutions may be national banks, state banks, including within the District of Columbia and political sub-divisions of the 50 states, savings and loan associations, mutual savings banks, and credit unions.

Checking or share draft accounts that are "payable through" another institution may not accept Direct Deposits. A taxpayer should verify Direct Deposit policy of its financial institution before electing this option.

A taxpayer choosing Direct Deposit must supply its Provider with account numbers and routing numbers for qualified accounts. This information is best obtained from official financial institution records, account cards, checks or share drafts that contain the taxpayer's name and address.

A Provider is not allowed to charge a separate fee for a taxpayer using Direct Deposit and must accept any Direct Deposit election by a taxpayer to any eligible financial institution. The Provider must advise the taxpayer that a Direct Deposit election cannot be rescinded. The Provider must not alter the Direct Deposit information in the electronic record after a taxpayer has signed the tax return and cannot make changes to routing numbers of financial institutions or to a taxpayer's account numbers after IRS has accepted its return.

Providers serving repeat customers or clients should verify account and routing numbers each year, since some software programs store the previous year's information and will reuse the data unless it is changed. Taxpayers will not receive Direct Deposit of their refunds if account information is not updated to reflect current information.

Refunds that are not Direct Deposited because of institutional refusal, erroneous account or routing numbers, closed accounts, bank mergers, or any other reason will be issued as paper checks, **resulting in refund delays of up to ten weeks**. While the IRS will ordinarily process a request for Direct Deposit, it reserves the right to issue a paper check and does not guarantee a specific date by which the refund will be deposited into the taxpayer's account. Neither the IRS nor Financial Management Service (FMS) is responsible for the misapplication of a Direct Deposit that is caused by error, negligence, or malfeasance on the part of the taxpayer, Authorized IRS *e-file* Provider, financial institution, or any of their agents.

Providers should advise taxpayers that they could avoid refund delays by having all of their taxes and obligations paid, providing current and correct information to the ERO, ensuring all financial institution account information is up-to-date and carefully checking their tax return information before signing the return.

Payments

Balance Due Returns

Taxpayers who owe additional tax must pay their balances due by the original due date of the return or be subject to interest and penalties. An extension of time to file may be filed electronically by the original return due date, but it is an extension of time to file the return, not an extension of time to pay a balance due. Providers should inform taxpayers of their obligations and options for paying balances due. Taxpayers have several choices when paying any taxes owed on their returns as well as estimated tax payments.

If you are requesting an extension of time to file Form 1042, see the deposit rules in the Form Instructions to determine how payment must be made.

Electronic Funds Withdrawal (EFW)

The MeF Program will allow a taxpayer to pay the balance due on *Form 1120/1120-F/1120S/1120-POL/990-PF/1065/1065-B/720/2290* tax returns or the applications for extension of time to file forms, 7004 and 8868, by authorizing an electronic funds withdrawal. If the taxpayer chooses this payment method, they may authorize the entire payment, not to exceed 200% of the balance shown on the return, or a partial payment to be made at the time their tax return/extension form is electronically filed.

Note: For Forms 7004 and 8868, the payment must equal the amount shown as the balance due.

• The taxpayer must specify the bank account from which it wishes to have the payment withdrawn and the date on which the withdrawal will be made. This allows the taxpayer

to pay the balance due either as soon as the tax return or form is processed, or schedule the payment for withdrawal on a future date that is not later than the return's due date.

- For returns transmitted after the due date, the payment date must be the same as the date the return is transmitted.
- Domestic corporations must deposit all income tax payments by the due date of the return using the Electronic Federal Tax Payment System (EFTPS).

If the corporation expects to have a net operating loss carryback, the corporation can reduce the amount to be deposited to the extent of the overpayment resulting from the carryback, provided all other prior year tax liabilities have been fully paid and Form 1138, Extension of Time for Payment of Taxes by a Corporation Expecting a Net Operating Loss Carryback, is filed with Form 7004.

• Additional EFTPS information is available on the IRS website by clicking on the link to EFTPS, on The Electronic Federal Tax Payment System page.

The filing of Form 7004 or Form 8868 does not extend the time to pay tax. If the entity is a corporation or affiliated group of corporations filing a consolidated return, the corporation must remit the amount of the unpaid tax liability shown on line 8 on or before the due date of the return.

- If you file Form 7004 electronically, you can pay by Electronic Funds Withdrawal (EFW).
- If you are using an ERO, then you must enter a Practitioner PIN, see Form 8878-A.
- If you are not using an ERO, then an ACH Debit Agreement Indicator must be included in the XML file.

If the electronic funds withdrawal (EFW) is authorized, an IRS Payment record must be attached to the electronic return/extension and an EFW consent statement must be signed. **Note:** For consolidated returns, the payment record can only be attached at the top-level return. Any payment attached otherwise will not be processed.

The following information is required in the payment record:

- Routing Transit Number
- Bank Account Number
- Account Type
- Payment Amount
- Requested Payment Date
- Taxpayer's Daytime Phone Number

It is important to note that the <u>10-day transmission perfection period</u> does not apply to payments. If a submission was rejected, a return can be corrected within 10 days and be given the received date of the original rejected return. When a return is rejected on the due date, it is recommended that the EFW payment *not be* transmitted with the return. The balance due can be paid through Electronic Federal Tax Payment System (<u>EFTPS</u>) or by check or money order. Note: Taxpayers

should adhere to the requirements for electronic deposits, but we will accept payment by check or money order to eliminate or limit late payment penalties and interest.

If taxpayers do not provide all of the required information, Providers must contact the taxpayers. If the Provider is unsuccessful in obtaining the electronic funds withdrawal information, but the returns are otherwise complete, the Provider should proceed with the origination of the electronic return data to the IRS. The Provider must timely notify the taxpayer in writing that other arrangements must be made to pay the balance due.

Revoking or Cancelling EFW Payments

To revoke or cancel any EFW payment, or if there is a change to the bank account information provided on the return or form, you must contact the U.S. Treasury Financial Agent at 1-888-353-4537 (toll free) to cancel the scheduled payment. Cancellation requests must be received no later than 8:00 p.m., Eastern Standard Time, at least two business days prior to the scheduled payment date. To confirm receipt of your payment, you should call 1-888-353-4537 ten (10) days after the payment request was successfully transmitted. When calling, please be ready to provide the Employer Identification Number (EIN), the payment amount, and the bank account number.

Payments by Check

Balance due payments may be made by mailing a check. Payments do not have to be mailed at the same time electronic returns are transmitted. For example, the return may be transmitted in January and the taxpayer may mail the payment and voucher at any time on or before the return due date.

A foreign corporation without an office or place of business in the United States and, which does not bank in the United States, cannot pay using EFW or EFTPS. These corporations will need to pay using checks or money orders. The following must be written on all checks or money orders submitted:

- The Employer Identification Number (EIN),
- The type of tax return,
- The tax year to which the payment applies.

The check or money order should be made payable to "United States Treasury".

Electronic Federal Tax Payment System (EFTPS)

Balances due and estimated taxes can be paid year round using the Electronic Federal Tax Payment System (EFTPS). Taxpayers enroll in EFTPS-Online via an official government site on the Internet, using a user-friendly Web interface. After enrollment, taxpayers receive a confirmation package by mail with instructions. For more information on electronic deposit options, visit <u>Electronic Payment Options Home Page</u> and click on "Electronic Federal Tax Payment System".

Domestic corporations must deposit all income tax payments using the Electronic Federal Tax Payment System (EFTPS). If the corporation expects to have a net operating loss carryback, the

corporation can reduce the amount to be deposited to the extent of the overpayment resulting from the carryback, provided all other prior year tax liabilities have been fully paid and Form 1138, Extension of Time for Payment of Taxes by a Corporation Expecting a Net Operating Loss Carryback, is filed with Form 7004.

Foreign corporations who maintain an office or place of business in the United States should pay their tax as described above for domestic corporations.

If your return is rejected, the time to make a timely payment has lapsed and you still need to make a payment, we strongly encourage you to make a Federal Tax Deposit through the Electronic Federal Tax Payment System (EFTPS). All business taxpayers are authorized to use EFTPS. If you would like to enroll in the EFTPS by phone, you may call 1-800-555-4477 or visit the EFTPS link on the IRS website.

Return to Table of Contents

Special Instructions When Copies of Original Forms are Required

Pay special attention when instructions call for processing a form prior to filing the electronic return. For example, instructions may indicate that Form 4466, *Corporation Application for Quick Refund of Overpayment of Estimated Tax*, should be filed prior to filing the return in order to receive a quick refund. In such circumstances, the taxpayer should paper file Form 4466 with the appropriate IRS Submission Processing Center. A copy of Form 4466 should be attached to the electronic return, for informational purposes, but this electronic version of Form 4466 will not be processed.

There are other forms that may fall in this category. When paper forms are required to be filed prior to the filing of a return, and electronic copies of such forms are attached to electronic returns, MeF will keep copies of these forms for informational purposes only.

Submitting the Electronic Return to the IRS

An ERO must originate the electronic submission of a return as soon as possible after it is signed by an authorized tax return signer of the entity type, corporation, partnership, or exempt organization, the ERO and the paid preparer, as applicable.

An ERO must ensure that stockpiling of returns does not occur. Stockpiling refers to collecting returns either from taxpayers or from another Authorized IRS *e-file* Provider prior to official acceptance by IRS *e-file*. After official acceptance to participate in IRS *e-file*, "stockpiling" refers to waiting more than three calendar days to submit the return to the IRS once the ERO has all necessary information for origination. Returns held until the date on which electronic returns may first be transmitted to the IRS are not considered stockpiled.



In order to facilitate the processing of your return, do not password protect or encrypt PDF attachments submitted through MeF.

Record Keeping and Documentation Requirements

Providers must retain the information listed below until the end of the calendar year in which the return was filed, or until nine months after a fiscal year return was filed, whichever is later:

- A copy of signed IRS *e-file Consent to Disclosure* forms for taxpayers who signed using a scanned signature form, (applicable Form 8453);
- A complete copy of the electronic portion of the return that can be readily and accurately converted into an electronic transmission the IRS can process;
- The acknowledgement file for IRS accepted returns and
- The acknowledgement for all extensions.

For any period of time during which the Provider's main office is closed, required records may be retained at the business address of a Responsible Official listed on their *e-file* Application. Providers must make the records available to the IRS upon request.

Forms 8879-A, 8879-B, 8879-C, 8879-EO, 8879-I, 8879-PE, and 8879-S, *Practitioner PIN method of electronically signing the return by the ERO and Taxpayer*, must be retained by the provider and made available to the IRS in the same manner described above. These forms must be retained for three years from the due date of the return, extended due date, or the IRS received date, whichever is later.

Providers may electronically image and store all paper records they are required to retain for IRS *e-file*. This includes signed signature documents as well as any supporting documents not included in the electronic record. The storage system must satisfy the requirements of Revenue Procedure 97-22, Retention of Books and Records. Briefly, the electronic storage system must ensure an accurate and complete transfer of the hard copy to the electronic storage media. All records must be capable of being reproduced with a high degree of legibility and readability, including the signatures of taxpayers and any other necessary signatories, when displayed on a video terminal and when reproduced in hard copy.



Electronic Filers who originate their own returns must retain all information that a taxpayer would retain, including acknowledgements, for the appropriate time period. Generally, it is recommended that taxpayers retain all returns, records and acknowledgements, rejected and accepted, for a period of three years from the due date or extended due date of the return.

Acknowledgements of Transmitted Return Data

The IRS electronically acknowledges the receipt of all transmissions and returns. Each return in a transmission is either accepted or rejected for specific reason(s). Returns which meet the processing criteria are considered "filed" as soon as the return is accepted. Rejected returns that fail to meet processing criteria are considered "not filed." The acknowledgement identifies the source of rejections and provides business rule text that explains why a transmission or return rejected (See Exhibit 3). When MeF business rules are changed, IRS posts the new rules on the Modernized e-File (MeF) Schemas and Business Rules page on the IRS website.

When the MeF system has processed a tax return, it generates an acknowledgement, which provides the return acceptance status, informing the submitter whether the return was accepted or rejected. At the request of the corporation, partnership, tax-exempt organization or excise tax filer, the Provider must provide the date the IRS accepted the electronic return. If the Transmitter provided an electronic postmark for the return, the Provider must also provide that, if requested by the taxpayer. This information is found in the acknowledgement sent to the Transmitter by the IRS.

Acknowledgement Alerts for Form 1120-F

MeF generates "Alerts" for Form 1120-F. Alerts identify return conditions for the transmitter, software developer or taxpayer that do not result in the rejection of the return. Alerts are listed in a table in the Acknowledgement file on an accepted or rejected return.



Caution: If your return is accepted and includes an Alert, do not resubmit that return. The Alert is for your information only. If you attempt to resubmit an Accepted return with the Alert issue(s) corrected, the subsequent return will be rejected as a duplicate.

Transmission Perfection Period

When an electronically transmitted business return is rejected, there is a **10-day Transmission Perfection Period** to perfect that return for electronic re-transmission. The perfection period will be 10 days for any business return that is accepted after December 31, 2009. For Forms 7004 and 8868, which are applications for filing extensions, the perfection period is 5 days. Perfection of the business return for electronic re-transmission is generally required when the originally signed return had errors in the XML format or errors that caused the return to fail IRS *e-file* schema validation or business rules.



The Transmission Perfection Period is **NOT** an extension of time to file; it is a period of time to correct errors in the electronic file. The Transmission Perfection Period applies to business returns filed on MeF, regardless of the date filed, due date, or extended due date. The yearly cutover period *does not* extend the 10 day Transmission Perfection Period. "The perfection period is never extended regardless of weekends, holidays or the end of the year cutoff."

When a previously rejected electronic return is "Accepted" by the IRS within the 10-day Transmission Perfection Period, it will be deemed to have been received on the date of the first reject that occurred within that **10-day period**. The 10 days is actually a "look back" period and is determined **as of the date the return is accepted**. IRS looks back 10 days from the date the return is Accepted (or from the Electronic Postmark, if applicable) to determine if there have been any rejects for the same EIN and Tax Period. If there have been one or more rejects within that 10 day look back period, IRS uses the received date on the earliest reject, or the Electronic Postmark, if applicable, of the earliest reject, as the IRS Received Date for the Accepted return to determine timeliness.

Note: The received date is one of the following:

- [1] the electronic postmark (if present),
- [2] the timestamp in A2A receipt or
- [3] the Global Transaction [GTX] Key for IFA transmissions.

The following chart provides examples of how IRS determines received dates. The chart assumes the first rejection occurred on date of transmission, the second rejection occurred on date of retransmission, and acceptance occurred on date of final transmission. It does not matter if the return was transmitted before the due date or after the due date of the return. The 10-day Perfection Period is independent of the timeliness of the return. Downstream processing determines whether a valid extension is on file for the return and whether or not the return is timely filed.

Note: This chart reflects the change to **10-day** perfection period starting with returns that are accepted after **December 31, 2009**.

	Tax Year End	Due Date	Extension	Electronic Postmark 1st reject	Original Transmission 1st Reject Date	Electronic Postmark 2nd reject	2nd Transmiss ion/ Reject Date	Electronic Postmark Accepted Return	Accepted Date/Final Transmission	IRS Received Date
1	12/31/XX	03/15/X1	No	03/09/X1	03/10/X1	03/10/X1	03/12/X1	03/29/X1	03/30/X1	03/29/X1
2	12/31/XX	03/15/X1	No	03/09/X1	03/10/X1	03/10/X1	03/12/X1	03/19/X1	03/20/X1	03/09/X1
3	12/31/XX	03/15/X1	No	03/14/X1	03/15/X1	03/23/X1	03/24/X1	03/24/X1	03/25/X1	03/14/X1
4	12/31/XX	03/15/X1	No	03/09/X1	03/10/X1	03/15/X1	03/15/X1	04/03/X1	04/04/X1	04/03/X1
5	12/31/XX	03/15/X1	No	03/09/X1	03/10/X1	03/14/X1	03/15/X1	03/23/X1	03/25/X1	03/14/X1
6	12/31/XX	03/15/X1	Yes 09/15/X1	08/08/X1	08/10/X1	08/10/X1	08/11/X1	09/17/X1	09/18/X1	09/17/X1

7	03/31/XX	06/15/XX	Yes 12/15/XX	08/10/XX	08/10/XX	12/22/XX	12/23/XX	01/09/X1	01/10/X1	01/09/X1
8	03/31/XX	06/15/XX	Yes 12/15/XX	N/A	08/10/XX	N/A	12/23/XX	N/A	12/28/XX	12/23/XX
9	12/31/XX	03/15/X1	Yes 09/15/X1	N/A	N/A	N/A	N/A	09/30/X1	10/01/X1	09/30/X1

How to Determine IRS Received Date:

- 1. **Return accepted on 3/30/X1:** Look back 10 days from Electronic Postmark of the accepted return. There is no rejected return within 10 days of 03/29/X1. IRS Received Date is the Electronic Postmark Date of the accepted return 03/29/X1.
- 2. **Return accepted on 3/20/X1:** Look back to earliest reject within 10 days of Electronic Postmark of accepted return. There is a reject within 10 days of 03/19/X1. IRS Received Date is the Electronic Postmark of the earliest reject within 10 days of the Electronic Postmark of the accepted return 3/09/X1.
- 3. **Return accepted on 3/25/X1:** Look back to earliest reject within 10 days of return being accepted. Electronic postmark of the earliest reject within the 10-day period is 03/14/X1. IRS Received Date is the Electronic Postmark of the earliest reject within 10 days of the Electronic Postmark of the accepted return 03/14/X1.
- 4. **Return accepted on 4/04/X1:** Look back to earliest reject within 10 days of being accepted. There is no reject within 10 days of accepted return. IRS Received Date is the Electronic Postmark Date of the accepted return 04/03/X1.
- 5. **Return accepted on 3/25/X1:** Look back to earliest reject within 10 days of being accepted. IRS Received Date is the Electronic Postmark Date of earliest rejected return with the 10-day perfection period 03/14/X1.
- 6. **Return accepted on 9/18/X1:** Look back to earliest reject within 10 days of Electronic Postmark of accepted return. There is no rejected return within 10 days of 09/17/X1. IRS Received Date is the Electronic Postmark Date of the accepted return 09/17/X1.
- 7. **Return accepted on 1/10/X1:** Look back to earliest reject within 10 days of Electronic Postmark of accepted return. There is no rejected return within 10 days of 01/09/X1. IRS Received Date is the Electronic Postmark Date of the accepted return 01/09/X1.
- 8. **Return accepted on 12/28/XX:** Look back to earliest reject within 10 days of accepted return, there was no Electronic Postmark. There was a rejected return within 10 days of 12/28/XX. IRS Received Date is the date of the earliest reject within 10 days of the accepted return 12/23/XX. Note: there was no Electronic Postmark.
- 9. **Return accepted on 10/01/X1:** There was no previous reject within 10 days of the Electronic Postmark of the accepted return. IRS Received Date is the Electronic Postmark of the accepted return 09/30/X1.

Return to Table of Contents

Rejected e-filed Returns

Notice 2010-13 provides that a taxpayer required to *e-file* can request a waiver from the electronic filing requirement when it cannot meet the electronic filing requirements. Before filing a paper return, corporations, partnerships and tax-exempt organizations required to *e-file* **must**

contact the e-help Desk (1-866-255-0654) to attempt to resolve the rejection conditions. If the rejection conditions cannot be resolved, these taxpayers must receive authorization from the e-help Desk before filing a paper return.

To be considered **timely filed**, the paper return must be postmarked by the later of the due date of the return, including extensions, or 10 calendar days after the date the IRS last gives notification the return was rejected.

Follow the steps below to ensure that the paper return is identified as a rejected electronic return and the taxpayer is given credit for the date of the first rejection within the 10-day transmission perfection period:

- 1. The taxpayer must call the IRS e-help Desk, 1-866-255-0654, to advise that they have not been able to have their return accepted. The e-help Desk will provide an e-Case number to the taxpayer.
- 2. The taxpayer should prepare the paper return and **include the following**:
 - o An explanation of why the paper return is being filed after the due date;
 - o A copy of the reject notification; and
 - o A brief history of actions taken to correct the electronic return.
- 3. Write **in red** at the top of the first page of the paper return **REJECTED ELECTRONIC RETURN** (**DATE**). The date will be the date of first rejection within the 10-day transmission perfection timeframe.
- 4. The paper return must be signed by the taxpayer. The PIN that was used on the electronically filed return that was rejected may not be used as the signature on the paper return.

If the return is rejected, it is recommended that the following documents are retained:

- A copy of the **Submission Receipt** received from IRS (Transmitter),
- A copy of the rejected **Transmission File** (Transmitter),
- A copy of the rejected **Acknowledgement** (Everyone).

Resubmission of Rejected Applications for Filing Extensions

If the IRS rejects the application for a filing extension request, and the reason for the rejection cannot be corrected and retransmitted, the Provider must take reasonable steps to inform the taxpayer of the rejection within 24 hours of receiving the acknowledgement. When the Provider advises the taxpayer that the extension has not been accepted, they must provide the taxpayer with the Business Rule explanation. (See Exhibit 3).

- If the electronic application for a filing extension can be retransmitted, it must be filed by the later of the due date of the return, or 5 calendar days after the date the Service gives notification the application for extension is rejected.
- If the electronic application for a filing extension cannot be accepted for processing electronically, the taxpayer must file a **paper** application for a filing extension. In order for the **paper** application for a filing extension to be considered timely, it must be filed by the later of the due date of the filing extension, or 5 calendar days after the date the

IRS gives notification the filing extension is rejected. The **paper** application for a filing extension should include an explanation of why it is being filed after the due date and include a copy of the electronic rejection notification.

Integrating Data/Elections into Your Return

When filing a return on paper, all supporting data, transactional data, elections, disclosure statements and other items can be prepared in a variety of software packages and attached as documents to the paper return. When e-filing a return, these documents must be integrated and included in the electronic return. This section discusses how to handle these attachments in your electronic return. Complete instructions for all forms and potential attachments are contained in this Publication and are available on the IRS website on the Modernized e-File (MeF) User Guides & Publications page.

Note: When e-filing a tax return, it is critical to select tax preparation software that will meet all of your tax return needs and properly support all forms and schedules required to file. IRS does not require software developers to support all forms, and software developers will create software based on the anticipated needs of their clients. The test scenarios created by IRS do not include all forms or schedules that can be part of an actual return. You should check with your software developer on the availability of the forms/schedules you need to *e-file*.

Special Instructions for Consolidated Returns

MeF requires tax preparation software approved for electronic filing to use IRS forms for reporting data for each subsidiary return. In addition to the consolidated return, tax preparation software approved for electronic filing must allow taxpayers to create a separate "stacked return" for the parent and each subsidiary return. Tax preparation software must allow taxpayers to report Eliminations and Adjustments as a separate "stacked return". Tax preparation software may also allow taxpayers to use spreadsheets for the internal review of the return, but IRS requires all subsidiary data to be formatted, transmitted and viewed by IRS as "stacked returns".

MeF requires supporting data to be included in tax preparation software, see example provided below, or attached as scanned PDF files. IRS has reviewed all of the forms that may be attached as well as the instructions relevant to those forms, and identified every instance in which taxpayers are required to attach supporting data. IRS provided structured formats to Software Developers or provided instructions to enter supporting data as PDF files in instances where IRS has not defined a format.

When IRS has defined structured formats, Software Developers are required to use these formats for developing tax preparation software approved by IRS for electronic filing. It is the responsibility of Software Developers to provide appropriate instructions for taxpayers to enter supporting data to meet the IRS guidelines. Most Software Developers will allow taxpayers to import/export data from other sources. Taxpayers are encouraged to discuss available options with their software developer early to determine how to prepare supporting data for their electronic return.

When submitting a consolidated return, the **software must provide the detail for each entity at the entity level** and then roll that data up to the consolidated return. At a minimum, this roll-up information must be provided on any line where the form requires a statement or schedule to be attached, e.g., Form 1120, Line 10, Other Income (attach schedule); Line 26, Other Deductions (attach schedule), etc.). However, there are forms and schedules that are transactional or informational in nature and cannot be mathematically consolidated or reported on the consolidated return. The transactional data flows to the consolidated return via a different form or schedule and the informational data is simply attached to the consolidated return. For example, the Form 6252, Installment Sale Income, results for each transaction, flow to the Form 4797, Sales of Business Property, and subsequently, the data on the Form 4797 flows to the consolidated return. The Form 8883, Asset Allocation Statement, provides informational data only and does not flow to any other schedule, form or a consolidated return.

Below is an example based on the data provided in <u>Publication 4162</u>, ATS Scenario 2, which is a consolidated return.

Attachment 1, F1120, line 10, Other Income (ItemizedOtherIncomeSchedule)						
Consolidated		Hide 'N Seek	The Greek	Acme Food		
Schedules	TOTAL	Foods, Inc.	Playhouse	Corp.		
Sales	217,441	208,671		8,770		
Exchange Gain/Loss						
Realized	-2,321,468	-2,229,104		-92,364		
Partnership						
Income/Loss	50,559,438	-59,869	220,747	50,398,560		
Miscellaneous						
Income	149,354	156,146		-6,792		
Interco Consulting						
Fees	1,448,935	1,448,935				
TOTAL	50,053,700	-475,221	220,747	50,308,174		

The first subsidiary (Hide 'N Seek Foods, Inc) will provide the following data on the *ItemizedOtherIncomeSchedule*:

Corporation	Corporation EIN	Other Income Type	Other Income
Name			Amount
Hide 'N Seek	11-0000002	Sales	208,671
Foods, Inc.			
Hide 'N Seek	11-0000002	Exchange Gain/Loss	-2,229,104
Foods, Inc.		realized	
Hide 'N Seek	11-0000002	Partnership Income/Loss	-59,869
Foods, Inc.			
Hide 'N Seek	11-0000002	Miscellaneous Income	156,146
Foods, Inc.			
Hide 'N Seek	11-0000002	Interco Consulting Fees	1,448,935
Foods, Inc.			
Hide 'N Seek	11-0000002	Total	-475,221
Foods, Inc.			

The second subsidiary (The Greek Playhouse) will provide the following data on the *ItemizedOtherIncomeSchedule:*

Corporation Name	Corporation EIN	Other Income Type	Other Income Amount
The Greek Playhouse	11-0000012	Partnership Income/Loss	220,747
The Greek	11-0000012	Total	220,747
Playhouse			

The third subsidiary (Acme Food Corp) will provide the following data on the *ItemizedOtherIncomeSchedule*:

Corporation Name	Corporation EIN	Other Income Type	Other Income Amount
Acme Food Corp	11-0000013	Sales	8,770
Acme Food Corp	11-0000013	Exchange Gain/Loss realized	-92,364
Acme Food Corp.	11-0000013	Partnership Income/Loss	50,398,560
Acme Food Corp.	11-0000013	Miscellaneous Income	-6,792
Acme Food Corp	11-0000013	Total	50,308,174

The consolidated return should have an attachment for Other Income and the following data must be provided in one of the following formats:

 $\label{lem:comeschedule} \textbf{Format 1} - \textbf{The } \textit{ItemizedOtherIncomeSchedule} \ \ \textbf{for the consolidated return contains a roll-up of the detail for each entity.}$

Corporation Name	Corporation EIN	Other Income Type	Other Income Amount
Hide 'N Seek	11-0000002	Sales	208,671
Foods, Inc.			
Hide 'N Seek	11-0000002	Exchange Gain/Loss	-2,229,104
Foods, Inc.		realized	
Hide 'N Seek	11-0000002	Partnership Income/Loss	-59,869
Foods, Inc.			
Hide 'N Seek	11-0000002	Miscellaneous Income	156,146
Foods, Inc.			
Hide 'N Seek	11-0000002	Interco Consulting Fees	1,448,935
Foods, Inc.		_	
The Greek	11-0000012	Partnership Income/Loss	220,747
Playhouse			
Acme Food	11-0000013	Sales	8,770
Corp			

Acme Food	11-0000013	Exchange Gain/Loss	-92,364
Corp		realized	
Acme Food	11-0000013	Partnership Income/Loss	50,398,560
Corp.			
Acme Food	11-0000013	Miscellaneous Income	-6,792
Corp.			
Hide 'N Seek	11-0000002	Total	50,053,700
Foods, Inc.			

Note: Dependencies should be attached at the entity level and also rolled up to the consolidated return.

Format 2 - The *ItemizedOtherIncomeSchedule* for the consolidated return contains a roll-up of the total from each entity.

Corporation Name	Corporation EIN	Other Income Type	Other Income Amount
Hide 'N Seek Foods, Inc.	11-0000002	Total Other Income	-475,221
The Greek Playhouse	11-0000012	Total Other Income	220,747
Acme Food Corp	11-0000013	Total Other Income	50,308,174
Hide 'N Seek Foods, Inc.	11-0000002	Total Other Income	50,053,700

Note: Dependencies should be attached at the entity level and also rolled up to the consolidated return.

Format 3 - The *ItemizedOtherIncomeSchedule* for the consolidated return contains a total of all subsidiaries by category.

Corporation	Corporation EIN	Other Income Type	Other Income
Name			Amount
Hide 'N Seek	11-0000002	Sales	217,441
Foods, Inc.			
Hide 'N Seek	11-0000002	Exchange Gain/Loss	-2,321,468
Foods, Inc.		realized	
Hide 'N Seek	11-0000002	Partnership Income/Loss	50,559,438
Foods, Inc.			
Hide 'N Seek	11-0000002	Miscellaneous Income	149,354
Foods, Inc.			
Hide 'N Seek	11-0000002	Interco Consulting Fees	1,448,935
Foods, Inc.			

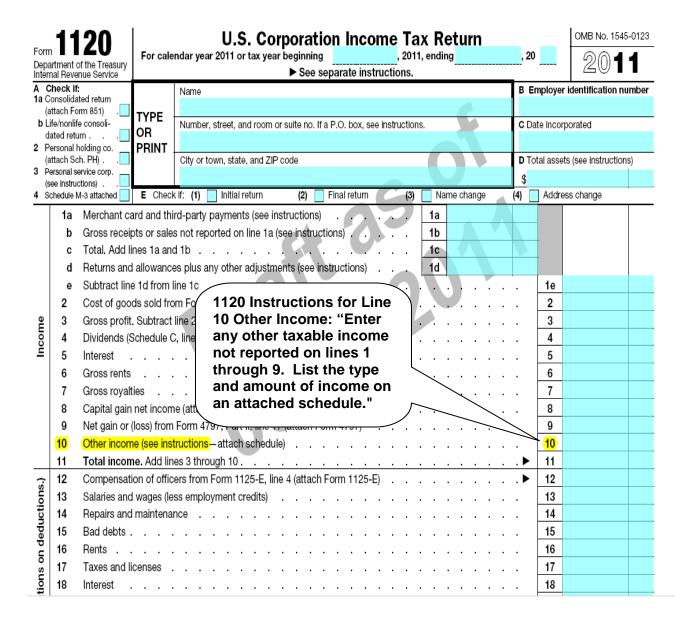
Note: Dependencies should be attached at the entity level and also rolled up to the consolidated return.

Preparing Supporting Data Required by IRS Forms or Form Instructions

MeF uses a rigid structure that must be used to create most supporting data. This structure is necessary to ensure tax preparation software creates supporting data that can be transmitted to and viewed by IRS systems. We have reviewed all MeF forms and instructions to identify every instance in which supporting data might be required. The XML schemas available in MeF define formats that must be used to report the supporting data. In cases where we have specifically provided guidance, supporting data may be attached to the electronic return as a PDF file. Most software developers allow Providers the ability to import/export data from other sources. Providers should discuss options for importing supporting data created in other formats into the tax preparation software. It is the software developer's responsibility to provide taxpayers with appropriate instructions to enter supporting data that meets IRS guidelines. The following examples will assist Providers in understanding how to prepare supporting data for electronic returns when required by form or form instructions. The examples below reflect specific forms, but the same guidelines for attaching supporting data apply to all form types filed electronically.

Example 1 – Supporting data required by IRS forms

IRS publishes specific formats that software developers must use for this type of supporting data. In the example below, taxpayers **must include** (either by entering or importing) **data f**or the required "type" and "amount of income" as indicated in tax preparation software instructions.



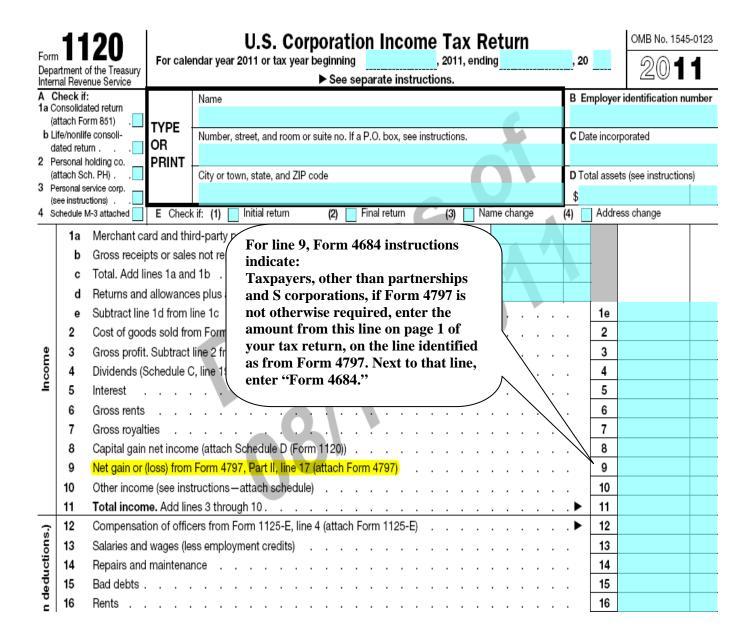
Example 2 – Supporting data required by IRS form instructions.

IRS publishes specific formats that tax preparation software must use for supporting data required by form instructions. In the example below, taxpayers **must include** (either by entering or importing) **required data** for "description of property" and "depreciation method" as indicated by tax preparation software instructions.

Form	Depreciation and Amortization (Including Information on Listed Property)		C	20 11			
	ment of the Treasury Il Revenue Service (99))9) ► See separate instructions. ► Attach to your tax return.			Attachment Sequence No. 179		
Name	e(s) shown on return		Business or activ	vity to which this form relates		Identi	ifying number
Pa			ain Property Under Se property, complete Par		ete Part I.		
1	Maximum amou	nt (see instructions)				1	
2	Total cost of sec	ction 179 property p	laced in service (see instru	ictions)		2	
3	Threshold cost of	of section 179 prope	erty before reduction in lim	itation (see instructions)		3	
4	Reduction in lim	itation. Subtract line	3 from line 2. If zero or le	ss, enter -0		4	
5			ract line 4 from line 1. If	zero or less, enter -0	If married filing		
	separately, see i	instructions				5	
6	(a) Description of property	Form 4562 Instru	ections for line	(c) Elected cost		
			15 states: "Attach				
			sheet showing:	a d separate			
7		Enter the amount f	"Description me	ethod vou elect			
8		st of section 179 pr	that excludes the			8	
9	Tentative deduc	tion. Enter the sma	MACRS or the A			9	
10	Carryover of disa	allowed deduction t	Recovery System			10	
11		limitation. Enter the s			(see instructions)	11	
12	Section 179 exp	ense deduction. Ad	a lines 9 and 10, but do no	राखा चााां छ ।	<u> </u>	12	
13			o 2012. Add lines 9 and 10		3		
			for listed property. Instead				
			ance and Other Deprec			See i	nstructions.)
14			qualified property (other	1 1 77	placeo service		
	,	ear (see instructions				14	
15	Property subject	t to section 168(f)(1)	election			15	
16	Other depreciati	ion (including ACRS)				16	

Example 3 – Supporting data required as another IRS form

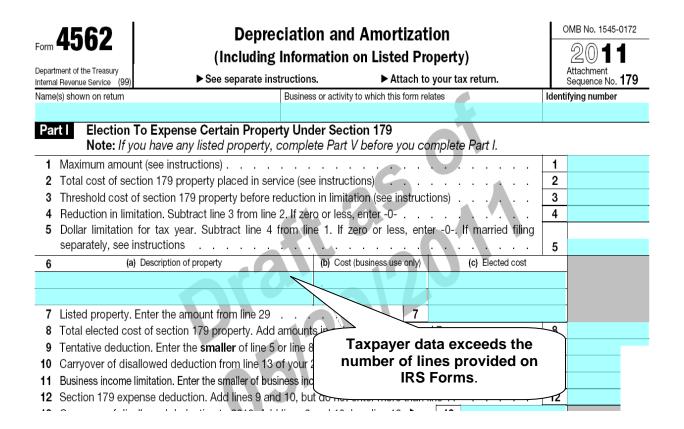
In the following example, form instructions require the taxpayer to attach another IRS form or statement as supporting data. **Form 1120, Line 9 requires supporting data** to be provided using IRS Form 4797 or Form 4684; failure to use the required IRS form will cause the electronic return to reject.



Example 4 – Supporting data required for tables on IRS forms.

When **required data exceeds the number of lines provided** on IRS forms, tax preparation software will allow the taxpayer to continue to enter all necessary data instead of creating an attachment. When the electronic data is transmitted and processed, the data will be displayed as "repeating data" by MeF systems.

Note: Large Taxpayers required to *e-file* should refer to the *e-file* for Large Business and International (LB&I) page on the IRS website for additional information regarding transactional data. Go to Directions for Corporations to e-file, Tax Year 2011.



Return to Table of Contents

General Dependency

The General Dependency was created to allow for the submission of information that is not specified in a predefined schema. For tax years 2009 and forward, there are three General Dependencies available:

- "GeneralDependency", available for Forms 1120, 1065 and 1065-B, is attached at the return level and allows for an explanation of up to 1,000,000 characters (e-file type is "LongExplanationType").
- "GeneralDependencyMedium", available for Forms 1120-F, 1120S, 720, 2249 and 8849, is attached at the return level and allows for an explanation of up to 100,000 characters (e-file type is "MediumExplanationType").
- "GeneralDependencySmall" is attached at the form or schedule level and allows for an explanation of up to 5,000 characters (e-file type is "TextType" with maximum length 5,000 characters). The "General DependencySmall" is available for:

Form 4136
Form 4562
Form 4684
Form 5471
Form 5713
Form 6765
Form 8586
Form 8834
Form 8865
Form 8886

Attach statements submitted as PDFs at the top-level return unless there is a reason they need to be attached to the form level of the General Dependency schemas. Refer to <u>Frequently Asked Questions for Large and Mid-Size Corporations</u> for examples of when to use the General Dependencies.

The Element "SpecialConditionDescription"

We added the element "SpecialConditionDescription" to all MeF parent forms for use in situations that may affect e-filing during the processing year without having to update schemas with specific literals. Such situations might include, but are not limited to, natural disasters, changes due to late legislation, recent Revenue Procedures, etc. MeF will post information to the "Known Issues and Solutions" file on IRS.gov when the "SpecialConditionDescription" may be used. A separate "Known Issues and Solutions" file is available for each tax year. These files are located by tax year on the schema page for the specific forms.

Creating Elections Required by Forms or Form Instructions

IRS has reviewed all forms and form instructions to identify situations which require taxpayers to attach supporting data. Many of these requirements relate to elections. When an election is required by IRS forms or form instructions, IRS provides specific XML formats for each election that must be used by software developers for developing tax preparation software approved for electronic filing. Providers must use the defined format to enter data for these elections. The examples below are samples of elections required by form instructions.

Form 1120 Instructions	Dual Consolidated Losses Statement
Form 8697 Instructions	De Minimis Exception Election
Form 4562 Instructions	Election Not to Claim Special Depreciation Allowance

Creating Elections/Disclosure Statements Required by Regulations or Publications

MeF requires all disclosure statements and elections to be included in tax preparation software and transmitted to the IRS in one transmission file.

IRS reviews most regulations and publications to identify instances where corporations, partnerships and tax-exempt organizations can make elections. To allow companies to add additional information on their return, IRS created a "General Dependency" schema. The General Dependency has a defined format and should be used by the taxpayers to report most disclosure statements and elections required by regulations or IRS publications. The General Dependency schema format is provided to software developers for use with their tax preparation software, and developers should provide instructions for completing this schema to its software users. The General Dependency schema has the following data elements:

- 1. **Form Line or Instructions Reference** (optional) This field should be completed when the election is being made based on information on IRS forms or form instructions and IRS has not defined a format. As discussed above, in most instances IRS has defined a format for these elections.
- 2. **Regulation Reference** (optional) This field should be used to identify information for elections made based on information contained in Regulations or Publications.
- 3. **Description** (optional) This field should be used to enter a brief explanation of the election.
- 4. **Attachment Information** (optional) This field allows Providers to include stream data (up to 1,000,000 characters).



IRS will allow all elections and/or disclosure statements with "columnar data" to be attached in PDF format.

Example 1 – Creating Elections and/or Disclosure Statements That Do Not Contain Columnar Data

Election and/or disclosure statement data that does not contain columnar data must be reported using the General Dependency schema included in tax preparation software.

Regulation Reference	Description
IRC Section 172(b) (3)	Election to Forego Net Operating Loss Carryback

Pursuant to IRC Sec. 172(b) (3), taxpayer hereby elects to relinquish the entire carryback period with respect to the net operating loss incurred in this tax year ended.

Example 2 – Creating Elections and/or Disclosure Statements That Apply to Multiple Subsidiaries

Election and/or disclosure statement data that applies to multiple subsidiaries and does not contain columnar data must be reported using the General Dependency schema included in tax preparation software.

Regulation Reference	Description
IRC Section 172(b) (3)	Election to Forego Net Operating Loss Carryback

Pursuant to IRC Sec. 172(b)(3), taxpayer hereby elects to relinquish the entire carryback period with respect to the net operating loss incurred in this tax year ended for the following subsidiaries:

ABC Corporation CDE Corporation EFG Corporation

Example 3 – Creating Elections and/or Disclosure Statements That Contain Columnar Data

Elections and/or disclosure statements that require columnar data may be attached to the electronic return in PDF format. Create separate PDF files for each election and disclosure statement. Use the number of the Code Section or Regulation to create the name of the PDF file and description.

Regulation Reference	Description
IRS Section 195(b)	Election to Amortize Start-Up Expenditures

Taxpayer Name: ABC Corporation Taxpayer ID Number: 10-0000002 Year-end: December 31, 2011 In accordance with IRC Sec. 195, taxpayer hereby elects to amortize all start-up expenditures over a period of XX months beginning with July XX, 200X, the month that the corporation's active trade or business began (or was acquired). The trade or business of the taxpayer to which this election relates is XXXXXXX.

The start-up expense incurred is:

Description of Start-Up Expense | Date | Incurred Amount

Preparing Elections and/or Disclosure Statements That Require Supporting Data

Some elections and/or disclosure statements require supporting data that cannot be entered into a General Dependency schema. IRS allows this type of supporting data to be submitted as a PDF file. The actual disclosure statement and/or election must be entered into the required format and only the supporting data may be submitted as a PDF file.

Examples include "Election to Amortize a Bond Premium" or "Election for 100% Dividends Received Deduction".

NOTE: If the data requested requires "columnar format", submit these documents in PDF format until the IRS provides a structure to support columnar format.

We recommend that PDF files be attached at the top-level return unless there are reasons it should be attached at a form level or to the GeneralDependency schema.

IRS Chief Counsel has provided guidance in <u>T.D. 9264</u> and <u>T.D. 9300</u> that allows corporations to retain supporting documentation in their offices rather than providing such documentation to IRS in a return. Please review these Treasury Decisions for full information.

Electronic Postmark

A Transmitter may provide an electronic postmark to taxpayers who file tax returns and extensions of time to file tax returns through an ERO or through an Online Provider (Online Filing). The Transmitter creates the electronic postmark bearing the date and time, in the Transmitter's time zone, that the return is received at the Transmitter's host computer. Adjust the electronic postmark to the time zone where the taxpayer resides to determine the postmark's actual time.

For example, if the Transmitter provides an electronic postmark with a time in the Pacific Time Zone but the taxpayer resides in the Eastern Time Zone, the taxpayer must add three hours to the postmark time to determine the actual postmark time (Eastern Time Zone).

Conversely, if the Transmitter provides an electronic postmark with a time in the Eastern Time Zone but the taxpayer resides in the Pacific Time Zone, the taxpayer must subtract three hours to the postmark time to determine the actual postmark time (Pacific Time Zone).

If an electronic postmark is created on or before a prescribed deadline for filing but the return is received by the IRS after the prescribed filing deadline, the return will be treated as filed on the electronic postmark date if received within two (2) days of the electronic postmark. For a return to be treated as filed on the electronic postmark date, all requirements for signing the return must be met. If a return is rejected, a corrected return must be filed in accordance with the rules for timely filing corrected returns after rejection of an electronic return.

A Transmitter is authorized to provide an electronic postmark if the Transmitter:

- Creates an electronic postmark bearing the date and time, in the Transmitter's time zone, the return was received by the Transmitter's host system;
- Provides the electronic postmark to the taxpayer or the ERO no later than when the acknowledgement is made available to the taxpayer in a format that precludes alteration and manipulation of the electronic postmark information;
- Provides the same electronic postmark data to the IRS in the electronic record of the return;
- Upon request, provides taxpayers with an explanation of the electronic postmark and when the IRS treats the electronic postmark as the filing date;
- Refrains from using terms that currently have specific meaning in the postal industry such as "certified" or "registered" and similar terms, and from using "Internal Revenue Service", "IRS" or "Federal" as a definer of the electronic postmark when discussing the electronic postmark, including in all advertising, product packaging, articles, press releases, and other presentations;
- Retains a record of each electronic postmark until the end of the calendar year and provides the record to the IRS upon request or for nine (9) months after the transmission date for fiscal year filers;
- Transmits all tax returns and extensions of time to file that received an electronic postmark to the IRS within two days of receipt from the ERO, or from the taxpayer in the case of Online Filing.

Return to Table of Contents

MeF Routine Maintenance

IRS has established a routine system maintenance window for MeF, generally each Sunday from 1:00 a.m. to 7:00 a.m. Eastern Time (ET). This maintenance may result in intermittent downtime for transmitters. The IRS has established a MeF Internet Filing and MeF Systems Status page, see the Modernized e-File (MeF) Status Page, which provides near-real time notice to Providers of the status of the systems. Providers are encouraged to check the status prior to e-filing their return(s) to ensure there are no system issues.

Ensuring Taxpayer Data Integrity

When IRS receives the transmission file, one of the first steps of processing the electronic return is to count the bytes received. Tax preparation software approved for electronic filing will compute a checksum value and embed the total in the submission file sent to IRS. The MeF system will also compute a checksum value of the submission file.

The MeF system will return the following two XML elements in the submission acknowledgement, whether the submission is accepted or rejected:

- <*EmbeddedCRC32*>
- <*ComputedCRC32*>



The taxpayer/ERO should check the data in the <EmbeddedCRC32> element and the <ComputedCRC32> element to ensure that the size of the file transmitted to the IRS is the same size as the file computed by the IRS. If there is a discrepancy between these two values, it is the responsibility of the ERO to contact the transmitter to see if the file was changed before transmission.

For corporate returns, an Acknowledgment will reflect the **Taxable Income and Total Tax** amounts as shown in the submitted return. If these figures do not reflect what was included on the return you intended to file, you should immediately contact the e-help Desk for assistance at 1-866-255-0654.

MeF Fed/State Program

In partnership with states, the MeF Fed/State Program was developed to allow transmitters to submit state and federal returns electronically.

MeF implemented the Forms 990 and 1120 Fed/State Programs in January 2006 and the 1065/1065-B in January 2007. Currently, the states participating in the 1120/1065 MeF Fed/State programs can be found through the <u>IRS website link to the Federation of Tax Administrations (FTA)</u> site. Once you are on the FTA site, click on the top blue link titled "Technology/E-file" to reach the Snapshots of the State Electronic Commerce Program.

Transmitters sending in both federal and state returns can use either MeF Internet Filing Application (IFA) or Application-to-Application (A2A) transmission channels.

State returns may be linked to a federal return by including the Submission ID of the federal return in the State Manifest or the state return may be sent unlinked (stand-alone). If the state submission is linked to a federal submission (also referred to as a Fed/State return), the IRS will check to see if there is an accepted federal submission under that Submission ID.

A state retrieves its state returns via MeF, and transmitters can retrieve receipts showing that the state has the returns. MeF will accept both federal submissions and state submissions. Each return/extension must be enclosed in a separate submission, but multiple submissions may be contained in a single message.

On linked returns, if there is not an accepted federal return, the IRS will deny the state submission and send an acknowledgement. If there is an accepted federal return under the Submission ID, MeF will perform minimal validation on the state submission, including validation that the state shown in the state manifest is a state that participates in the applicable 990, 1065 or 1120 Fed/State Program. MeF will then pass along to the state what the ERO/Transmitter sends in the State submission. If the ERO/Transmitter does not link the state return to a previously accepted federal return (also referred to a State Standalone return), then MeF will perform minimal validation as described above, including validation that the state allows State Standalone returns. MeF will then pass along to the state the entire state submission sent in by the ERO/taxpayer.

Note: A state return is comprised of both state and a federal portion. The taxpayer provides both components based on state requirements. The only information IRS passes on to the state is what the taxpayer provided. The state generates the acknowledgement for the state return and sends it to the MeF system for the transmitter to retrieve.

In addition, for Forms 990/990-EZ/990-PF, as part of the federal return, a filer can request that a copy of the federal return be provided to one or more participating states. Upon receipt of the request, IRS will validate that the state(s) is participating in the Fed/State program. If it is, then IRS will send a redacted copy of the accepted return to the state agency(s). Items that are always redacted from the state copy include, but are not limited to,

- the PIN or Form 8453-EO,
- the request for the copy and
- payment information included with Form 990-PF.
- In addition, the IRS may redact Schedule B if a state does not require it.

MeF will process the IRS submission and generate an acknowledgement for each submission and copy of IRS Forms 990/990-EZ/990-PF forwarded to a state. If the Federal 990 series return is rejected, however, no copies will be forwarded to the state. A state is responsible for validating each of its state submissions, and for generating a state acknowledgement for each state submission to be returned to the IRS for transmitter retrieval.

Both federal and state returns must be submitted in IRS-approved XML format. Federal returns must conform to valid IRS schema versions. State returns must conform to the return structure specified by IRS, and include elements defined for the specific state data.

Access the corporate and partnership link to the State Master Schema at IRS.gov, on the <u>Modernized e-File (MeF) Schemas and Business Rules</u> page by clicking on the *TIGERS Website* **link**. For more information, contact the State *e-file* Coordinator; a current list of State Coordinators is available on the IRS website at Federal/State *e-file* For Tax Professionals.

Return to Table of Contents

Part IV MeF Information for Specific Forms

Form 7004 - Application for Automatic Extension of Time to File Certain Business Income Tax, Information and Other Returns

All the returns listed on Form 7004 are eligible for an automatic extension of time to file from the due date of the return. The instructions for Form 7004 describe exceptions that apply to foreign corporations without offices or places of business in the United States, foreign and certain domestic corporations and certain partnerships.

The Form 7004 does not extend the time for payment of tax. Refer to the Form 7004 instructions for additional information on payment of tax and balance due.

TY 2011 Form 7004 cannot be e-filed for:

- Name change applications,
- Requests for refunds,
- Applications requesting extension due to change in accounting period unless prior approval has been applied for from IRS or certain conditions have been met. See Publication 538, Accounting Periods and Methods, for further details.
- Applications with Net Operating Loss Carryback. Form 1138 should be sent separately and not with the 7004.
- Applications attaching a Power of Attorney (POA). The POA should be sent separately and not with the 7004.
- Early filed returns, i.e. returns filed before the end of tax period.
- Any condition or requirement, not supported by software that requires the submission of a paper document or form.
- Filing short period extension due to termination of 1120S status.
- Extensions for the following forms:
 - o Form 706-GS(D) (Generation-Skipping Transfer Tax Return for Distributions),
 - Form 8612 (Return of Excise Tax on Undistributed Income of Real Estate Investment Trusts),
 - o Form 8613 (Return of Excise Tax on Undistributed Income of Regulated Investment Companies),
 - o Form 8725 (Excise Tax on Greenmail),
 - o Form 8831 (Excise Taxes on Excess Inclusions of REMIC Residual Interests),
 - o Form 8876 (Excise Tax on Structured Settlement Factoring Transactions).

TY 2011, TY 2010 and TY 2009 Due Dates For Form 7004

Links to the return due date and extended due date tables for TY 2011, 2010 and TY 2009 for Form 7004 are located on the IRS webpage "<u>e-filing Form 7004 (Application for Automatic Extension to File Certain Business Income Tax, Information, and Other Returns)</u>".

Corporate Returns - Forms 1120, 1120-F, 1120S

TY 2011 Forms 1120/1120S/1120-F that cannot be e-filed for:

- Returns with tax periods ending December 31, 2008 or prior,
- Returns covering multiple tax periods,
- Bank Holding Company Tax Act. Election to make installment payments for a portion of the total tax attributable to the Bank Holding Company Tax Act.
- Prompt Assessments.

1120 Family of Forms that cannot be e-filed As a Stand-Alone Return at the Parent Level

Corporations required to *e-file* subsidiary returns for the following forms must file them in XML format. Refer to the link <u>Directions for Corporations to e-file</u>, <u>Tax Year 2011</u> on the <u>e-file for Large Business and International (LB&I)</u> page on the IRS website for additional information.

1120-L	Life Insurance Company
1120-PC	Property and Casualty

If any of the forms listed below are filed as stand-alone returns, i.e. not part of a consolidated return, they must be filed on paper since they are not currently processed on the MeF system. However, if any of the following forms are part of a consolidated return, they may be attached in PDF format. They should be named appropriately and attached to the top-level consolidated return.

1120-C (formerly	Farmer's Cooperative Association
990-C)	
1120-FSC	Foreign Sales Corporations
1120-Н	Homeowners Association
1120-IC-DISC	Interest Charge Domestic International Sales
1120-ND	Nuclear Decommission Trusts
1120-REIT	Real Estate Investment Trust
1120-RIC	Regulated Investment Companies
1120SF	Settlement Funds

The 1120X cannot be e-filed as a stand-alone return. It must be submitted as an attachment to an 1120 return.

1120X	Amended Return

Special Instructions for Form 1120 Section 847, Special Estimated Tax Payments

If a taxpayer is required to make or apply *Special Estimated Tax Payments* (SETPs) under Section 847 in addition to its regular estimated tax payments, the amount should be included in

total estimated tax payments on line 32b. For 2011, the line reference is Schedule J, Part II, line 13. Your software should allow you to enter "Form 8816" or "Section 847 Deduction" and the amount. Making the appropriate entries should assist the IRS in properly accounting for a taxpayer's SETPs and may eliminate the need to correspond with the taxpayer to obtain clarification of the type and amount of payments claimed.

Special Instructions for Form 1120, Line 32f (Credits)

Form 1120 was redesigned for TY 2011 and does not include a line 32f. Credits previously reported on line 32f will be reported on Schedule J, Part II, line 19d. No special instructions are required for this line.

The following instructions apply to TY 2009 and 2010. If a taxpayer has a single credit that is not associated with a line number on Form 1120 and the instructions for Form 1120 do not provide procedures for including the credit on the return, i.e., Form 1120, Section 33 credits, then the credit type and amount should be reported using the "OtherRefundableCreditsSchedule" schema. The credit amount should also be included in part of Line 32f entry amount.

If a taxpayer has one or more credits, the "OtherRefundableCreditsSchedule" schema should also be used to itemize the types of credits and credit amounts, and to provide a sum of the credit amounts itemized. The Regulation reference should also be included. Attach the "OtherRefundableCreditsSchedule" to line 32f.

Special Instructions for Form 8838 When Filed With Form 1120

The signature on Form 1120 extends to all accompanying statements and schedules with the exception of Form 8838, *Consent to Extend the Time to Assess Tax Under Section 367 – Gain Recognition Agreement*. Attach a signed copy of Form 8838 to the Form 1120/1120S/1120-F as a PDF file with the description "Form 8838".

Special Instructions on Form 1120-F when Foreign Investment in Real Property Tax is being claimed

When claiming Foreign Investment in Real Property Tax (FIRPTA) Credit on Line 5i of Form 1120-F, Forms 8288-A and 8805 must be attached to the return. Since these forms are not available as schemas in XML format, attach Forms 8288-A and 8805 to the return as PDFs. In order to pass the business rule, the PDF files must be named and described exactly as stated in the rule.

Form	File Name	Description
8288-A	Form8288-A.pdf	Form 8288-A
Form 8805	Form8805.pdf	Form 8805

1120 Family Return Due Dates

TY 2011 Forms 1120/1120S/1120-F

The return due date and extended due date tables for TY 2011 for each MeF form can be found on IRS.gov at: <u>Due Date Tables</u>.

TY 2010 Forms 1120/1120S/1120-F

The return due date and extended due date tables for TY 2010 for the 1120, 1120S, and 1120-F can be found on IRS.gov at: <u>Due Date Tables</u>.

TY 2009 Forms 1120/1120S/1120-F

The return due date and extended due date tables for TY 2009 for each MeF form can be found on IRS.gov at: Due Date Tables.

1120 Family MeF Accepted Forms and Schedules

TY 2011 Forms 1120/1120S/1120-F

The list of <u>TY 2011 Accepted Forms and Schedules for Forms 1120/1120-F/1120S</u> can be found on IRS.gov

TY 2010 Forms 1120/1120S/1120-F

The list of <u>TY 2010 Accepted Forms and Schedules for Forms 1120/1120S/1120-F</u> can be found on IRS.gov

TY 2009 Forms 1120/1120S/1120-F

The list of <u>TY 2009 Accepted Forms and Schedules for Forms 1120/1120S/1120-F</u> can be found on IRS.gov

Partnership Returns Forms - 1065 and 1065-B

TY 2009, 20010 and 2011 Form 1065/1065-B

Common Trust Fund Returns can now be e-filed for 2009, 2010 and 2011.

1065 Return Due Dates

TY 2011 Forms 1065/1065-B

The return due date and extended due date tables for TY 2011 for the 1065/1065-B can be found on the IRS.gov at <u>Due Date Tables.</u>

TY 2010 Forms 1065/1065-B

The return due date and extended due date tables for TY 2010 for the 1065/1065-B form can be found on IRS.gov website at <u>Due Date Tables</u>.

TY 2009 Forms 1065/1065-B

The return due date and extended due date tables for TY 2009 for the 1065/1065-B can be found on the IRS website at <u>Due Date Tables</u>.

1065/1065-B MeF Accepted Forms and Schedules

TY 2011 Forms 1065/1065-B

The list of <u>TY 2011 Accepted Forms and Schedules for Forms 1065/1065-B</u> can be found on the IRS website.

TY 2010 Forms 1065/1065-B

The list of <u>TY 2010 Accepted Forms and Schedules for the 1065/1065-B</u> can be found on the Current Users Guide and Publications on the IRS website.

TY 2009 Forms 1065/1065-B

The list of <u>TY 2009 Accepted Forms and Schedules for Forms 1065/1065-B</u> can be found on the IRS website.0

Tax-Exempt Organization Returns - Forms 990, 990-EZ, 990-PF, 990-N, 1120-POL and 8868

TY 2011, 2010, 2009 Forms 990 & 990-EZ cannot be e-filed for:

- Name change returns,
- Returns from organizations not recognized as exempt, i.e., application pending, etc.,
- Returns showing a change in accounting period,
- Short period returns, except for short period final returns,
- Early filed returns, i.e., filed before end of tax year, except for final returns.

TY 2011, 2010, 2009 Form 990-PF cannot be e-filed for:

- Returns from organizations not recognized as exempt, for example, application for exemption pending, etc.,
- Foreign private foundations,
- Name change returns,

- "Limited" 990-PFs, i.e., "Limited" 990-PFs are filed by organizations that originally received advance rulings as public charities but were later determined to be private foundations,
- Foundations in 60-month terminations,
- Short period returns, except for short period final returns.

TY 2011, 2010, 2009 Form 990-N (e-Postcard) cannot be e-filed for:

- Returns from organizations not recognized as exempt, for example, application for exemption pending, etc.,
- Returns with attachments,
- Organizations required to file Form 990, Form 990-EZ, Form 990-PF or Form 1120-POL.
- Organizations that are included in a group return,
- Section 509(a) (3) supporting organizations required to file form 990 or form 990-EZ. (**Note:** This filing requirement does not apply to churches, their integrated auxiliaries, and conventions or associations of churches)

TY 2011, 2010, 2009 Form 1120-POL cannot be e-filed for:

- Short period returns, except for short period final returns,
- Name change returns,
- Returns with non-numbered attachments/schedules, unless allowed for an attached form shared with Forms 1120/1120S, for which an IRS format has not been developed.

TY 2011, 2010 Form 8868 cannot be e-filed for:

- Form 8870.
- Form 8868 will not be accepted for TY 2009 extensions in 2012.

TY 2011, 2010, 2009 Form 990-N (e-Postcard)

Small tax-exempt organizations, whose gross receipts are normally \$50,000 or less, are not required to file Form 990, *Return of Organization Exempt from Income Tax*, or Form 990-EZ, *Short Form Return of Organization Exempt from Income Tax*. With the enactment of the Pension Protection Act of 2006 (PPA), these small tax-exempt organizations are required to file Form 990-N, also known as e-Postcard, with the IRS annually. Form 990-N must be filed electronically; it cannot be filed on paper.

File Form 990, 990-EZ or 990-PF in lieu of Form 990-N for the following organizations, even if their gross receipts are normally \$50,000 or less:

- Private foundations required to file Form 990-PF
- Section 509(a) (3) supporting organizations required to file Form 990 or Form 990-EZ.

In addition, the Form 990-N filing requirement does not apply to churches, their integrated auxiliaries, and conventions or associations of churches. Organizations that have not been recognized as tax-exempt, including those with applications pending, must first call Customer Account Services at 1-877-829-5500, a toll-free number, to update their account before filing Form 990-N.



Beginning in 2008, small tax-exempt organizations that previously were not required to file returns may be required to file an annual electronic notice, Form 990-N. This filing requirement applies to tax periods beginning after December 31, 2006. Organizations that do not file the notice will lose their tax-exempt status. The same return due dates apply to Form 990-N as for Form 990 series returns. **Note:** requests for an extension of time to file are not allowed for Form 990-N.

Return to Table of Contents

Application for Extension of Time to File an Exempt Organization Return - Form 8868

Use Form 8868, Application for Extension of Time to File an Exempt Organization Return, to request an extension of time to file.

MeF will now accept all Forms 8868, Part I **and** Part II, with the exception of extensions for Forms 8870, which must be filed in paper format. MeF accepts Forms 8868 Parts I and II from organizations not recognized as exempt (application pending, etc.); extensions for short period returns; extensions for Forms 990-BL and 6069; extensions for group returns; and extensions for composite or consolidated Forms 990-T.

An accepted acknowledgement of the electronic Form 8868 serves as IRS approval of the extension for Form 8868, Part I – *Automatic 3 Month Extension of Time*.

Form 8868, Application of Extension of Time to File an Exempt Organization Return, **Part I**, Automatic 3-Month Extension of Time, does not require a signature unless a payment is submitted with the form. **A signature is always required for Form 8868 Part II**, Additional (Not Automatic) 3-Month Extension of Time. If providing a payment with either Part I or Part II, you may use the Practitioner PIN or the scanned Form 8453-EO method to submit the extension application and payment.

An extension will be rejected if it is not received by the IRS due date of the applicable return.

Note: For purposes of determining timeliness of the extension, the received date is the electronic postmark, if present, or the IRS received date in the GTX Key. To avoid rejecting extensions from filers or transmitters in a different time zone from the IRS system, the time zone differences are taken into consideration.

Forms 990, 990-EZ, 990-PF, 990-N, 990-T, 1120-POL, 4720 and 5227 Return Due Dates

TY 2011

The list of <u>TY 2011 Exempt Organization Return(s) Due Dates</u> for Forms 990, 990-EZ, 990-PF, 990-N, 990-T, 1041-A, 1120-POL, 4720 and 5227 can be found on the IRS website.

TY 2010

The list of <u>TY 2010 Exempt Organization Return(s) Due Dates</u> for Forms 990, 990-EZ, 990-PF, 990-N, 990-T, 1041-A, 1120-POL, 4720 and 5227 can be found on the IRS website.

TY 2009

The list of TY 2009 Exempt Organization Return(s) Due Dates for Forms 990, 990-EZ, 990-PF, 990-N, 990-T, 1041-A, 1120-POL, 4720 and 5227 can be found on the IRS website.

990 Family MeF Accepted Forms and Schedules

TY 2011 Forms 990

The list of <u>TY 2011 Forms and Schedules Attached to Modernized e-File (MeF) Returns</u> can be found on the IRS website.

TY 2010 Forms 990

The list of <u>TY 2010 Forms and Schedules Attached to Modernized e-File (MeF) Returns</u> can be found on the IRS website.

TY 2009 Forms 990

The list of TY 2009 Forms and Schedules for the 990 Family can be found on the IRS website, at Tax Year 2009 Forms and Schedules Attached to Modernized e-File (MeF) Returns.

Excise Tax *e-file* and Compliance (ETEC) - Forms 720, 2290 and 8849

TY 2011 Forms 720, 2290 and 8849 that cannot be e-filed for:

- Form 2290 -- no returns will be accepted for tax periods prior to 2008.
- Form 720 -- no returns will be accepted prior to first quarter 2009.
- **Form 8849** no returns will be accepted prior to 2009.

ETEC Extension Requests:

- Extensions can be requested on Form 2290,
- No extension to file Form 720,

• No extension to file Form 8849.

Return to Table of Contents

Forms 720, 2290 and 8849 Return Due Dates

TY 2011 Forms 720 and 2290

The return due date and extended <u>due date tables for TY 2011 for Forms 720, 2290 and 8849</u> can be found on the IRS website.

TY 2010 Forms 720 and 2290

The return due date and extended <u>due date tables for TY 2010 for Forms 720, 2290 and 8849</u> can be found on the IRS website.

TY 2009 Forms 720 and 2290

The return due date and extended <u>due date tables for TY 2009 for Forms 720, 2290 and 8849</u> can be found on the IRS website.

Note: Form 8849 has various due dates depending on which schedule is being filed. If the Form 8849 is not filed timely, certain claims can be filed on the income tax return using Form 4136, provided the statute of limitations has not expired on the income tax return and the Form 4136 instructions allow the credit.

720, 2290 and 8849 MeF Accepted Forms and Schedules

TY 2011 Forms 720, 2290 and 8849

The list of <u>TY 2011 Accepted Forms and Schedules for Forms 720, 2290 and 8849</u> can be found on the IRS website.

TY 2010 Forms 720, 2290 and 8849

The list of <u>TY 2010 Forms and Schedules for Forms 720, 2290 and 8849</u> can be found on the IRS website.

TY 2009 Forms 720, 2290 and 8849

The list of <u>TY 2009 Accepted Forms and Schedules for Forms 720, 2290 and 8849</u> can be found on the IRS website.

Return to Table of Contents

Part V IRS *e-file* for Large Taxpayers Filing Their Own Corporate Income Tax Return Tax Year 2011/Processing Year 2012

Purpose of Part V

This chapter provides an additional source of information for Large Taxpayers and certain businesses, which choose to electronically file their income tax returns directly with the IRS rather than using an Electronic Return Originator (ERO).

For purposes of electronic filing, the IRS defines a *Large Taxpayer* as a business or other entity with assets of \$10 million or more, or a partnership with more than 100 partners without regard to the asset threshold, which originates the electronic submission of its own return(s).

- These taxpayers may choose to electronically file their own corporate return or use an Authorized IRS *e-file* Provider.
- An Authorized IRS *e-file* Provider is a company or individual that has applied, passed suitability and been accepted by IRS to *e-file* individual or business income tax returns.
- A list of MeF Authorized IRS e-file Providers can be found on the IRS website.

Certain Large Taxpayers and Tax-Exempt Organizations Required to e-file.

- Large Taxpayers who file 250 or more returns ending on or after December 31, 2008, or had total assets of \$ 10 million or more;
- Partnerships with more than 100 partners are required to electronically file their tax return.

"Returns Filed" includes an aggregate of:

- Income tax returns
- Returns under Section 6033
- Information returns
- Excise tax returns
- Employment tax returns

Required e-filing of Forms 990 and 990-PF for certain large tax-exempt organizations:

- Form 990: for tax, years ending on or after December 31, 2006, exempt organizations with \$10 million or more in total assets may be required to e-file if the organization files at least 250 returns in a calendar year, including income, excise, employment tax and information returns. (See He-file for Charities and Non-Profit H).
- **Form 990-PF:** Private foundations and non-exempt charitable trusts are required to file Forms 990-PF electronically regardless of their asset size, if they file at least 250 returns annually.



If you do not meet the Large Taxpayer criteria;

- assets of \$10 million or more,
- a partnership with more than 100 partners without regard to the asset threshold

STOP- you MUST use an Authorized IRS e-file Provider.

Why Certain Large Taxpayers are Required to e-file

On November 13, 2007, the Internal Revenue Service issued final Treasury Regulations, which were announced in <u>Treasury Decision (T.D.) 9363 Internal Revenue Bulletin: 2007-49</u>. These final regulations update and clarify the rules and procedures for corporations and organizations required to file their returns electronically.

The regulations require electronic filing of

- Forms 1120 and 1120S by corporations required to file at least 250 returns during the calendar year, required to file corporate income tax returns and that had total assets of \$10 million or more as shown on Schedule L of their Form 1120 and 1120S, for taxable years ending on or after December 31, 2007.
- The same criterion for the requirement to *e-file* applies to Form 1120-F returns for tax years ending on or after December 31, 2008.
- The regulations also required electronic filing of Form 990-PF, regardless of total assets, by organizations required to file at least 250 returns during the calendar year.

Except as described in the preamble, the final regulations clarify that the electronic filing requirement applies to Forms 1120, 1120S and 1120-F, including amended and superseding returns.

The determination of whether a corporation is required to file at least 250 returns is made by aggregating all returns (regardless of type) that the entity is required to file over the calendar year. Examples include income tax returns, returns required under Section 6033, information returns, excise tax returns and employment tax returns.

How to Meet the Requirement to *e-file*

As a large taxpayer, you must decide if you are going to use an Electronic Return Originator (ERO) or prepare and *e-file* your return yourself.



If you elect to use an ERO, STOP, the following instructions in this section do not pertain to you.

Return to Table of Contents

If you elect to *e-file* your return yourself, you have the following three options from which to choose:

Online Provider - You may transmit through an Online Provider. You prepare and send your corporate return to an Authorized IRS *e-file* Provider. The provider will act as an Online Provider who then transmits your return to IRS. You do NOT need to register and apply as a Large Taxpayer. The Online Provider uses their Electronic Transmitter Identification Number (ETIN) and Electronic Filing Identification Number (EFIN) on your behalf.

Direct Transmission – You transmit your corporate return directly to IRS with no assistance from another entity. You must register and apply as a Large Taxpayer to obtain an ETIN to transmit your return and an EFIN to originate the return.

Third-Party Transmitter – You prepare and send your corporate return to an authorized IRS *e-file* Provider who then transmits your return to IRS. You must register and apply as a Large Taxpayer in order to obtain an EFIN to originate the return.



IMPORTANT! Be sure to verify the transmission methods the software vendor provides through its tax preparation software. For example, if the software vendor is not a Transmitter, then you will have to either transmit your return yourself or find an Online Provider or Third Party Transmitter who can transmit your return for you.

Transmitter Types	How Does It Work?	How Does Return Get to IRS?	Large Taxpayer Needs Their Own EFIN to e-file?	Large Taxpayer Needs Their Own ETIN to e- file?
Online	Large Taxpayer must:	Online Provider	No	No
Provider	 Select an Online Provider Use the Online Provider's software to create their return Notify the Online Provider the return is ready to file Get notification from the Online Provider that the return has been successfully acknowledged by IRS with an Accepted or Rejected status 	transmits the return		

Direct	Large Taxpayer must:	IFA or A2A	Yes	Yes
Transmission	 Register for e-Services 	II A OI AZA	103	100
Tunsinission	 Apply as a Large Taxpayer 			
	Choose the transmission method			
	"MeF Internet"			
	Ensure at least one (two or more)			
	recommended) Responsible			
	Official or Delegated User has the			
	authority to use:			
	o "MeF Internet			
	Transmitter" (IFA)			
	Or			
	o "MeF System Enroller"			
	(A2A)			
	Complete Communications Test			
	 Contact e-help Desk to have ETIN 			
	moved to "Production" status			
	Transmit Return			
	Retrieve Acknowledgement File			
Third-Party	Large Taxpayer must:	Transmission	Yes	No
Transmitter	Register for e-Services	channel is		
	Apply as a Large Taxpayer	determined by		You will be
	Choose the transmission method	Third-Party		assigned and
	"MeF Internet"	Transmitter		receive an
	Select a Third-Party Transmitter			ETIN, but you will not need to
	Provide completed return to Third-			use it.
	Party Transmitter			use it.
	Third-Party must:			
	o Check transmission file			
	format O Transmit return to IRS			
	Transmit return to IRS Retrieve			
	Acknowledgement File			
	and provide notification			
	to the Large Taxpayer that			
	the return has been			
	successfully			
	acknowledged by IRS			
	with an Accepted or			
	Rejected status			

Return to Table of Contents

How to Register and Apply to e-file as a Large Taxpayer



- It is recommended that you complete the e-Services Registration and IRS *e-file* Application process at **least 45 days** before you plan to file your electronic return.
- If you plan to transmit your own return, you should complete the e-Services Registration and IRS *e-file* Application at **least 60 days** prior to filing your return.
- Transmitting your own return requires communications testing to ensure connectivity with IRS.

Registration is a one-time, universal process that authenticates the individual registrant to the IRS through the use of "shared secrets" and enables you to do business electronically with the IRS.

All Responsible Official(s) and Delegated User(s) within your corporation who will be responsible for e-filing your corporate return and/or creating or maintaining your corporate IRS *e-file* Application will need to individually register with e-Services.

The Responsible Official is not required to be a Corporate Officer or a Principal of the Firm.

Register with e-Services

To register, select the "Not Yet Registered or Confirmed?" link at <u>e-services - Online Tools for Tax Professionals</u> or follow the instructions below:

- 1. Go to IRS.gov; select the "Tax Professionals" tab.
- 2. Select the "<u>e-Services for Tax Pros</u>" link on the left hand side under Tax Professionals Topics.
- 3. Select "Registration Services" next to "Not Yet Registered or Confirmed?"
- 4. Click on the "*Registration*" link and follow the instructions. Pay particular attention on how to construct your Username and Password. You will need to safely record the
 - Username,
 - password,
 - password recovery question/answer and
 - the self-selected five-digit Personal Identification Number (PIN) which will represent your electronic signature.

This PIN is used to sign your corporation's IRS *e-file* Application. The PIN is also needed to sign the application when updates are made. Specific instructions and screen shots of the registration process are available <u>at IRS e-Services IRS *e-file* Application</u> Process for Large Corporations Required to *e-file*.

If you are experiencing problems as you complete your e-Services Registration, contact the IRS e-help Desk at 1-866-255-0654 for assistance.

5. Once successfully registered online, the IRS will mail a confirmation code to the official address of record.



- You will have **28** days from the initial registration to access e-Services and input your confirmation number to successfully complete your registration.
- You **must** perform this step to complete the registration process.

The e-Services password will expire every 180 days. You will receive screen notices within 15 days of expiration and an e-mail within 10 days of expiration. If you do not access e-Services on a regular basis, you should set a reminder to access e-Services and update your password.

Information Needed to Register:

The following information is required to register. The IRS does not store this information in the application or with your corporation's records. It is only used to verify your identity and allow you to continue registration with e-Services.

- Legal name (verified with IRS & SSA records)
- Social Security Number (verified with SSA records)
- Date of birth (verified with SSA records)
- Telephone number
- E-mail address- If you do not provide your e-mail address, you will not receive a reminder regarding your password expiration.
- Adjusted Gross Income (AGI) from either your current year or prior year filed tax return (verified from IRS records)
- Username, Password and PIN
 - Select your preferred username.
 - o Read the rules for selecting your username, Password and PIN.
 - o Select your password and PIN.
 - o Read the helpful hints on selecting a secure, unique password and PIN.
 - o If your password has expired, you have forgotten or lost your password, go to Expired, Forgotten or Lost Password or PIN
- Reminder question to recover a forgotten username
- Home mailing address (verified from IRS records). If you have moved since you last transacted with the IRS, please update your information when registering.

If you wish to review the instructions and the screens for registration, access <u>IRS e-Services</u> <u>Registration Process</u> for Large and Mid-Size Corporations on the IRS website.

Now that you have successfully registered, you are ready to create your corporation's IRS *e-file* Application.

Apply to e-file

First, determine who will perform certain functions for your corporation and gather the necessary information required to complete the application. Determine:

- Who will be your Responsible Official(s). Up to five are allowed; the IRS recommends that you have at least **two** for back-up purposes and the authorities they will have,
- Who will be your Delegated Users and what authorities they will have,
- What form(s) you will *e-file*,
- How you will transmit your return, covered in a later section.

Below are definitions that will help you to determine who will act as Responsible Officials and Delegated Users.

Responsible Official:

- An individual with responsibility for and authority over your *e-file* operation.
- An individual who is the first point of contact with the IRS and has the authority to create, revise and sign your IRS *e-file* Application.
- An individual who is responsible for ensuring that your corporation adheres to the provisions of all publications and notices governing IRS *e-file*. If one individual cannot fulfill these responsibilities, up to four additional Responsible Officials may be identified for a total of five.
- An individual who is a U.S. citizen or legal resident alien (lawful permanent resident) and has attained the age of 18 as of the date of the application.

You will need the following information for each Responsible Official you want to add to your corporation's IRS *e-file* Application:

- Name.
- Social Security Number,
- Position Title,
- Date of Birth and
- e-mail Address.

Delegated User

A Delegated User is an individual within your firm/organization, other than a Responsible Official, who is an employee, partner, or other member of the firm/organization or who has a business relationship with the firm/organization.

The information you will need for each Delegated User you want to add to your corporation's IRS *e-file* Application includes:

- Name,
- Social Security Number,
- Title, and
- E-mail address.

You are able to modify what "authorities" the Responsible Official(s) and Delegated User(s) have. The Responsible Official that creates the corporation's IRS *e-file* Application can authorize any or all of the following permissions for <u>either</u> Responsible Officials or Delegated Users.

Authority to:

- View the corporation's IRS *e-file* Application Information,
- Update the corporation's IRS *e-file* Application Information,
- Sign and submit the corporation's revised IRS *e-file* Application,
- Add, delete or change Responsible Officials,
- Be designated as the corporation's MeF Internet Transmitter (Internet Filing Application (IFA) is the primary method for Large Taxpayers) or;
- Be designated as the corporation's MeF System Enroller (Application-to-Application (A2A) limited usage).



It is important that Responsible Officials and/or Delegated Users and their authorities be deleted from the IRS *e-file* Application when they are no longer associated with the Large Taxpayer or when their position within the firm no longer warrants one or more authorities.

There are two distinct differences in creating an IRS *e-file* Application as a Large Taxpayer versus an individual/firm who is in the business of preparing and/or transmitting tax returns for profit.

- 1. Suitability checks are **NOT** performed on the Responsible Officials of Large Taxpayers.
- 2. You will be assigned **BOTH** an Electronic Filing Identification Number (EFIN) and an Electronic Transmitter Identification Number (ETIN) on the completion of your IRS *e-file* Application.

It is important to become familiar with the rules and requirements for participation in IRS *e-file* Program by reading the applicable IRS *e-file* documents. Publications and other information about IRS *e-file* and related topics, including state filing information, can be found on the IRS website at IRS.gov. Links too many of the publications are included in a later section of this document.

Specific instructions along with a page-by-page preview of the *e-file* application process can be found at IRS e-Services IRS *e-file* Application Process for Large Corporations Required to *e-file*.



If you are experiencing problems as you complete your IRS *e-file* Application, contact the IRS *e-help* Desk at 1-866-255-0654 for assistance.

As a reminder, when you are in e-Services, you are in a secure environment. **DO NOT** use your browser "back" or "forward" arrows! Use the navigation buttons on the screens for "next" or "previous".

What is Different in Preparing Returns to *e-file*

Most corporations have been using software to prepare their returns for years. With the requirement to *e-file*, the challenge is to integrate all of the supporting data, transactional data, elections, disclosure statements and other items with your return. These documents can be prepared in a variety of software packages; with paper filing, you would just attach the document to your return. This section discusses how to handle these attachments. Additional information may be found in Part III and IV.

IRS requires all tax preparation software used for preparing electronic returns to pass the requirements for MeF Assurance Testing (ATS). IRS approved software must be used to prepare returns.



IRS does not require software vendors to support all forms. They are allowed to develop their tax preparation software based on the needs of their clients. You should ensure that your software vendor supports all of the forms/schedules, i.e. amended and short year return capabilities; you may need to *e-file* your return. Generally, waivers are not granted for software limitations.

Traditional Paper Filing Process

When taxpayers prepare paper consolidated corporate income tax returns, spreadsheets are commonly used to report the required data for each subsidiary. These spreadsheets are commonly attached to report subsidiary data on Form 1120, other attached IRS forms such as Form 4562, and for supporting data, i.e., other income statement. These spreadsheets are attached to the consolidated return and mailed to IRS.

Taxpayers use tax preparation software to prepare most of their paper corporate income tax return but may also use other formats (Word, Excel, etc) to prepare supporting data. The documents containing supporting data are then attached to the portion of the return prepared by tax preparation software and mailed to IRS.

MeF Filing Process

MeF requires tax software approved for electronic filing to use IRS forms for reporting data for each subsidiary return. IRS provides all the business rules and XML schema requirements for each form, schedule and attachment. Generally, if a schema is provided for a specific form, the data must be submitted in the XML format provided. See the current listing 2011 Summary Chart of Filing Directions for use by Taxpayers Required to e-file, Listed by Form Number for specifics. MeF requires supporting data to be included in tax preparation software or attached as PDF files. Statements with "columnar data" may be attached in PDF format.

Consolidated Returns

In addition to the parent return, tax software approved for electronic filing should allow taxpayers to create a separate "stacked return" for each subsidiary. Tax preparation software should allow taxpayers to report Eliminations and Adjustments as a separate "stacked return". Tax preparation software may also allow taxpayers to use spreadsheets for the internal review of the return, but IRS requires all subsidiary data to be formatted and transmitted to IRS as "stacked returns".

Aggregation of Data from Different Sources

Most software packages allow taxpayers to import and/or export data from other sources. Taxpayers are encouraged to discuss available options with their software vendor early in the return preparation process to determine how to prepare supporting data. Detailed examples and instructions on how to include supporting data can be found in Part III, Attaching Portable Document Format (PDF) Files and on the IRS website, e-file for Large Business and International (LB&I) Corporations. See Recommended Names and Descriptions for PDF Files attached to Modernized e-File (MeF) Business Submissions for guidance on naming the attached PDF files.



- In many instances, information on schedules attached to Form 1065 will be the same schedules required to be filed with Form 8865, *Return of U.S. Person with Respect to Certain Foreign Partnerships*.
- You should copy the data from the Form 1065 completed Schedules B, D, K, K1, L, M-1 and/or M-2 to the corresponding Form 8865 schedules and submit them with Form 8865.
- Do not attach these schedules with the Form 1065.

Attaching Data Not Defined in XML Schemas

When taxpayers prepare corporate income tax returns on paper, they may or may not use tax preparation software to prepare the disclosure statements and/or elections required by Treasury Regulations or various IRS Publications. They may use a variety of programs (Word, Excel, etc.) to prepare the numerous disclosure statements and/or elections based on the unique needs of the particular return.

Unless specifically listed in the <u>Recommended Names and Descriptions for PDF Files attached to Modernized e-File (MeF) Business Submissions</u>, or required to be presented in columnar or tabular format, all disclosure statements and elections to be included with the return must be submitted in the specified XML format. MeF provides schema for many of the common elections and disclosures. In the event that a specific schema is not available, taxpayers should use the General Dependency Schema. The General Dependency Schema allows taxpayers to identify the disclosure statement/election using the following data elements:

- Form Line or Instructions Reference (optional),
- Regulation Reference (optional),
- Description (optional),
- Attachment Information (optional).

For tax years 2009 and forward, there are three General Dependencies available. Specific information about using these dependencies can be found in Part III, General Dependency.

Detailed examples and instructions on how to prepare the disclosure statements and/or elections can be found in Part III, <u>Creating Elections/Disclosure Statements Required by Regulations or Publications.</u>

Attaching Data in PDF Format

Some disclosure statements and/or elections may require supporting data that cannot be entered into the specified formats, i.e. Plans of Merger, Plans of Reorganization, meeting notes, etc. In June 2006, IRS issued T.D. 9264, "Guidance Necessary to Facilitate Business Electronic Filing and Burden Reduction" which eliminated reporting burdens and also eliminated regulatory impediments to the electronic filing of certain statements taxpayers are required to include on or with their Federal income tax returns. Please refer to T.D. 9264 for specific information.

In the event this type of supporting data is still required, it may be exported to the appropriate XML schema, if your software supports it, or attached to the electronic return as a PDF file. The actual disclosure statement and/or election must be entered into the required XML format and only the supporting data submitted as PDF.

Each file attached to a return must contain a unique, meaningful title and description for the attachment. If the description of the file is not representative of its contents, it may result in a delay in the return processing.

The following examples of descriptions may also delay processing: "Other"; "PDF Attachment"; "Miscellaneous Information".

The description will be used to identify the attachment when the IRS displays the PDF. For example: "Foreign Tax Credit Carryover".

See Exhibit 4 for a detailed table of "Recommended names and descriptions for PDFs".

<u>Treasury Decision (T.D). 9300</u> - Eliminating Signature Requirements for Certain Forms

Many forms that may be attached to a return have separate signature lines.

These signature requirements impeded electronic filing by:

- Requiring taxpayers to include third-party signatures on their tax returns,
- Requiring taxpayers to attach documents or statements generated by third-parties,
- Requiring a taxpayer to sign an IRS form and file it as an attachment to the taxpayer's income tax return.

The regulations in T.D. 9300 provide that in a number of situations, the signature on a taxpayer's return covers attachments to that return. See <u>T.D. 9300</u> for specifics.

Return Address and Name Control

The address on the first page of the electronic return, once processed by the IRS, will be used to update the taxpayer's address-of-record. The IRS uses a taxpayer's address-of-record for various notices that are required to be sent to a taxpayer's "last known address" under the Internal Revenue Code and for refunds of overpayments of tax, unless otherwise specifically directed by taxpayers, such as by Direct Deposit.

Returns with a foreign address in the entity portion of the Form 1120/1120S/1120-F may be filed electronically.

There will be instances in the preparation of the tax returns, forms or attachments when a two character Foreign Country Code is required. The code should always be the code of the Foreign Country or Foreign Sovereignty as recognized by the US State Department. For example, Scotland, Wales, and England are part of the foreign country United Kingdom. The Foreign Country Code for United Kingdom is UK. The Balearic Islands are a part of Spain and should be coded as Spain, "SP". These are just a few examples.

When entering foreign addresses on the return or form, the state or republic, such as Scotland or England, can be entered with the city, "London, England" and the country as "United Kingdom" or "UK". See Foreign Country Codes for a complete listing of Foreign Country Codes.



The Name Control for corporations should be determined from the information specified on the first name line. Generally, the Name Control is derived from the first four characters of the corporation name and consists of up to four alpha and/or numeric characters. See <u>Using the Correct Name Control in e-filing Corporate Tax Returns</u> for a detailed explanation of business Name Controls.

Signing the Electronic Return

Since corporate returns filed through MeF are composed of electronically-transmitted data, a method is necessary for the corporate officer to legally sign the return. The corporation must designate an officer of the firm responsible for signing the corporate income tax return following the procedures outlined in Treasury Regulation Section 1.6062-1.

IRS developed Forms 8453-(C/S/I) for corporations to attach to their return.

- 8453-C U.S. Corporation Income Tax Declaration for an IRS *e-file* Return
- 8453-S U.S. S Corporation Income Tax Declaration for an IRS *e-file* Return
- 8453-I Foreign Corporation Income Tax Declaration for an IRS *e-file* Return

As the return is prepared, there will be numerous supporting document attachments, including the applicable Form 8453, which should be scanned and attached to the return as a Portable Document Format (PDF) document. The corporate officer must sign and date the applicable Form 8453, to authorize the origination of the electronic submission of the return, prior to the transmission of the return. The "Declaration of Officer" includes the officer's declaration under penalties of perjury that the return is true, correct and complete. If a third-party transmitter is used to transmit the return, the Form 8453-(C/S/I) also gives the officer's consent to have the IRS send that third-party transmitter an acknowledgement indicating whether or not the return was accepted and, if rejected, the reason(s) for the rejection. The third-party transmitter will then provide that acknowledgement to the officer. If a Paid Preparer is hired to review and sign the return, then the paid preparer must also sign the Form 8453-(C/S/I). The Paid Preparer must check the box in the "Paid Preparer's Use Only" section. Paid Preparers do not have to disclose their SSN or EIN on the copies they supply to taxpayers.



You **MUST retain the <u>original</u> Form 8453-(C/S/I)** that is physically signed by your corporation's officer. It is recommended this information be retained for minimum of three years from the due date or extended due date of the tax return.

Note: If the electronic return data on a corporate income tax return is changed after the Declaration of Taxpayer is signed, you MUST sign a new declaration if the "Total Income" amount differs by more than \$150 or the "Taxable Income" amount differs by more than \$100.

Tax preparation software approved for electronic filing should include Forms 8453-(C/S/I) which must be completed and signed by all required parties. These documents will then be scanned into a PDF document and attached to the electronic return. IRS approved MeF software will provide instructions for including the scanned document with the electronic tax return.



In the event you are unable to electronically file your return, and the e-help Desk has directed you to file your return on paper, the corporate officer MUST sign the paper copy of the tax return before it is filed. Form 8453- (C/S/I) is NOT a valid signature option when filing a paper copy of a tax return. Detailed guidance can be found on the IRS website at *e-file* for Large and Mid-Size Corporations - Frequently Asked Questions.

How to Transmit Electronic Returns to the IRS

There are different methods in which a return can be transmitted to IRS. The IRS' definition of a transmitter is someone who sends the electronic tax return directly to the IRS. A transmitter must complete an IRS *e-file* Application and be approved by IRS to transmit returns. Transmitters use an Electronic Transmitter Identification Number (ETIN) as they transmit returns to the IRS. A large taxpayer, who completes an IRS *e-file* Application, is issued an ETIN that is used to transmit the return directly to IRS. Large taxpayers who choose to use a Third Party Transmitter do not require the ETIN.

The software that a developer creates has to be approved by IRS. The submissions must be formated in Extensible Mark-Up Language (XML). MeF performs validations of the transmission and return data through business rules, schema validations, Simple Object Access Protocol (SOAP) envelope validation, Transmission Header and Manifest validation which applies to both Internet Filing Application (IFA) and Application-to-Application (A2A) transmissions. Here is a brief description of both:

Transmission Channels

Internet Filing Application (IFA) is a direct, secure internet connection that requires a person to initiate the transmission session. IFA provides a browser-based interface that allows an individual the ability to easily upload a return and transmit it securely over the internet. The speed at which the return transmits over the Internet depends on the speed the Internet Service Provider (ISP) provides.

As identified in the IRS *e-file* Application procedures, one or more of your Delegated Users must be designated as a "MeF Internet Transmitter". It is highly recommended to designate more than one Delegated User to ensure you have a backup. If the corporation chooses to transmit their own return, the Authorized MeF Internet Transmitter will access IFA through the MeF Internet Filing link at: Modernized e-File (MeF) Internet Filing. For additional specific instructions, including screen shots for transmitting through IFA refer to Publication 4164, "Modernized e-File Guide for Software Developers and Transmitters".

Prior to being moved to production status, the MeF Internet Transmitter must perform a communications test with the IRS to verify that you are able to transmit electronic return data to the IRS. Your ETIN is in a "test" status until you perform this communications test with IRS. After successful connectivity, you must contact the e-help Desk at 1-866-255-0654 to have your ETIN moved from "test" status to "production" status. Large Taxpayers do NOT need to perform a communications test each year. They perform the communications test the first year only. Software packages may have communication tests built in so completing this requirement is relatively easy. Follow directions in the software or documentation package, if problems occur contact the software developer who sold the software or contact the technical support operation that comes with the software package.

The status of each form type transmitted to the IRS can be viewed by accessing the firm's IRS *e-file* Application and clicking on the "Forms" link. The form/format previously selected on your

IRS e-file Application will be displayed in a table along with the status. The status is updated from "test" to "production" when required communication testing is completed. For more information regarding communication testing, refer to Publication 4162, "Modernized e-File Test Package for Forms 1120/1120S/1120-F/7004" or Publication 4505, "Modernized e-File Test Package for Forms 1065/1065-B".

Application-to-Application (A2A) uses secure internet connections to communicate with MeF using SOAP (Simple Object Access Protocol) messages. You can find more information in the Publication 4164, "Modernized e-File Guide for Software Developers and Transmitters".

When an A2A transmission is complete, a receipt is created that is the response to the Send Submissions message. The next step is for MeF to validate the transmission file and the electronic returns and generate an Acknowledgement File, which is the official notification that the electronic return was Accepted (no errors) or Rejected (errors identified). If the electronic return is rejected, the Acknowledgement File will contain an Error Code Explanation(s) that can be used to identify and correct errors. The IRS makes the Acknowledgement File available for the Transmitter to retrieve as soon as MeF processing is completed.

Methods of Transmission

There are three options in which to *e-file* your tax returns.

The first method is **Direct Transmission**, which allows you, as the corporation, to file your return directly with IRS. As a transmitter, you will be responsible for the following:

- Transmitting returns to IRS through IFA or A2A,
- Retrieving the Acknowledgement File from IRS within two days of transmission,
- Promptly correcting any transmission error that causes the electronic transmission to be rejected,
- Ensuring the security of all transmitted data,
- Contacting the IRS e-help Desk toll-free number 1-866-255-0654 for further instructions if an Acknowledgement of acceptance for processing has not been received within 24 hours of transmission.

Refer to <u>Publication 4164</u>, Modernized e-File Guide for Software Developers and Transmitters, which is available on the IRS website, for specific information on transmitting returns and correcting errors.

The second method is through a **Third-Party Transmitter**. This method involves having an Authorized IRS *e-file* Provider transmit your corporation's return to IRS. Contact the Third-Party Transmitter for instructions.

The third method is **Online Provider**. This option allows you to prepare your return and send it to the Online Provider, who will transmit the return for you. There is no Electronic Return Originator (ERO) involved in this process.

Retrieving an Acknowledgement

After transmitting a return, you will need to retrieve the acknowledgement. The Acknowledgement File is the official notification that the electronic return was Accepted (no errors) or Rejected (errors identified).



The Large Taxpayer transmitting the corporation's own return must retain the Acknowledgement file that contains the Acceptance Status "Accepted" as proof that their return was accepted by the IRS. A Status Record that shows that a return was "Acknowledged" is not proof that the return was Accepted. The Status Record shows that an Acknowledgement was generated but does not provide the status of the Acknowledgement - "Rejected" or "Accepted".

If the electronic return is rejected, the Acknowledgement File will contain an Error Code Explanation(s) which should be used to identify and correct errors. IRS makes the Acknowledgement File available for the MeF Internet Transmitter to "pick up" as soon as MeF processing is completed.

Download the acknowledgement following the steps as outlined in Publication 4164. The acknowledgement is an XML file.

The following is an example of an accepted acknowledgement for an 1120 Federal Return:

```
<?xml version="1.0" encoding="UTF-8"?>
<a href="http://www.irs.gov/efile"><AcknowledgementList xmlns="http://www.irs.gov/efile"</a>
xmlns:efile="http://www.irs.gov/efile"><Count>1</Count>
      <a href="Acknowledgement-xsi:schemaLocation="http://www.irs.gov/efile">Acknowledgement-xsi:schemaLocation="http://www.irs.gov/efile</a>
      efileAttachments.xsd" xmlns="http://www.irs.gov/efile"
      xmlns:xsi="http://www.w3.org/2001/XMLSchema-instance">
             <EFIN>000000</EFIN>
             <GovernmentCode>IRS</GovernmentCode>
             <TaxYear>2011</TaxYear>
             <SubmissionType>1120</SubmissionType>
             <SubmissionCategory>Corp</SubmissionCategory>
             <ElectronicPostmark>2012-02-17T09:30:47Z</ElectronicPostmark>
             <AcceptanceStatus>Accepted</AcceptanceStatus>
             <ContainedAlerts>false</ContainedAlerts>
             <StatusDate>2012-02-17</StatusDate>
             <IRSSubmissionId>0000000000000000000/IRSSubmissionId>
             <TIN>000000000</TIN>
             <IRSReceivedDate>2012-02-17</IRSReceivedDate>
             <TaxPeriodEndDate>2011-12-31</TaxPeriodEndDate>
             <PaymentIndicator>Payment Request Received
             <CompletedValidation>true</CompletedValidation>
             <EmbeddedCRC32>0x0</EmbeddedCRC32>
             <ComputedCRC32>0x0</ComputedCRC32>
```

Elements of the Acknowledgement:

- SubmissionID is the identifying number given to your return.
- EFIN is your Electronic Filing Identification Number.
- Government Code identifies whether the return was a federal or state return
- Submission Type identifies the form (1120, 1120S, 1065, etc.).
- Tax Year identifies the tax year of the return.
- Submission Category identifies the return type: corporate, partnership, or exempt organization return. This allows acknowledgements to be downloaded by submission category.
- Electronic Postmark is the date and time the ERO or taxpayer submitted the return to the transmitter. In the case of a Large Taxpayer who is transmitting their own return, the Electronic postmark should **NOT** be used.
- Acceptance Status is the status indicating whether the return was Accepted or Rejected.
- Contained Alerts indicates if the acknowledgement contains one or more Alert.
- Status Date is the date the acknowledgement was created.
- TIN will be either an SSN or EIN. If submission category is "Ind", then it is an SSN, otherwise an EIN.
- EIN is the Employee Identification Number of the entity filing the return.
- IRS Received Date is the date the IRS considers the return to have been received.
- Tax Period End Date is the date indicated on the return as the Tax Period Ending Date
- Completed Validation indicates if the return completed both the schema and business rule validation. This is particularly important if the return was rejected. If the completed Validation is "No" (false), there may be additional errors identified when the return is resubmitted.
- Embedded CRC32 is the hash total your software package calculated per the zip file submitted.
- Computed CRC32 is the hash total the IRS computed per the zip file submitted. If the Embedded CRC32 and Computed CRC32 totals do not agree, contact the IRS e-help Desk.
- Taxable Income is the amount you entered in the Taxable Income line of your return. Compare this amount with what is actually on your return. If the amounts do not match, contact your software vendor or IRS e-help Desk.
- Total Tax is the amount you entered in the Total Tax line of your return. Compare this amount with what is actually on your return. If the amounts do not match, contact your software vendor or IRS e-help Desk.

• BalanceDue is actually a choice element. Either BalanceDue or ExpectedRefund will be present. BalanceDue is the amount of taxes indicated due on the return. ExpectedRefund is the amount of refund indicated on the return.

Return to Table of Contents

Timely Filed Electronic Returns

All prescribed due dates for filing paper income tax returns apply to electronic returns. Transmitters must ensure that the electronic return is transmitted on or before the due date, including extensions. An electronically filed return is not considered filed until the tax return, including the signature document or Practitioner PIN process, has been acknowledged and accepted by the IRS.

If you use a Third-Party Transmitter or an Online Provider, they may provide an **Electronic Postmark**. The Transmitter or Online Provider creates the Electronic Postmark bearing the date and time, in the Transmitter's/Online Provider's time zone, the return is received at their host computer. Your **IRS Received Date** is initially determined using the electronic postmark, based on the transmitter's time zone. If there is a question of the timeliness of your return, and the Transmitter/Online Provider is located in a different time zone, your actual received date will be determined by adjusting the electronic postmark to the time zone where you are located.

For example, if the Transmitter provides an electronic postmark with a time in the Pacific Time Zone but the taxpayer resides in the Eastern Time Zone, the taxpayer must add three hours from the postmark time to determine the actual postmark time (Eastern Time Zone).

Conversely, if the Transmitter provides an electronic postmark with a time in the Eastern Time Zone but the taxpayer resides in the Pacific Time Zone, the taxpayer must subtract three hours to the postmark time to determine the actual postmark time (Pacific Time Zone). Instructions can be found in Publication 4163, *Modernized e-File (MeF) Information for Authorized IRS e-file Providers for Business Returns*.

If you are filing directly with IRS, your return is deemed filed when the tax return has been acknowledged and accepted by the IRS. Taxpayers filing directly may **NOT** use the electronic postmark.



All accepted Acknowledgements will include the "IRS Received Date" which is the date in which IRS deems the return received.

When a transmitted electronic return is rejected, there is a **10-day Transmission Perfection Period** to perfect that return for electronic re-transmission. The yearly cutover period *does not* extend the 10 day Transmission Perfection Period. "The perfection period is never extended regardless of weekends, holidays or the end of the year cutoff."

For Form 7004, Application for Automatic Extension of Time To File Certain Business Income Tax, Information, and Other Returns, the perfection period is 5 days.

Perfection of the return for electronic re-transmission generally means that the originally signed return may have errors in the format of the XML or errors that cause the return to fail the IRS *e-file* schema validation or business rules.

When a previously rejected electronic return is "Accepted" by the IRS within the 10-day Transmission Perfection Period, it will be deemed to have been received on the date of the first reject that occurred within that 10-day period. More detailed information and examples can be found in <u>Transmission Perfection Period</u> in Part III of this publication.

Notice 2010-13 provides that a taxpayer required to e-file can request a waiver from the electronic filing requirement when it cannot meet the electronic filing requirements. Before filing a paper return, corporations, partnerships and tax exempt organizations required to *e-file* **must contact the e-help Desk** (1-866-255-0654) to attempt to resolve the reject conditions. If the error conditions cannot be resolved, these taxpayers must receive authorization from the e-help Desk before filing a paper return.

To be considered **timely filed**, this paper return must be postmarked by the later of the due date of the return (including extensions) or 10 calendar days after the date the IRS last gives notification that the return was rejected.

Follow the steps below to ensure that the paper return is identified as a rejected electronic return and the taxpayer is given credit for the date of the first reject within the 10-day transmission perfection period:

- 1. The taxpayer must call the IRS e-help Desk (1-866-255-0624) to advise that they have not been able to have their return accepted. The e-help Desk will provide an e-Case number to the taxpayer.
- 2. The taxpayer should prepare the paper return and **include the following**:
 - o An explanation of why the paper return is being filed after the due date,
 - o A copy of the reject notification, and
 - o A brief history of actions taken to correct the electronic return.
- 3. Write **in red** at the top of the first page of the paper return **REJECTED ELECTRONIC RETURN** (**DATE**). The date will be the date of first reject within the 10-day transmission perfection timeframe.
- 4. The paper return must be signed by the taxpayer. The PIN that was used on the electronically filed return that was rejected may not be used as the signature on the paper return.

If the return is rejected, it is recommended that the following documents be retained:

- A copy of the **Submission Receipt** received from IRS (Transmitter)
- A copy of the rejected **Transmission File** (Transmitter)
- A copy of the rejected **Acknowledgement** (Everyone)



It is not required, but it is recommended Large Taxpayers also retain a copy of the electronic return data after it is formatted into XML and before it is transmitted to IRS or a third-party transmitter. In the unlikely event there is a dispute concerning electronic data displayed by MeF systems, this file could be used as proof of the data as originally transmitted. Both IRS and the transmitter are required to retain a separate copy of the electronic return in the original format.

Additional Resources

The following publications and websites will help you understand the *e-file* process:

<u>Publication 4162</u>, *Modernized e-File Test Package for Forms 1120/1120S/ 1120-F/Form 7004* This document provides instructions on how to complete the communications test with the IRS to ensure returns can be submitted to the IRS.

<u>Publication 4164</u>, *Modernized e-File Guide for Software Developers and Transmitters.* This document provides guidance to Electronic Return Originators in preparing and submitting Corporate, Partnership, Excise and Exempt Organization tax returns and extensions.

<u>Publication 4205</u>, *Modernized e-File Test Package for Forms Exempt Organization Filings*. This document provides guidance to Electronic Return Originators in preparing and submitting Exempt Organization returns and extensions.

Publication 4505, Modernized e-File Test Package for Forms 1065/1065B.

This document provides guidance to Electronic Return Originators in preparing and submitting Corporate and Partnership tax returns and extensions.

Frequently Asked Questions for Large and Mid-Size Corporations

This page on the IRS web site provides guidance to large corporations based on questions the IRS has been receiving since the e-filing requirement was issued.

Telephone Assistance Contacts for Business Customers

This page on IRS.gov provides a listing of helpful phone numbers.

<u>e-services - Online Tools for Tax Professionals</u>

This page on IRS.gov addresses e-Services, which is a suite of web-based products that will allow tax professionals and payers to conduct business with the IRS electronically. These services are available 24 hours a day, 7 days a week via the internet. e-Services is not available to the general public. Only approved IRS business partners as noted on the page, are eligible to participate in e-Services.

Exhibits

Exhibit 1 Standard U.S. Postal Service State Abbreviations and ZIP Codes

Standard Postal Service State Abbreviations and Zip code list

Exhibit 2 Foreign Country Codes

Foreign Country Code Listing for Modernized e-File (MeF)

Exhibit 3 Schemas and Business Rules

Schema validation and business rules can be found on the IRS.gov website as follows:

Forms 1120, 1120S, 1120-F and 7004

Forms 1065 and 1065-B

Forms 990, 990-EZ, 990-N, 990-PF, 1120-POL and 8868

Forms 720, 2290 and 8849

Exhibit 4 Recommended Names and Descriptions for PDFs

Information on "Recommended names for PDF files attached to MeF Business submissions" is located on the <u>Recommended Names and Descriptions for PDF Files attached to Modernized e-File (MeF) Business Submissions Page</u>.

Access the link below, which has the information listed by Regulatory Requirement.

Recommended Names and Descriptions of PDF Files Defined in Regulatory Requirements

Return to Table of Contents

