

Publication 925 Cat. No. 64265X

Department of the Treasury

Internal Revenue Service

# Passive Activity and At-Risk Rules

For use in preparing **2010** Returns



Get forms and other information faster and easier by:

Internet IRS.gov

# Contents

What's New	1
Reminders	1
Introduction	2
Passive Activity Limits	2
Who Must Use These Rules?	
Passive Activities	2
Activities That Are Not Passive Activities	4
Passive Activity Income and Deductions	6
Grouping Your Activities	
Recharacterization of Passive	
Dispositions	10
How To Report Your Passive Activity Loss	11
Comprehensive Example	11
At-Risk Limits	22
Who Is Affected?	22
Activities Covered by the At-Risk	
Rules	22
At-Risk Amounts	
Amounts Not At Risk	
Reductions of Amounts At Risk	
Recapture Rule	24
How To Get Tax Help	25
Index	27

# What's New

**Commercial revitalization deduction (CRD).** CRDs for rental real estate activities are not allowed for buildings placed in service after December 31, 2009. See *Commercial revitalization deduction (CRD)* later.

**Disclosure requirements for groupings.** For tax years beginning after January 24, 2010, disclosure requirements for groupings of trade or business activities or rental activities apply. See *Disclosure Requirement* later.

# Reminders

**At-risk amounts.** The following rules apply to amounts borrowed after May 3, 2004.

- You must file Form 6198, At-Risk Limitations, if you are engaged in an activity included in (6) under *Activities Covered by the At-Risk Rules* and you have borrowed certain amounts described in *Certain borrowed amounts excluded* under *At-Risk Amounts* in this publication.
- You may be considered at risk for certain amounts described in *Certain borrowed amounts excluded* under *At-Risk Amounts* secured by real property used in the activity of holding real property (other than mineral property) that, if nonrecourse, would be qualified nonrecourse financing.

**Photographs of missing children.** The Internal Revenue Service is a proud partner with the National Center for Missing and Exploited Children. Photographs of missing children selected by the Center may appear in this publication on pages that would otherwise be blank. You can help bring these children home by looking at the photographs and calling 1-800-THE-LOST (1-800-843-5678) if you recognize a child.

# Introduction

This publication discusses two sets of rules that may limit the amount of your deductible loss from a trade, business, rental, or other income-producing activity. The first part of the publication discusses the passive activity rules. The second part discusses the at-risk rules. However, when you figure your allowable losses from any activity, you must apply the at-risk rules before the passive activity rules.

**Comments and suggestions.** We welcome your comments about this publication and your suggestions for future editions.

You can write to us at the following address:

Internal Revenue Service Individual Forms and Publications Branch SE:W:CAR:MP:T:I 1111 Constitution Ave. NW, IR-6526 Washington, DC 20224

We respond to many letters by telephone. Therefore, it would be helpful if you would include your daytime phone number, including the area code, in your correspondence.

You can email us at <u>*taxforms@irs.gov.*</u> (The asterisk must be included in the address.) Please put "Publications Comment" on the subject line. You can also send us comments from <u>www.irs.gov/formspubs</u>, select "Comment on Tax Forms and Publications" under "Information about."

Although we cannot respond individually to each comment received, we do appreciate your feedback and will consider your comments as we revise our tax products.

**Ordering forms and publications.** Visit <u>www.irs.gov/formspubs</u> to download forms and publications, call 1-800-829-3676, or write to the address below and receive a response within 10 days after your request is received.

Internal Revenue Service 1201 N. Mitsubishi Motorway Bloomington, IL 61705-6613

*Tax questions.* If you have a tax question, check the information available on IRS.gov or call 1-800-829-1040. We cannot answer tax questions sent to either of the above addresses.

#### **Useful Items**

You may want to see:

#### Publication

- 527 Residential Rental Property (Including Rental of Vacation Homes)
- 541 Partnerships

#### Form (and Instructions)

- 4952 Investment Interest Expense Deduction
- G198 At-Risk Limitations
- □ 8582 Passive Activity Loss Limitations
- 8582-CR Passive Activity Credit Limitations
- 8810 Corporate Passive Activity Loss and Credit Limitations

See *How To Get Tax Help* near the end of this publication for information about getting these publications and forms.

# **Passive Activity Limits**

In general, you can deduct passive activity losses only from passive activity income (a limit on loss deductions). You carry any excess loss forward to the following year or years until used, or until deducted in the year you dispose of your entire interest in the activity in a fully taxable transaction. See *Dispositions*, later.

Before applying this limit on passive activity losses, you must first determine the amount of your loss disallowed under the at-risk rules explained in the second part of this publication.

**Passive activity credits.** You can subtract passive activity credits only from the tax on net passive income. Passive activity credits include the general business credit. Credits that are more than the tax on income from passive activities are carried forward.

Unallowed passive activity credits, unlike unallowed passive activity losses, cannot be claimed when you dispose of your entire interest in an activity. However, to determine your gain or loss from the disposition, you can elect to increase the basis of the credit property by the amount of the original basis reduction for the credit, to the extent that the credit was not allowed because of the passive activity limits. You cannot elect to adjust the basis for a partial disposition of your interest in a passive activity.

See the instructions for Form 8582-CR for more information.

**Publicly traded partnership.** You must apply the rules in this part separately to your income or loss from a passive activity held through a publicly traded partnership (PTP). You also must apply the limit on passive activity credits separately to your credits from a passive activity held through a PTP.

You can offset losses from passive activities of a PTP only against income or gain from passive activities of the same PTP. Likewise, you can offset credits from passive activities of a PTP only against the tax on the net passive income from the same PTP. This separate treatment rule also applies to a regulated investment company holding an interest in a PTP for the items attributable to that interest.

For more information on how to apply the passive activity loss rules to PTPs, and on how to apply the limit on passive activity credits to PTPs, see *Publicly Traded Partnerships (PTPs)* in the instructions for Forms 8582 and 8582-CR, respectively.

**Excess farm loss.** If you receive an applicable subsidy for any tax year and you have an excess farm loss for the tax year, special rules apply. This does not apply to a C corporation. For information, see the Instructions for Schedule F (Form 1040), Profit or Loss From Farming.

# Who Must Use These Rules?

The passive activity rules apply to:

- Individuals,
- Estates,
- Trusts (other than grantor trusts),
- Personal service corporations, and
- Closely held corporations.

Even though the rules do not apply to grantor trusts, partnerships, and S corporations directly, they do apply to the owners of these entities.

For information about personal service corporations and closely held corporations, including definitions and how the passive activity rules apply to these corporations, see Form 8810 and its instructions.

**Closely held corporation.** A closely held corporation can offset net active income with its passive activity loss. It also can offset the tax attributable to its net active income with its passive activity credits. However, a closely held corporation cannot offset its portfolio income (defined later, under *Passive Activity Income*) with its passive activity loss.

Net active income is the corporation's taxable income figured without any income or loss from a passive activity or any portfolio income or loss.

### **Passive Activities**

There are two kinds of passive activities.

- Trade or business activities in which you do not materially participate during the year.
- Rental activities, even if you do materially participate in them, unless you are a real estate professional.

Material participation in a trade or business is discussed later, under *Activities That Are Not Passive Activities*.

Treatment of former passive activities. A former passive activity is an activity that was a passive activity in any earlier tax year, but is not a passive activity in the current tax year. You can deduct a prior year's unallowed loss from the activity up to the amount of your current year net income from the activity. Treat any remaining prior year unallowed loss like you treat any other passive loss.

In addition, any prior year unallowed passive activity credits from a former passive activity offset the allocable part of your current year tax liability. The allocable part of your current year tax liability is that part of this year's tax liability that is allocable to the current year net income from the former passive activity. You figure this after you reduce your net income from the activity by any prior year unallowed loss from that activity (but not below zero).

#### **Trade or Business Activities**

A trade or business activity is an activity that:

- Involves the conduct of a trade or business (that is, deductions would be allowable under section 162 of the Internal Revenue Code if other limitations, such as the passive activity rules, did not apply),
- Is conducted in anticipation of starting a trade or business, or
- Involves research or experimental expenditures that are deductible under Internal Revenue Code section 174 (or that would be deductible if you chose to deduct rather than capitalize them).

A trade or business activity does not include a rental activity or the rental of property that is incidental to an activity of holding the property for investment.

You generally report trade or business activities on Schedule C, C-EZ, F, or in Part II or III of Schedule E.

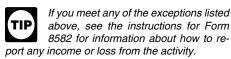
### **Rental Activities**

A rental activity is a passive activity even if you materially participated in that activity, unless you materially participated as a real estate professional. See *Real Estate Professional* under *Activities That Are Not Passive Activities*, later. An activity is a rental activity if tangible property (real or personal) is used by customers or held for use by customers, and the gross income (or expected gross income) from the activity represents amounts paid (or to be paid) mainly for the use of the property. It does not matter whether the use is under a lease, a service contract, or some other arrangement.

**Exceptions.** Your activity is not a rental activity if any of the following apply.

- The average period of customer use of the property is 7 days or less. You figure the average period of customer use by dividing the total number of days in all rental periods by the number of rentals during the tax year. If the activity involves renting more than one class of property, multiply the average period of customer use of each class by a fraction. The numerator of the fraction is the gross rental income from that class of property and the denominator is the activity's total gross rental income. The activity's average period of customer use will equal the sum of the amounts for each class.
- 2. The average period of customer use of the property, as figured in (1) above, is 30 days or less and you provide significant personal services with the rentals. Significant personal services include only services performed by individuals. To determine if personal services are significant, all relevant facts and circumstances are taken into consideration, including the frequency of the services, the type and amount of labor required to perform the services and the value of the services relative to the amount charged for use of the property. Significant personal services do not include the following.

- a. Services needed to permit the lawful use of the property,
- Services to repair or improve property that would extend its useful life for a period substantially longer than the average rental, and
- c. Services that are similar to those commonly provided with long-term rentals of real estate, such as cleaning and maintenance of common areas or routine repairs.
- You provide extraordinary personal services in making the rental property available for customer use. Services are extraordinary personal services if they are performed by individuals and the customers' use of the property is incidental to their receipt of the services.
- 4. The rental is incidental to a nonrental activity. The rental of property is incidental to an activity of holding property for investment if the main purpose of holding the property is to realize a gain from its appreciation and the gross rental income from the property is less than 2% of the smaller of the property's unadjusted basis or fair market value. The unadjusted basis of property is to cost not reduced by depreciation or any other basis adjustment. The rental of property is incidental to a trade or business activity if all of the following apply.
  - a. You own an interest in the trade or business activity during the year.
  - b. The rental property was used mainly in that trade or business activity during the current year, or during at least 2 of the 5 preceding tax years.
  - c. Your gross rental income from the property is less than 2% of the smaller of its unadjusted basis or fair market value. Lodging provided to an employee or the employee's spouse or dependents is incidental to the activity or activities in which the employee performs services if the lodging is furnished for the employer's convenience.
- You customarily make the rental property available during defined business hours for nonexclusive use by various customers.
- 6. You provide the property for use in a nonrental activity in your capacity as an owner of an interest in the partnership, S corporation, or joint venture conducting that activity.



**Special \$25,000 allowance.** If you or your spouse actively participated in a passive rental real estate activity, you can deduct up to \$25,000 of loss from the activity from your nonpassive income. This special allowance is an exception to the general rule disallowing losses in excess of income from passive activities. Similarly, you can offset credits from the

activity against the tax on up to \$25,000 of nonpassive income after taking into account any losses allowed under this exception.

If you are married, filing a separate return, and lived apart from your spouse for the entire tax year, your special allowance cannot be more than \$12,500. If you lived with your spouse at any time during the year and are filing a separate return, you cannot use the special allowance to reduce your nonpassive income or tax on nonpassive income.

The maximum special allowance is reduced if your modified adjusted gross income exceeds certain amounts. See *Phaseout rule*, later.

**Example.** Kate, a single taxpayer, has \$70,000 in wages, \$15,000 income from a limited partnership, a \$26,000 loss from rental real estate activities in which she actively participated, and is not subject to the modified adjusted gross income phaseout rule. She can use \$15,000 of her \$26,000 loss to offset her \$15,000 passive income from the partnership. She actively participated in her rental real estate activities, so she can use the remaining \$11,000 of her nonpassive income (wages).

**Commercial revitalization deduction** (CRD). The special allowance must first be applied to losses from rental real estate activities figured without the CRD. Any remaining part of the special allowance is available for the CRD from the rental real estate activities and is not subject to the active participation rules or the phaseout based on modified adjusted gross income.

You cannot claim a CRD for a building placed in service after December 31, 2009.

You can claim a current year CRD for 2010 only if you were a partner or shareholder in a pass-through entity that uses a fiscal year and

- the tax year began in 2009,
- the building was placed in service in 2009, and
- the qualified revitalization expenditures were made in 2009.

If you had a CRD for a building placed in service before 2010 and elected to amortize the CRD over a period of 120 months, the portion of that CRD that would be deductible in the current year should be reported as a current year CRD with a notation as to the origination of the amount.

Active participation. Active participation is not the same as material participation (defined later). Active participation is a less stringent standard than material participation. For example, you may be treated as actively participating if you make management decisions in a significant and bona fide sense. Management decisions that count as active participation include approving new tenants, deciding on rental terms, approving expenditures, and similar decisions.

Only individuals can actively participate in rental real estate activities. However, a decedent's estate is treated as actively participating for its tax years ending less than 2 years after the decedent's death, if the decedent would have satisfied the active participation requirement for the activity for the tax year the decedent died.

A decedent's qualified revocable trust can also be treated as actively participating if both the trustee and the executor (if any) of the estate choose to treat the trust as part of the estate. The choice applies to tax years ending after the decedent's death and before:

- 2 years after the decedent's death if no estate tax return is required, or
- 6 months after the estate tax liability is finally determined if an estate tax return is required.

The choice is irrevocable and cannot be made later than the due date for the estate's first income tax return (including any extensions).

Limited partners are not treated as actively participating in a partnership's rental real estate activities.

You are not treated as actively participating in a rental real estate activity unless your interest in the activity (including your spouse's interest) was at least 10% (by value) of all interests in the activity throughout the year.

Active participation is not required to take the low-income housing credit, the rehabilitation investment credit, or CRD from rental real estate activities.

*Example.* Mike, a single taxpayer, had the following income and loss during the tax year:

Salary	\$42,300
Dividends	300
Interest	1,400
Rental loss	(4,000)

The rental loss came from a house Mike owned. He advertised and rented the house to the current tenant himself. He also collected the rents and did the repairs or hired someone to do them.

Even though the rental loss is a loss from a passive activity, Mike can use the entire \$4,000 loss to offset his other income because he actively participated.

**Phaseout rule.** The maximum special allowance of \$25,000 (\$12,500 for married individuals filing separate returns and living apart at all times during the year) is reduced by 50% of the amount of your modified adjusted gross income that is more than \$100,000 (\$50,000 if you are married filing separately). If your modified adjusted gross income is \$150,000 or more (\$75,000 or more if you are married filing separately), you generally cannot use the special allowance.

Modified adjusted gross income for this purpose is your adjusted gross income figured without the following.

- Taxable social security and tier 1 railroad retirement benefits.
- Deductible contributions to individual retirement accounts (IRAs) and section 501(c)(18) pension plans.
- The exclusion from income of interest from qualified U.S. savings bonds used to pay qualified higher education expenses.

- The exclusion from income of amounts received from an employer's adoption assistance program.
- Passive activity income or loss included on Form 8582.
- Any rental real estate loss allowed because you materially participated in the rental activity as a real estate professional (as discussed later, under *Activities That Are Not Passive Activities*).
- Any overall loss from a publicly traded partnership (see *Publicly Traded Partnerships (PTPs)* in the instructions for Form 8582).
- The deduction for one-half of self-employment tax.
- The deduction for domestic production activities.
- The deduction allowed for interest on student loans.
- The deduction for qualified tuition and related expenses.

**Example.** During 2010, John was unmarried and was not a real estate professional. For 2010, he had \$120,000 in salary and a \$31,000 loss from his rental real estate activities in which he actively participated. His modified adjusted gross income is \$120,000. When he files his 2010 return, he can deduct only \$15,000 of his passive activity loss. He must carry over the remaining \$16,000 passive activity loss to 2011. He figures his deduction and carryover as follows:

Adjusted gross income, modified as required	\$120,000
Minus amount not subject to phaseout	100,000
Amount subject to phaseout rule Multiply by 50%	
Required reduction to special allowance	\$10,000
Maximum special allowance	\$25,000
Minus required reduction (see above)	10,000
Adjusted special allowance	\$15,000
Passive loss from rental real estate	\$31,000
Deduction allowable/Adjusted special allowance (see above)	15,000
• • • • • • • • •	*

Amount that must be carried forward \$16,000

**Exceptions to the phaseout rules.** A higher phaseout range applies to rehabilitation investment credits from rental real estate activities. For those credits, the phaseout of the \$25,000 special allowance starts when your modified adjusted gross income exceeds \$200,000 (\$100,000 if you are a married individual filing a separate return and living apart at all times during the year).

There is no phaseout of the \$25,000 special allowance for low-income housing credits or for the CRD.

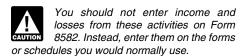
**Ordering rules.** If you have more than one of the exceptions to the phaseout rules in the same tax year, you must apply the \$25,000 phaseout against your passive activity losses and credits in the following order.

- 1. The portion of passive activity losses not attributable to the CRD.
- 2. The portion of passive activity losses attributable to the CRD.
- 3. The portion of passive activity credits attributable to credits other than the rehabilitation and low-income housing credits.
- 4. The portion of passive activity credits attributable to the rehabilitation credit.
- 5. The portion of passive activity credits attributable to the low-income housing credit.

### Activities That Are Not Passive Activities

The following are not passive activities.

- 1. Trade or business activities in which you materially participated for the tax year.
- 2. A working interest in an oil or gas well which you hold directly or through an entity that does not limit your liability (such as a general partner interest in a partnership). It does not matter whether you materially participated in the activity for the tax year. However, if your liability was limited for part of the year (for example, you converted your general partner interest to a limited partner interest during the year) and you had a net loss from the well for the year, some of your income and deductions from the working interest may be treated as passive activity gross income and passive activity deductions. See Temporary Regulations section 1.469-1T(e)(4)(ii).
- The rental of a dwelling unit that you also used for personal purposes during the year for more than the greater of 14 days or 10% of the number of days during the year that the home was rented at a fair rental.
- An activity of trading personal property for the account of those who own interests in the activity. See Temporary Regulations section 1.469-1T(e)(6).
- 5. Rental real estate activities in which you materially participated as a real estate professional. See *Real Estate Professional,* later.



## Material Participation

A trade or business activity is not a passive activity if you materially participated in the activity.

**Material participation tests.** You materially participated in a trade or business activity for a tax year if you satisfy any of the following tests.

- 1. You participated in the activity for more than 500 hours.
- 2. Your participation was substantially all the participation in the activity of all individuals for the tax year, including the participation of individuals who did not own any interest in the activity.
- 3. You participated in the activity for more than 100 hours during the tax year, and you participated at least as much as any other individual (including individuals who did not own any interest in the activity) for the year.
- 4. The activity is a significant participation activity, and you participated in all significant participation activities for more than 500 hours. A significant participation activity is any trade or business activity in which you participated for more than 100 hours during the year and in which you did not materially participate under any of the material participation tests, other than this test. See Significant Participation Passive Activities, under Recharacterization of Passive Income, later.
- 5. You materially participated in the activity for any 5 (whether or not consecutive) of the 10 immediately preceding tax years.
- 6. The activity is a personal service activity in which you materially participated for any 3 (whether or not consecutive) preceding tax years. An activity is a personal service activity if it involves the performance of personal services in the fields of health (including veterinary services), law, engineering, architecture, accounting, actuarial science, performing arts, consulting, or any other trade or business in which capital is not a material income-producing factor.
- Based on all the facts and circumstances, you participated in the activity on a regular, continuous, and substantial basis during the year.

You did not materially participate in the activity under test (7) if you participated in the activity for 100 hours or less during the year. Your participation in managing the activity does not count in determining whether you materially participated under this test if:

- Any person other than you received compensation for managing the activity, or
- Any individual spent more hours during the tax year managing the activity than you did (regardless of whether the individual was compensated for the management services).

**Participation.** In general, any work you do in connection with an activity in which you own an interest is treated as participation in the activity.

*Work not usually performed by owners.* You do not treat the work you do in connection with an activity as participation in the activity if both of the following are true.

- The work is not work that is customarily done by the owner of that type of activity.
- One of your main reasons for doing the work is to avoid the disallowance of any

loss or credit from the activity under the passive activity rules.

**Participation as an investor.** You do not treat the work you do in your capacity as an investor in an activity as participation unless you are directly involved in the day-to-day management or operations of the activity. Work you do as an investor includes:

- Studying and reviewing financial statements or reports on operations of the activity,
- Preparing or compiling summaries or analyses of the finances or operations of the activity for your own use, and
- Monitoring the finances or operations of the activity in a nonmanagerial capacity.

**Spouse's participation.** Your participation in an activity includes your spouse's participation. This applies even if your spouse did not own any interest in the activity and you and your spouse do not file a joint return for the year.

**Proof of participation.** You can use any reasonable method to prove your participation in an activity for the year. You do not have to keep contemporaneous daily time reports, logs, or similar documents if you can establish your participation in some other way. For example, you can show the services you performed and the approximate number of hours spent by using an appointment book, calendar, or narrative summary.

**Limited partners.** If you owned an activity as a limited partner, you generally are not treated as materially participating in the activity. However, you are treated as materially participating in the activity if you met test (1), (5), or (6) under *Material participation tests*, discussed earlier, for the tax year.

You are not treated as a limited partner, however, if you also were a general partner in the partnership at all times during the partnership's tax year ending with or within your tax year (or, if shorter, during that part of the partnership's tax year in which you directly or indirectly owned your limited partner interest).

Retired or disabled farmer and surviving spouse of a farmer. If you are a retired or disabled farmer, you are treated as materially participating in a farming activity if you materially participated for 5 or more of the 8 years before your retirement or disability. Similarly, if you are a surviving spouse of a farmer, you are treated as materially participating in a farming activity if the real property used in the activity meets the estate tax rules for special valuation of farm property passed from a qualifying decedent, and you actively manage the farm.

**Corporations.** A closely held corporation or a personal service corporation is treated as materially participating in an activity only if one or more shareholders holding more than 50% by value of the outstanding stock of the corporation materially participate in the activity.

A closely held corporation can also satisfy the material participation standard by meeting the first two requirements for the qualifying business exception from the at-risk limits. See *Special exception for qualified corporations* under *Activities Covered by the At-Risk Rules*, later.

#### **Real Estate Professional**

Generally, rental activities are passive activities even if you materially participated in them. However, if you qualified as a real estate professional, rental real estate activities in which you materially participated are not passive activities. For this purpose, each interest you have in a rental real estate activity is a separate activity, unless you choose to treat all interests in rental real estate activities as one activity. See the Instructions for Schedule E (Form 1040), Supplemental Income and Loss, for information about making this choice.

If you qualified as a real estate professional for 2010, report income or losses from rental real estate activities in which you materially participated as nonpassive income or losses, and complete line 43 of Schedule E (Form 1040). If you also have an unallowed loss from these activities from an earlier year when you did not qualify, see *Treatment of former passive activities* under *Passive Activities*, earlier.

**Qualifications.** You qualified as a real estate professional for the year if you met both of the following requirements.

- More than half of the personal services you performed in all trades or businesses during the tax year were performed in real property trades or businesses in which you materially participated.
- You performed more than 750 hours of services during the tax year in real property trades or businesses in which you materially participated.

Do not count personal services you performed as an employee in real property trades or businesses unless you were a 5% owner of your employer. You were a 5% owner if you owned (or are considered to have owned) more than 5% of your employer's outstanding stock, outstanding voting stock, or capital or profits interest.

If you file a joint return, do not count your spouse's personal services to determine whether you met the preceding requirements. However, you can count your spouse's participation in an activity in determining if you materially participated.

*Real property trades or businesses.* A real property trade or business is a trade or business that does any of the following with real property.

- Develops or redevelops it.
- Constructs or reconstructs it.
- Acquires it.
- Converts it.
- Rents or leases it.
- Operates or manages it.
- Brokers it.

**Closely held corporations.** A closely held corporation can qualify as a real estate professional if more than 50% of the gross receipts for its tax year came from real property trades or businesses in which it materially participated.

### Passive Activity Income and Deductions

In figuring your net income or loss from a passive activity, take into account only passive activity income and passive activity deductions.

**Self-charged interest.** Certain self-charged interest income or deductions may be treated as passive activity gross income or passive activity deductions if the loan proceeds are used in a passive activity.

Generally, self-charged interest income and deductions result from loans between you and a partnership or S corporation in which you had a direct or indirect ownership interest. This includes both loans you made to the partnership or S corporation and loans the partnership or S corporation made to you.

It also includes loans from one partnership or S corporation to another partnership or S corporation if each owner in the borrowing entity has the same proportional ownership interest in the lending entity.

**Exception.** The self-charged interest rules do not apply to your interest in a partnership or S corporation if the entity made an election under Regulations section 1.469-7(g) to avoid the application of these rules. For more details on the self-charged interest rules, see Regulations section 1.469-7.

### **Passive Activity Income**

Passive activity income includes all income from passive activities and generally includes gain from disposition of an interest in a passive activity or property used in a passive activity.

Passive activity income does not include the following items.

- Income from an activity that is not a passive activity. These activities are discussed under Activities That Are Not Passive Activities, earlier.
- Portfolio income. This includes interest, dividends, annuities, and royalties not derived in the ordinary course of a trade or business. It includes gain or loss from the disposition of property that produces these types of income or that is held for investment. The exclusion for portfolio income does not apply to self-charged interest treated as passive activity income. For more information on self-charged interest, see Self-charged interest, earlier.
- Personal service income. This includes salaries, wages, commissions, self-employment income from trade or business activities in which you materially participated, deferred compensation, taxable social security and other retirement benefits, and payments from partnerships to partners for personal services.
- Income from positive section 481 adjustments allocated to activities other than passive activities. (Section 481 adjustments are adjustments that must be made due to changes in your accounting method.)
- Income or gain from investments of working capital.

- Income from an oil or gas property if you treated any loss from a working interest in the property for any tax year beginning after 1986 as a nonpassive loss, as discussed in item (2) under Activities That Are Not Passive Activities, earlier. This also applies to income from other oil and gas property the basis of which is determined wholly or partly by the basis of the property in the preceding sentence.
- Any income from intangible property, such as a patent, copyright, or literary, musical, or artistic composition, if your personal efforts significantly contributed to the creation of the property.
- Any other income that must be treated as nonpassive income. See *Recharacteriza-tion of Passive Income*, later.
- Overall gain from any interest in a publicly traded partnership. See *Publicly Traded Partnerships (PTPs)* in the instructions for Form 8582.
- State, local, and foreign income tax refunds.
- Income from a covenant not to compete.
- Reimbursement of a casualty or theft loss included in gross income to recover all or part of a prior year loss deduction, if the loss deduction was not a passive activity deduction.
- Alaska Permanent Fund dividends.
- Cancellation of debt income, if at the time the debt is discharged the debt is not allocated to passive activities under the interest expense allocation rules. See chapter 4 of Publication 535, Business Expenses, for information about the rules for allocating interest.

**Disposition of property interests.** Gain on the disposition of an interest in property generally is passive activity income if, at the time of the disposition, the property was used in an activity that was a passive activity in the year of disposition. The gain generally is not passive activity income if, at the time of disposition, the property was used in an activity that was not a passive activity in the year of disposition. An exception to this general rule may apply if you previously used the property in a different activity.

**Exception for more than one use in the preceding 12 months.** If you used the property in more than one activity during the 12-month period before its disposition, you must allocate the gain between the activities on a basis that reasonably reflects the property's use during that period. Any gain allocated to a passive activity is passive activity income.

For this purpose, an allocation of the gain solely to the activity in which the property was mainly used during that period reasonably reflects the property's use if the fair market value of your interest in the property is not more than the lesser of:

- \$10,000, or
- 10% of the total of the fair market value of your interest in the property and the fair market value of all other property used in

that activity immediately before the disposition.

**Exception for substantially appreciated property.** The gain is passive activity income if the fair market value of the property at disposition was more than 120% of its adjusted basis and either of the following conditions applies.

- You used the property in a passive activity for 20% of the time you held your interest in the property.
- You used the property in a passive activity for the entire 24-month period before its disposition.

If neither condition applies, the gain is not passive activity income. However, it is treated as portfolio income only if you held the property for investment for more than half of the time you held it in nonpassive activities.

For this purpose, treat property you held through a corporation (other than an S corporation) or other entity whose owners receive only portfolio income as property held in a nonpassive activity and as property held for investment. Also, treat the date you agree to transfer your interest for a fixed or determinable amount as the disposition date.

If you used the property in more than one activity during the 12-month period before its disposition, this exception applies only to the part of the gain allocated to a passive activity under the rules described in the preceding discussion.

**Disposition of property converted to inventory.** If you disposed of property that you had converted to inventory from its use in another activity (for example, you sold condominium units you previously held for use in a rental activity), a special rule may apply. Under this rule, you disregard the property's use as inventory and treat it as if it were still used in that other activity at the time of disposition. This rule applies only if you meet all of the following conditions.

- At the time of disposition, you held your interest in the property in a dealing activity (an activity that involves holding the property or similar property mainly for sale to customers in the ordinary course of a trade or business).
- Your other activities included a nondealing activity (an activity that does not involve holding similar property for sale to customers in the ordinary course of a trade or business) in which you used the property for more than 80% of the period you held it.
- You did not acquire or hold your interest in the property for the main purpose of selling it to customers in the ordinary course of a trade or business.

## **Passive Activity Deductions**

Passive activity deductions include all deductions from activities that are passive activities for the current tax year and all deductions from passive activities that were disallowed under the passive loss rules in prior tax years and carried forward to the current tax year. They also include losses from dispositions of property used in a passive activity at the time of the disposition and losses from a disposition of less than your entire interest in a passive activity.

Passive activity deductions do not include the following items.

- Deductions for expenses (other than interest expense) that are clearly and directly allocable to portfolio income.
- Qualified home mortgage interest, capitalized interest expenses, and other interest expenses (other than self-charged interest) properly allocable to passive activities. For more information on self-charged interest, see *Self-charged interest* under *Passive Activity Income and Deductions*, earlier.
- Losses from dispositions of property that produce portfolio income or property held for investment.
- State, local, and foreign income taxes.
- Miscellaneous itemized deductions that may be disallowed because of the 2%-of-adjusted-gross-income limit.
- Charitable contribution deductions.
- Net operating loss deductions.
- Percentage depletion carryovers for oil and gas wells.
- Capital loss carrybacks and carryovers.
- Deductions and losses that would have been allowed for tax years beginning before 1987 but for basis or at-risk limits.
- Net negative section 481 adjustments allocated to activities other than passive activities. (Section 481 adjustments are adjustments required due to changes in accounting methods.)
- Casualty and theft losses, unless losses similar in cause and severity recur regularly in the activity.
- The deduction for one-half of self-employment tax.

# **Grouping Your Activities**

You can treat one or more trade or business activities, or rental activities, as a single activity if those activities form an appropriate economic unit for measuring gain or loss under the passive activity rules.

Grouping is important for a number of reasons. If you group two activities into one larger activity, you need only show material participation in the activity as a whole. But if the two activities are separate, you must show material participation in each one. On the other hand, if you group two activities into one larger activity and you dispose of one of the two, then you have disposed of only part of your entire interest in the activity. But if the two activities are separate and you dispose of one of them, then you have disposed of your entire interest in that activity.

Grouping can also be important in determining whether you meet the 10% ownership requirement for actively participating in a rental real estate activity.

#### **Appropriate Economic Units**

Generally, to determine if activities form an appropriate economic unit, you must consider all the relevant facts and circumstances. You can use any reasonable method of applying the relevant facts and circumstances in grouping activities. The following factors have the greatest weight in determining whether activities form an appropriate economic unit. All of the factors do not have to apply to treat more than one activity as a single activity. The factors that you should consider are:

- 1. The similarities and differences in the types of trades or businesses,
- 2. The extent of common control,
- 3. The extent of common ownership,
- 4. The geographical location, and
- 5. The interdependencies between or among activities, which may include the extent to which the activities:
  - a. Buy or sell goods between or among themselves,
  - b. Involve products or services that are generally provided together,
  - c. Have the same customers,
  - d. Have the same employees, or
  - e. Use a single set of books and records to account for the activities.

**Example 1.** John Jackson owns a bakery and a movie theater at a shopping mall in Baltimore and a bakery and movie theater in Philadelphia. Based on all the relevant facts and circumstances, there may be more than one reasonable method for grouping John's activities. For example, John may be able to group the movie theaters and the bakeries into:

- One activity,
- A movie theater activity and a bakery activity,
- A Baltimore activity and a Philadelphia activity, or
- Four separate activities.

**Example 2.** Betty is a partner in ABC partnership, which sells nonfood items to grocery stores. Betty is also a partner in DEF (a trucking business). ABC and DEF are under common control. The main part of DEF's business is transporting goods for ABC. DEF is the only trucking business in which Betty is involved. Based on the rules of this section, Betty treats ABC's wholesale activity and DEF's trucking activity as a single activity.

**Consistency and disclosure requirement.** Generally, when you group activities into appropriate economic units, you may not regroup those activities in a later tax year. You must meet any disclosure requirements of the Internal Revenue Service (IRS) when you first group your activities and when you add or dispose of any activities in your groupings.

However, if the original grouping is clearly inappropriate or there is a material change in the facts and circumstances that makes the original grouping clearly inappropriate, you must regroup the activities and comply with any disclosure requirements of the IRS.

See Disclosure Requirement, later.

**Regrouping by the IRS.** If any of the activities resulting from your grouping is not an appropriate economic unit and one of the primary purposes of your grouping (or failure to regroup) is to avoid the passive activity rules, the IRS may regroup your activities.

**Rental activities.** In general, you cannot group a rental activity with a trade or business activity. However, you can group them together if the activities form an appropriate economic unit and:

- The rental activity is insubstantial in relation to the trade or business activity,
- The trade or business activity is insubstantial in relation to the rental activity, or
- Each owner of the trade or business activity has the same ownership interest in the rental activity, in which case the part of the rental activity that involves the rental of items of property for use in the trade or business activity may be grouped with the trade or business activity.

**Example.** Herbert and Wilma are married and file a joint return. Healthy Food, an S corporation, is a grocery store business. Herbert is Healthy Food's only shareholder. Plum Tower, an S corporation, owns and rents out the building. Wilma is Plum Tower's only shareholder. Plum Tower rents part of its building to Healthy Food. Plum Tower's grocery store rental business and Healthy Food's grocery business are not insubstantial in relation to each other.

Herbert and Wilma file a joint return, so they are treated as one taxpayer for purposes of the passive activity rules. The same owner (Herbert and Wilma) owns both Healthy Food and Plum Tower with the same ownership interest (100% in each). If the grouping forms an appropriate economic unit, as discussed earlier, Herbert and Wilma can group Plum Tower's grocery store rental and Healthy Food's grocery business into a single trade or business activity.

Grouping of real and personal property rentals. In general, you cannot treat an activity involving the rental of real property and an activity involving the rental of personal property as a single activity. However, you can treat them as a single activity if you provide the personal property in connection with the real property or the real property in connection with the personal property.

**Certain activities may not be grouped.** In general, if you own an interest as a limited partner or a limited entrepreneur in one of the following activities, you may not group that activity with any other activity in another type of business.

- Holding, producing, or distributing motion picture films or video tapes.
- Farming.
- Leasing any section 1245 property (as defined in section 1245(a)(3) of the Internal Revenue Code). For a list of section 1245 property, see Section 1245 property under

Activities Covered by the At-Risk Rules, later.

- Exploring for, or exploiting, oil and gas resources.
- Exploring for, or exploiting, geothermal deposits.

If you own an interest as a limited partner or a limited entrepreneur in an activity described in the list above, you may group that activity with another activity in the same type of business if the grouping forms an appropriate economic unit as discussed earlier.

*Limited entrepreneur.* A limited entrepreneur is a person who:

- Has an interest in an enterprise other than as a limited partner, and
- Does not actively participate in the management of the enterprise.

#### Activities conducted through another entity.

A personal service corporation, closely held corporation, partnership, or S corporation must group its activities using the rules discussed in this section. Once the entity groups its activities, you, as the partner or shareholder of the entity, may group those activities (following the rules of this section):

- With each other,
- With activities conducted directly by you, or
- With activities conducted through other entities.



You may not treat activities grouped together by the entity as separate activities.

**Personal service and closely held corporations.** You may group an activity conducted through a personal service or closely held corporation with your other activities only to determine whether you materially or significantly participated in those other activities. See *Material Participation*, earlier, and *Significant Participation Passive Activities*, later.

**Publicly traded partnership (PTP).** You may not group activities conducted through a PTP with any other activity, including an activity conducted through another PTP.

**Partial dispositions.** If you dispose of substantially all of an activity during your tax year, you may treat the part disposed of as a separate activity. However, you can do this only if you can show with reasonable certainty:

- The amount of deductions and credits disallowed in prior years under the passive activity rules that is allocable to the part of the activity disposed of, and
- The amount of gross income and any other deductions and credits for the current tax year that is allocable to the part of the activity disposed of.

#### **Disclosure Requirement**

For tax years beginning after January 24, 2010, the following disclosure requirements for groupings apply. You are required to report certain changes to your groupings that occur during the tax year to the IRS. If you fail to report these changes, each trade or business activity or rental activity will be treated as a separate activity. You will be considered to have made a timely disclosure if you filed all affected income tax returns consistent with the claimed grouping and make the required disclosure on the income tax return for the year in which you first discovered the failure to disclose. If the IRS discovered the failure to disclose, you must have reasonable cause for not making the required disclosure.

New grouping. You must file a written statement with your original income tax return for the first tax year in which two or more activities are originally grouped into a single activity. The statement must provide the names, addresses, and employer identification numbers (EIN), if applicable, for the activities being grouped as a single activity. In addition, the statement must contain a declaration that the grouped activities make up an appropriate economic unit for the measurement of gain or loss under the passive activity rules.

Addition to an existing grouping. You must file a written statement with your original income tax return for the tax year in which you add a new activity to an existing group. The statement must provide the name, address, and EIN, if applicable, for the activity that is being added and for the activities in the existing group. In addition, the statement must contain a declaration that the activities make up an appropriate economic unit for the measurement of gain or loss under the passive activity rules.

**Regrouping.** You must file a written statement with your original income tax return for the tax year in which you regroup the activities. The statement must provide the names, addresses, and EINs, if applicable, for the activities that are being regrouped. If two or more activities are being regrouped into a single activity, the statement must contain a declaration that the regrouped activities make up an appropriate economic unit for the measurement of gain or loss under the passive activity rules. In addition, the statement must contain an explanation of the material change in the facts and circumstances that made the original grouping clearly inappropriate.

**Groupings by partnerships and S corporations.** Partnerships and S corporations are not subject to the rules for new grouping, addition to an existing grouping, or regrouping. Instead, they must comply with the disclosure instructions for grouping activities provided in their Form 1065, U.S. Return of Partnership Income, or Form 1120S, U.S. Income Tax Return for an S Corporation, whichever is applicable.

The partner or shareholder is not required to make a separate disclosure of the groupings disclosed by the entity unless the partner or shareholder:

- Groups together any of the activities that the entity does not group together,
- Groups the entity's activities with activities conducted directly by the partner or shareholder, or
- Groups an entity's activities with activities conducted through another entity.

A partner or shareholder may not treat activities grouped together by the entity as separate activities.

# Recharacterization of Passive Income

Net income from the following passive activities may have to be recharacterized and excluded from passive activity income.

Significant participation passive activities,

Keep for Your Records



#### Worksheet A. Significant Participation Passive Activities

Name of activity	(a) Hours of participation	(b) Net loss	(c) Net income	(d) Combine totals of cols. (b) and (c)
		( )		///////////////////////////////////////
		( )		///////////////////////////////////////
		( )		///////////////////////////////////////
		( )		///////////////////////////////////////
		( )		///////////////////////////////////////
		( )		///////////////////////////////////////
		( )		///////////////////////////////////////
Totals		( )		

- Rental of property when less than 30% of the unadjusted basis of the property is subject to depreciation,
- Equity-financed lending activities,
- Rental of property incidental to development activities,
- Rental of property to nonpassive activities, and
- Licensing of intangible property by pass-through entities.

If you are engaged in or have an interest in one of these activities during the tax year (either directly or through a partnership or an S corporation), combine the income and losses from the activity to determine if you have a net loss or net income from that activity.

If the result is a net loss, treat the income and losses the same as any other income or losses from that type of passive activity (trade or business activity or rental activity).

If the result is net income, do not enter any of the income or losses from the activity or property on Form 8582 or its worksheets. Instead, enter income or losses on the form and schedules you normally use. However, see *Significant Participation Passive Activities*, later, if the activity is a significant participation passive activity and you also have a net loss from a different significant participation passive activity.

Limit on recharacterized passive income. The total amount that you treat as nonpassive income under the rules described later in this discussion for significant participation passive activities, rental of nondepreciable property, and equity-financed lending activities cannot exceed the greatest amount that you treat as nonpassive income under any one of these rules.

**Investment income and investment expense.** To figure your investment interest expense limitation on Form 4952, treat as investment income any net passive income recharacterized as nonpassive income from rental of nondepreciable property, equity-financed lending activity, or licensing of intangible property by a pass-through entity.

#### Significant Participation Passive Activities

A significant participation passive activity is any trade or business activity in which you participated for more than 100 hours during the tax year but did not materially participate.

If your gross income from all significant participation passive activities is more than your deductions from those activities, a part of your net income from each significant participation passive activity is treated as nonpassive income.

**Corporations.** An activity of a personal service corporation or closely held corporation is a significant participation passive activity if both of the following statements are true.

- The corporation is not treated as materially participating in the activity for the year.
- One or more individuals, each of whom is treated as significantly participating in the activity, directly or indirectly hold (in total)

more than 50% (by value) of the corporation's outstanding stock.

**Worksheet A.** Complete Worksheet A, Significant Participation Passive Activities, on page 8, if you have income or losses from any significant participation activity. Begin by entering the name of each activity in the left column.

*Column (a).* Enter the number of hours you participated in each activity and total the column.

If the total is more than 500, do not complete Worksheet A or B. None of the activities are passive activities because you satisfy test 4 for material participation. (See *Material participation tests*, earlier.) Report all the income and losses from these activities on the forms and schedules you normally use. Do not include the income and losses on Form 8582.

*Column (b).* Enter the net loss, if any, from the activity. Net loss from an activity means either:

- The activity's current year net loss (if any) plus prior year unallowed losses (if any), or
- The excess of prior year unallowed losses over the current year net income (if any). Enter -0- here if the prior year unallowed loss is the same as the current year net income.

**Column (c).** Enter net income, if any, from the activity. Net income means the excess of the current year's net income from the activity over any prior year unallowed losses from the activity.

**Column (d).** Combine amounts in the *Totals* row for columns (b) and (c) and enter the total net income or net loss in the *Totals* row of column (d). If column (d) is a net loss, skip Worksheet B, Significant Participation Activities With Net Income. Include the income and losses in Worksheet 3 of Form 8582 (or Worksheet 2 of Form 8810).

If column (d) shows net income and you must complete Form 8582 because you have other passive activities to report, complete Worksheet B on page 10. However, you do not have to complete Form 8582 if column (d) shows net income and you have only significant participation activities. If you do not have to complete Form 8582, skip Worksheet B and report the net income and net losses from columns (b) and (c) on the forms and schedules you normally use.

**Worksheet B.** On Worksheet B on page 10, list only the significant participation passive activities that have net income as shown in column (c) of Worksheet A.

*Column (a).* Enter the net income of each activity from column (c) of Worksheet A.

**Column (b).** Divide each of the individual net income amounts in column (a) by the total of column (a). The result is a ratio. In column (b), enter the ratio for each activity as a decimal (rounded to at least three places). The total of these ratios must equal 1.000.

**Column (c).** Multiply the amount in the *Totals* row of column (d) of Worksheet A by each of the ratios in column (b). Enter the results in column (c).

**Column (d).** Subtract column (c) from column (a). To this figure, add the amount of prior year unallowed losses, if any, that reduced the current year net income. Enter the result in column (d). Enter these amounts on Worksheet 3 of Form 8582 or Worksheet 2 of Form 8810. (Also, see *Limit on recharacterized passive income,* earlier.)

### **Rental of Nondepreciable Property**

If you have net passive income (including prior year unallowed losses) from renting property in a rental activity, and less than 30% of the unadjusted basis of the property is subject to depreciation, you treat the net passive income as nonpassive income.

**Example.** Calvin acquires vacant land for \$300,000, constructs improvements at a cost of \$100,000, and leases the land and improvements to a tenant. He then sells the land and improvements for \$600,000, realizing a gain of \$200,000 on the disposition.

The unadjusted basis of the improvements (\$100,000) equals 25% of the unadjusted basis of all property (\$400,000) used in the rental activity. Calvin's net passive income from the activity (which is figured with the gain from the disposition, including gain from the improvements) is treated as nonpassive income.

#### Equity-Financed Lending Activities

If you have gross income from an equity-financed lending activity, the lesser of the net passive income or the equity-financed interest income is nonpassive income.

For more information, see Temporary Regulations section 1.469-2T(f)(4).

# Rental of Property Incidental to a Development Activity

Net income from this type of activity will be treated as nonpassive income if all of the following apply.

- You recognize gain from the sale, exchange, or other disposition of the rental property during the tax year.
- You started to rent the property less than 12 months before the date of disposition.
- You materially participated or significantly participated for any tax year in an activity that involved the performance of services for the purpose of enhancing the value of the property (or any other item of property if the basis of the property disposed of is determined in whole or in part by reference to the basis of that item of property).

For more information, see Regulations section 1.469-2(f)(5).

#### Rental of Property to a Nonpassive Activity

If you rent property to a trade or business activity in which you materially participated, net rental income from the property is treated as nonpassive income. This rule does not apply to net income from renting property under a written binding contract entered into before February 19, 1988. It also does not apply to property just described under *Rental of Property Incidental to a Development Activity*.

# Licensing of Intangible Property by Pass-Through Entities

Net royalty income from intangible property held by a pass-through entity in which you own an interest may be treated as nonpassive royalty income. This applies if you acquired your interest in the pass-through entity after the partnership, S corporation, estate, or trust created the intangible property or performed substantial services or incurred substantial costs for developing or marketing the intangible property.

This recharacterization rule does not apply if:

- 1. The expenses reasonably incurred by the entity in developing or marketing the property exceed 50% of the gross royalties from licensing the property that are includible in your gross income for the tax year, or
- Your share of the expenses reasonably incurred by the entity in developing or marketing the property for all tax years exceeded 25% of the fair market value of your interest in the intangible property at the time you acquired your interest in the entity.

For purposes of (2) above, capital expenditures are taken into account for the entity's tax year in which the expenditure is chargeable to a capital account, and your share of the expenditure is figured as if it were allowed as a deduction for the tax year.

## Dispositions

Any passive activity losses (but not credits) that have not been allowed (including current year losses) generally are allowed in full in the tax year you dispose of your entire interest in the passive (or former passive) activity. However, for the losses to be allowed, you must dispose of your entire interest in the activity in a transaction in which all realized gain or loss is recognized. Also, the person acquiring the interest from you must not be related to you. If you have a capital loss on the disposition of an interest in a passive activity, the loss may be limited by the capital loss rules. The limit is generally \$3,000 for individuals (\$1,500 in the case of married individuals filing separate returns). See Publication 544, Sales and Other Dispositions of Assets, for more information.

**Example.** Ray earned a \$60,000 salary and owned one passive activity through a 5% interest in the B Limited Partnership. In 2010, he sold his entire partnership interest to an unrelated person for \$30,000. His adjusted basis in the partnership interest was \$42,000, and he had carried over \$2,000 of passive activity losses from the activity.

Ray's deductible loss for 2010 is \$5,000, figured as follows:

\$30,000
42,000
\$12,000
3,000
\$9,000
\$3,000
2,000
\$5,000

Ray deducts the \$5,000 total current deductible loss in 2010. He must carry over the remaining \$9,000 capital loss, which is not subject to the passive activity loss limit. He will treat it like any other capital loss carryover.

Installment sale of an entire interest. If you sell your entire interest in a passive activity through an installment sale, to figure the loss for the current year that is not limited by the passive activity rules, multiply your overall loss (not including losses allowed in prior years) by a fraction. The numerator of the fraction is the gain recognized in the current year, and the denominator is the total gain from the sale minus all gains recognized in prior years.

**Example.** John Ash has a total gain of \$10,000 from the sale of an entire interest in a passive activity. Under the installment method he reports \$2,000 of gain each year, including the year of sale. For the first year, 20% (2,000/10,000) of the losses are allowed. For the second year, 25% (2,000/8,000) of the remaining losses are allowed.

**Partners and S corporation shareholders.** Generally, any gain or loss on the disposition of a partnership interest must be allocated to each trade or business, rental, or investment activity in which the partnership owns an interest. If you dispose of your entire interest in a partnership, the passive activity losses from the partnership that have not been allowed generally are allowed in full. They also will be allowed if the partnership (other than a PTP) disposes of all the property used in that passive activity.

If you do not dispose of your entire interest, the gain or loss allocated to a passive activity is treated as passive activity income or deduction in the year of disposition. This includes any gain recognized on a distribution of money from the partnership that you receive in excess of the adjusted basis of your partnership interest.

These rules also apply to the disposition of stock in an S corporation.

**Dispositions by gift.** If you give away your interest in a passive activity, the unused passive activity losses allocable to the interest cannot be deducted in any tax year. Instead, the basis of the transferred interest must be increased by the amount of these losses.

Dispositions by death. If a passive activity interest is transferred because the owner dies, unused passive activity losses are allowed (to a certain extent) as a deduction against the decedent's income in the year of death. The decedent's losses are allowed only to the extent they exceed the amount by which the transferee's basis in the passive activity has been increased under the rules for determining the basis of property acquired from a decedent. For example, if the basis of an interest in a passive activity in the hands of a transferee is increased by \$6,000 and unused passive activity losses of \$8,000 were allocable to the interest at the date of death, then the decedent's deduction for the tax year would be limited to \$2,000 (\$8,000 -\$6,000).

If you inherited property from a decedent who died in 2010, special rules may apply if the executor of the estate files Form 8939, Allocation of Increase in Basis for Property Received from a Decedent. The IRS will be issuing guidance on those rules and when available the information will be published in Publication 4895, Tax Treatment of Property Acquired from a Decedent Dying in 2010.

**Partial dispositions.** If you dispose of substantially all of an activity during your tax year, you may be able to treat the part of the activity disposed of as a separate activity. See *Partial* 



#### Worksheet B. Significant Participation Activities With Net Income

Name of activity with net income			(c) Nonpassive income See instructions	(d) Passive income Subtract col. (c) from col. (a		
Totals		1.000				

*dispositions* under *Grouping Your Activities*, earlier.

## How To Report Your Passive Activity Loss

More than one form or schedule may be required for reporting your passive activities. The actual number of forms depends on the number and types of activities you must report. Some forms and schedules that may be required are:

- Schedule C (Form 1040), Profit or Loss From Business,
- Schedule D (Form 1040), Capital Gains and Losses,
- Schedule E (Form 1040), Supplemental Income and Loss,
- Schedule F (Form 1040), Profit or Loss From Farming,
- Form 4797, Sales of Business Property,
- Form 6252, Installment Sale Income,
- Form 8582, Passive Activity Loss Limitations, and
- Form 8582-CR, Passive Activity Credit Limitations.

Regardless of the number or complexity of passive activities you have, you should use only one Form 8582. If you need additional lines for any of the Form 8582 worksheets, you can either use copies of Form 8582 page 2 or page 3, whichever is applicable, or your own schedule that is in the same format as the worksheet.

# Comprehensive Example

The following example shows how to report your passive activities. In addition to Form 1040, U.S. Individual Income Tax Return, Charles and Lily Woods use Form 8582 (to figure allowed passive activity deductions), Schedule E (to report rental activities and partnership activities), Form 4797 (to figure the gain and allowable loss from assets sold that were used in the activities), and Schedule D (to report the sale of partnership interests).

## **General Information**

Charles and Lily are married, file a joint return, and have combined wages of \$132,000 in 2010. They own interests in the activities listed below. They are at risk for their investment in the activities. They did not materially participate in any of the business activities. They actively participated in the rental real estate activities in 2010 and all prior years. Charles and Lily are not real estate professionals.

 Activity A is a rental real estate activity. The income and expenses are reported on Schedule E. Charles and Lily's records show a loss from operations of \$15,000 in 2010. Their records also show a gain of \$2,776 from the sale in January 2010 of section 1231 assets used in the activity. The section 1231 gain is reported in Part I of Form 4797 and is identified as being from a passive activity (FPA). For 2009, they completed the worksheets for Form 8582 and calculated that \$6,667 of Activity A's Schedule E loss for 2009 was disallowed by the passive activity rules. That loss is carried over to 2010 as a prior year unallowed loss and will be used to figure the allowed loss for 2010.

- Activity B is a rental real estate activity. Its income and expenses are reported on Schedule E. Charles and Lily's records show a loss from operations of \$11,600 in 2010. For 2009, they completed the worksheets for Form 8582 and calculated that \$8,225 of Activity B's Schedule E loss for 2009 was disallowed by the passive activity rules. That loss is carried over to 2010 as a prior year unallowed loss and will be used to figure the allowed loss for 2010.
- 3. Partnership #1 is a trade or business activity and is not a publicly traded partnership (PTP). Partnership #1 reports a \$4,000 distributive share of its 2010 profits to Charles and Lily in box 1 of Schedule K-1 (Form 1065), Partner's Share of Income, Deductions, Credits, etc. They report that profit on Schedule E. For 2009, they completed the worksheets for Form 8582 and calculated that \$2,600 of their distributive share of the loss from Partnership #1 in 2009 was disallowed by the passive activity rules. That loss is carried over to 2010 as a prior year unallowed loss for 2010.
- 4. Partnership #2 is a trade or business activity and also a PTP. In December 2010, Charles and Lily sold their entire interest in Partnership #2. To indicate they made an entire disposition of a passive activity, they enter EDPA on the appropriate lines. They do not report that sale on Form 8582 because Partnership #2 is a PTP. They recognize a long-term capital gain of \$15,300 (\$25,300 selling price minus \$10,000 adjusted basis) that they report on Schedule D. The partnership reports a \$1,200 distributive share of its 2010 losses to them in box 1 of Schedule K-1 (Form 1065). They report that loss on Schedule E. For 2009, they followed the instructions for Form 8582 and calculated that \$2,445 of their distributive share of Partnership #2's 2009 loss was disallowed by the passive activity rules. That loss is carried over from 2009 and reported on Schedule E as a loss for 2010. (For a discussion of PTPs, see the instructions for Form 8582.)
- 5. Partnership #3 is a single trade or business activity and is not a PTP. Charles and Lily's distributive share of partnership losses for 2010 reported in box 1 of Schedule K-1 (Form 1065) is \$6,000. Charles and Lily sold their entire interest in Partnership #3 in November 2010. To indicate they made an entire disposition of a passive activity, they enter EDPA on the appropriate lines. They recognize a \$4,000 (\$15,000 selling price minus \$11,000 adjusted basis) long-term capital gain, which they report on Schedule D.

For 2009, they completed the worksheets for Form 8582 and calculated that \$3,000 of their distributive share of the partnership's loss for 2009 was disallowed by the passive activity rules. That loss is carried over to 2010 as a prior year unallowed Schedule E loss.

6. Partnership #4 is a trade or business activity that is a limited partnership. Charles and Lily are limited partners who did not meet any of the material participation tests. Their distributive share of 2010 partnership loss, reported in box 1 of Schedule K-1 (Form 1065), is \$2,400. For 2009, they completed the worksheets for Form 8582 and calculated that \$1,500 of their distributive share of loss for 2009 was disallowed by the passive activity rules. That loss is carried over to 2010 as a prior year unallowed loss and will be used to figure the allowed loss for 2000.

#### Step One—Completing the Tax Forms Before Figuring the Passive Activity Loss Limits

For 2010, Charles and Lily complete the forms they usually use to report income or expenses from their activities. They enter their combined wages, \$132,000, on Form 1040. They complete Schedule D, line 8, showing long-term capital gains of \$15,300 from the disposition of Partnership #2 and \$4,000 from the disposition of Partnership #3. Partnership #2 is a PTP so it is not entered on Form 8582. The disposition of Partnership #3 is a disposition of an entire interest in an activity with an overall loss of \$5,000 (\$4,000 - \$3,000 - \$6,000) so that partnership also is not entered on Form 8582. They combine the PTP \$1,200 current year loss with its \$2,445 prior year loss and report the combined amount in column (f) on Schedule E, Part II, line 28. They also combine the Partnership #3 \$6,000 current year loss with its \$3,000 prior year loss, and enter the combined amount in column (h) on Schedule E, Part II, line 28, since they have an overall loss from that activity. Normally, current year and prior year losses should be entered on separate lines of Schedule E. For purposes of this example only, the amounts have been combined on one line. They enter the \$4,000 profit from Partnership #1 in column (g). Before completing the rest of Schedule E, Part II, they must complete Form 8582 to figure out how much of their losses from Partnerships #1 and #4 they can deduct.

They complete Schedule E, Part I, through line 22. Their rental activities are passive so they must complete Form 8582 to figure the deductible losses to enter on line 23.

They enter the gain from the sale of the section 1231 assets of Activity A on Form 4797.

# Step Two—Form 8582 and Its Worksheets

Charles and Lily now complete Form 8582 including the worksheets that apply to their passive activities. Because they are at risk for their investment in the activities, they do not need to complete Form 6198 before Form 8582. (The second part of this publication explains the at-risk rules.)

**Worksheet 1.** Worksheet 1 is for rental real estate activities with active participation. Charles and Lily enter the gains and losses from Activity A and Activity B on Worksheet 1. They enter all amounts from the activities even though they already reported the gain of \$2,776 from Activity A on Form 4797 because all income or loss from these activities must be taken into account to figure the loss allowed.

- 1. They write "Activity A" on the first line under "Name of activity." Then they enter:
  - a. \$2,776 gain in column (a) from Form 4797, line 2, column (g),
  - b. (\$15,000) loss in column (b) from Schedule E, line 22, column A, and
  - c. (\$6,667) prior year unallowed loss in column (c) from their 2009 worksheets.

They combine the three amounts. The result, (\$18,891), is an overall loss so they enter it in column (e).

- 2. Charles and Lily write "Activity B" on the second line under "Name of activity." Then they enter:
  - a. (\$11,600) loss in column (b) from Schedule E, line 22, column B, and
  - b. (\$8,225) prior year unallowed loss in column (c) from their 2009 worksheets.

Then they combine these two figures and enter the total loss, (\$19,825), in column (e).

- 3. They separately add the amounts in columns (a), (b), and (c).
  - a. They enter \$2,776 in column (a) on the *Total* line and also on Form 8582, Part I, line 1a.
  - b. They enter (\$26,600) in column (b) on the *Total* line and also on Form 8582, Part I, line 1b.
  - c. They enter (\$14,892) in column (c) on the *Total* line and also on Form 8582, Part I, line 1c.
- 4. They combine lines 1a, 1b, and 1c, Form 8582, and put the net loss, (\$38,716), on line 1d.

**Worksheet 3.** Partnership #1 and Partnership #4 are nonrental passive activities so Charles and Lily enter the appropriate information about those activities on Worksheet 3 in the same way they reported their rental activities on Worksheet 1. Then they enter the totals on Form 8582, Part I, lines 3a through 3d.

**Reporting income from column (d), Worksheets 1 and 3.** Activities that have an overall gain in column (d) are not used any further in the calculations for Form 8582. At this point, all income and losses from those activities should be entered on the forms or schedules that would normally be used. Charles and Lily have one activity with an overall gain (4,000 - 22,600 =1,400). This is Partnership #1, which is shown in Worksheet 3. They already reported the \$4,000 income from this activity on Schedule E, Part II. They now enter the entire \$2,600 loss on Schedule E, Part II, as well.

# Step Three—Completing Form 8582

Next, Charles and Lily complete Form 8582, Part II, to determine the amount they can deduct for their net losses from real estate activities with active participation (Activities A and B). They enter all amounts as though they were positive (without brackets around losses). They then complete Form 8582, Part IV.

- They enter \$38,716 on line 5 since this is the smaller of the loss on line 1d or the loss on line 4.
- They enter \$150,000 on line 6 since they are married and filing a joint return.
- They enter \$138,655, their modified adjusted gross income, on line 7. (See page 4 for discussion of modified adjusted gross income.) The \$138,655 is made up of their wages, \$132,000, plus their overall gain of \$11.655 from Partnership #2, a PTP, less their \$5,000 overall loss from Partnership #3. On Schedule D, they reported long-term gains of \$15,300 from the PTP disposition and \$4,000 from the Partnership #3 disposition. On Schedule E, they combined the PTP 2010 loss of \$1,200 with its 2009 loss of \$2,445, and combined the Partnership #3 2010 loss of \$6,000 with its 2009 loss of \$3,000. Netting these amounts gives them the PTP overall gain of \$11,655 (\$15,300 - \$1,200 - \$2,445) and the Partnership #3 overall loss of \$5,000 (\$4,000 - \$6,000 - \$3,000) that were used in figuring modified adjusted aross income.
- They subtract line 7 from line 6 and enter the result, \$11,345, on line 8.
- They multiply line 8 by 50% and enter the result, \$5,673, on line 9.
- They enter the smaller of line 5 or line 9, \$5,673, on line 10.
- They add the income on lines 1a and 3a and enter the result, \$6,776, on line 15.
- They add lines 10 and 15 and enter the result, \$12,449, on line 16.

#### Step Four—Completing Worksheet 4

Charles and Lily must complete Worksheet 4 because they entered an amount on Form 8582, line 10, and have two activities, each with an overall loss in Worksheet 1, column (e). Worksheet 4 allocates the amount on line 10 (their special allowance for active participation rental real estate activities) between Activity A and Activity B.

- In the two left columns, they write the name of each activity, A and B, and the schedule and line number on which each activity is reported.
- They fill in column (a) with the losses from Worksheet 1, column (e). They add up the

amounts, and enter the result, \$38,716, in the *Total* line without brackets.

- They figure the ratios for column (b) by dividing each amount in column (a) by the amount on the column (a) *Total* line. They enter each result in column (b). The total of the ratios must equal 1.00.
- They multiply the amount from line 10, Form 8582, \$5,673, by each of the ratios in Worksheet 4, column (b) and enter the results on the appropriate line in column (c). The total must equal \$5,673.
- They subtract column (c) from column (a) and enter each result in column (d).

# Step Five—Completing Worksheet 5

Worksheet 5 must be completed if any activity has an overall loss in Worksheet 3, column (e), or a loss in Worksheet 4, column (d) (or Worksheet 1, column (e), if Worksheet 4 was not needed). This worksheet allocates the unallowed loss among the activities with an overall loss. Charles and Lily complete Worksheet 5 with the activities from Worksheet 4 and the one activity showing a loss in Worksheet 3, column (e). They write the name of each activity and the schedule or form and the line number on which each loss will be reported in the two left columns of Worksheet 5.

- In column (a), they enter the losses from Worksheet 3, column (e) and Worksheet 4, column (d). These losses are entered as positive numbers, not in brackets. They add the numbers and enter the total, \$36,943, on the *Total* line.
- 2. They divide each of the losses in column (a) by the amount on the column (a) *Total* line, and enter each result in column (b). The ratios must total 1.00.
- Now they use the computation worksheet for column (c) (see the worksheet in the instructions for Form 8582) to figure the unallowed loss to allocate in column (c).
  - a. On line A of the computation worksheet, they enter the amount from line 4 of Form 8582, \$41,216, as a positive number.
  - b. On line B, they enter the amount from line 10 of Form 8582, \$5,673.
  - c. They subtract line B from line A and enter the result, \$35,543, on line C. This is the total unallowed loss.

They multiply line C, \$35,543, by each of the ratios in column (b) and enter the results in column (c). These amounts are the unallowed losses from each activity and must add up to \$35,543.

# Step Six—Using Worksheets 6 and 7

Charles and Lily now decide whether they must use Worksheet 6, Worksheet 7, or both to figure their allowed losses. If the loss from any activity entered on Worksheet 5 is reported on only one form or schedule, then Worksheet 6 is used for that activity. If an activity has a loss that is reported on two or more schedules or forms (for example, a loss that must be reported partly on Schedule C and partly on Form 4797), Worksheet 7 is used for that activity. All of the activities Charles and Lily entered on Worksheet 5 will be reported on Schedule E. Therefore, they use Worksheet 6 to figure the allowed loss for each activity.

**Worksheet 6.** They complete Worksheet 6 with the activities from Worksheet 5.

- They write the name of each activity and the schedule and line number to be used in the two left columns of Worksheet 6.
- In column (a), they enter the total loss for each activity. This includes the current year loss plus the prior year unallowed loss. They find these amounts by adding columns (b) and (c) on Worksheets 1 and 3.

- In column (b), they enter the unallowed loss for each activity already figured in Worksheet 5, column (c). They must save this information to use next year in figuring their passive losses.
- In column (c), they figure their allowed losses for 2010 by subtracting their unallowed losses, column (b), from their total losses, column (a). These allowed losses are entered on the appropriate schedules.

**Reporting allowed losses.** Charles and Lily enter their allowed losses from Activities A and B on Schedule E, Part I, line 23, because these are rental properties. They report their allowed loss from Partnership #4 on Schedule E, Part II, line 28D.

#### Step Seven—Finishing the Reporting of the Passive Activities

Charles and Lily summarize the entries on Schedule E, Schedule D, and Form 4797, and enter the amounts on the appropriate lines of their Form 1040. They enter:

- The total Schedule D gain, \$22,076, on line 13, and
- The Schedule E loss, (\$21,094), on line 17.

Charles and Lily are now able to complete their tax return, having correctly limited their losses from their passive activities.

<b>1040</b>		ent of the Treasury-Internal Reven		urn 20	10	(99)	IBS Use Only-Do	not write o	or staple in this space.	
		e year Jan. 1-Dec. 31, 2010, or oth			, 2010, e	()	, 20		OMB No. 1545-0074	
Name,		irst name and initial		Last name	, 2010, 0	inding	, 20	Yours	social security numbe	er
Address,	Cha	arles		Woods					23 00 456	57
and SSN <sup>T</sup>		nt return, spouse's first name a	nd initial	Last name					e's social security nu	•
c	Lily			Woods				5	67 00 123	34
See separate L		address (number and street). I	f you have a P.	L O. box, see instr	ructions.		Apt. no.		Make sure the SSN(s)	
instructions.		25 Country Road							and on line 6c are co	
l	City, t	own or post office, state, and 2	IP code. If you	have a foreign a	address, see	instructior	IS.		ng a box below will n	ot
Presidential	0	rtown, VA 22306							e your tax or refund.	
Election Campaign	► Ch	neck here if you, or your sp	ouse if filing jo	ointly, want \$3	to go to th	nis fund		·	You 💭 Spou	se
Filing Status	1	Single			4				person). (See instructio	,
		Married filing jointly (ev	-	,				hild but	not your dependent, en	ter this
Check only one box.	3	Married filing separately	y. Enter spous	se's SSN abov			name here.		al a set a la Mal	
		and full name here. ►			5		ying widow(er) wit	n aepen		
Exemptions	6a	Vourself. If someone	can claim yo	ou as a depend	dent, <b>do no</b>	t check b	oox 6a	· · }	Boxes checked on 6a and 6b	2
	b c	Dependents:						<u>.                                    </u>	No. of children on 6c who:	
		•		ependent's curity number	(3) Depend relationship		qualifying for child tax o		<ul> <li>lived with you</li> </ul>	
	(1) First					-	(see page 15)		<ul> <li>did not live with you due to divorce</li> </ul>	
If more than four									or separation (see instructions)	
dependents, see									Dependents on 6c	
instructions and check here ►									not entered above	
	d	Total number of exemption	ons claimed						Add numbers on lines above	2
	7	Wages, salaries, tips, etc						7	132,000	)
Income	8a	Taxable interest. Attach		. ,				8a	,	
	b	Tax-exempt interest. Do		•	8b					
Attach Form(s)	9a	Ordinary dividends. Attac						9a		
W-2 here. Also attach Forms	b	· · · · · · ·			9b					
W-2G and	10	Taxable refunds, credits, or offsets of state and local income taxes						10		
1099-R if tax	11							11		
was withheld.	12	Business income or (loss). Attach Schedule C or C-EZ								
	13	Capital gain or (loss). Atta	ach Schedule	D if required.	If not requi	red, chec	k here 🕨 🗌	13	22,076	3
If you did not	14	Other gains or (losses). A	ttach Form 47	797				14		
get a W-2, see page 20.	15a	IRA distributions . 15a b Taxable amount					15b			
1.3	16a	Pensions and annuities	16a		b Ta	axable am	ount	16b		
	17	Rental real estate, royaltie	es, partnershi	ps, S corporat	tions, trusts	s, etc. Att	ach Schedule E	17	(21,094)	)
Enclose, but do not attach, any	18	Farm income or (loss). At	tach Schedule	eF				18		
payment. Also,	19	Unemployment compens	ation	· · · ·				19		_
please use	20a		20a		<b>b</b> Ta	axable am	ount	20b		
Form 1040-V.	21	Other income. List type a			04 T			21	170.000	
	22	Combine the amounts in the					total income	22	132,982	
Adjusted	23	•						-		
Gross	24	Certain business expenses of fee-basis government officia		•						
Income	95	<b>U</b>						-		
	25 26	Health savings account d Moving expenses. Attach						-		
	20	One-half of self-employm				_		-		
	28	Self-employed SEP, SIMI						-		
	29	Self-employed health inst	-	-				-		
	30	Penalty on early withdraw						-		
	31a	Alimony paid <b>b</b> Recipier			31a			-		
	32	IRA deduction								
	33	Student loan interest ded								
	34	Tuition and fees. Attach F								
	35	Domestic production activit	ies deduction.	Attach Form 8	903 <b>35</b>					
	36	Add lines 23 through 31a	and 32 throu	igh 35				36		
	37	Subtract line 36 from line	22. This is yo	our adjusted g	gross inco	me .	🕨	37	132,982	)
For Disclosure, Pr	ivacy A	ct, and Paperwork Reduc	tion Act Not	ice, see sepa	rate instru	ctions.	Cat. No. 1	320B	Form <b>1040</b>	(2010)

#### SCHEDULE D (Form 1040)

#### Department of the Treasury Internal Revenue Service (99) Name(s) shown on return

# **Capital Gains and Losses**

Attach to Form 1040 or Form 1040NR. See Instructions for Schedule D (Form 1040).
 Use Schedule D-1 to list additional transactions for lines 1 and 8.



Your social security number 123-00-4567

Charles and Lily Woods	

	(a) Description of property (Example: 100 sh. XYZ Co.)	(b) Date acquired (Mo., day, yr.)	(c) Date s (Mo., day,		(d) Sales price (see page D-7 of the instructions)	(e) Cost or other bas (see page D-7 of the instructions)	sis	(f) Gain or (loss) Subtract (e) from (d)	
1									
2	Enter your short-term totals, if any, line 2			2					
3	Total short-term sales price amou2 in column (d)	Ints. Add line	s 1 and	3					
4	Short-term gain from Form 6252 and	l short-term g	ain or (lo:	ss) f	rom Forms 4684, 678	31, and 8824 .	4		
5	Net short-term gain or (loss) fro Schedule(s) K-1						5		
6	Short-term capital loss carryover. Carryover Worksheet on page D-7						6	(	)
7	Net short-term capital gain or (los	s). Combine l	ines 1 th	roug	gh 6 in column (f) .		7		

#### Part II Long-Term Capital Gains and Losses – Assets Held More Than One Year

	(a) Description of property (Example: 100 sh. XYZ Co.)	(b) Date acquired (Mo., day, yr.)	(c) Date sold (Mo., day, yr.)	(d) Sales price (see page D-7 of the instructions)	(5	Cost or other bas see page D-7 of ne instructions)	sis	(f) Gain or (loss) Subtract (e) from (d)
8	Partnership #2 EDPA	12-02-04	12-02-04 12-02-10			10,000		15,300
Par	tnership #3 EDPA	12-15-05	11-18-10	15,000		11,000		4,000
9	Enter your long-term totals, if any, line 9							
10	Total long-term sales price amour 9 in column (d).			40,300				
11	Gain from Form 4797, Part I; long- (loss) from Forms 4684, 6781, and 88						11	2,776
12	12 Net long-term gain or (loss) from partnerships, S corporations, estates, and trusts from Schedule(s) K-1							
13	13 Capital gain distributions. See page D-2 of the instructions							
14	14 Long-term capital loss carryover. Enter the amount, if any, from line 15 of your Capital Loss Carryover Worksheet on page D-7 of the instructions						14 (	)
15	Net long-term capital gain or (loss on the back .		15	22,076				
For Paperwork Reduction Act Notice, see your tax return instructions. Cat. No. 11338H						S	chedule D (Form 1040) 2010	

SCHEDULE	Е
(Form 1040)	

Charles and Lily Woods

## **Supplemental Income and Loss**

(From rental real estate, royalties, partnerships, S corporations, estates, trusts, REMICs, etc.)

OMB No. 1545-0074

Department of the Treasury	
Internal Revenue Service (99)	Attach to Fo
Name(s) shown on return	

orm 1040, 1040NR, or Form 1041. ► See Instructions for Schedule E (Form 1040). Attachment Sequence No. 13 Your social security number

123-00-4567

Par	t I Income or Loss From Renta Schedule C or C-EZ (see page									e
1	List the type and address of eac	h ren	tal real estate property:	2 For ea	ach rental real estate	propert	y		Yes	No
Α	Brick Duplex 6924 26 Country Road listed on line 1, did you or your f				your far	ńily			~	
~	Anytown, VA 22306 use it during the tax year for per purposes for more than the grea						Α			
в	Condo 6915 Country Road			• 1/ o	lays <b>or</b>	9				~
	Anytown VA, 22	306		• 10%	6 of the total days re	ented at	t fair	В		
С				rent	tal value?					
					bage E-3)			С		
Incor	ne:			Properties				Tota		
			A	В	C		· · · · · ·	olumns A		· · · · · · · · · · · · · · · · · · ·
3	Rents received	3	25,000	8,300		3		3	3,300	2
_ 4	Royalties received	4				4	ŀ			
-	nses:	_	600	010						
5	Advertising	5	600	210						
6	Auto and travel (see page E-4) .	6	1500	EOE						
7	Cleaning and maintenance	7	1,500	525						
8		8	1,200	420						
9		9	2,000	700 390						
10		10	1,000	590						
11	Management fees	11								
12	Mortgage interest paid to	10	9,000	8,510			_		17,510	
10	banks, etc. (see page E-5) Other interest	12 13	9,000	0,010		1:	2		17,010	
13		13	700	245						
14 15		14	600	243						
15 16		15	2,000	700						
17		17	2,400	840						
18	Other (list) ► Wages and salaries	17	9,000	3,150						
10		-	0,000	0,100						
		18								
19	Add lines 5 through 18	19	30,000	15,900		1	9	4	5,900	0
20	Depreciation expense or						-		-,	
20		20	10,000	4,000		2	0	1	4,000	0
21		21	40,000	19,900						
22	Income or (loss) from rental real									
	estate or royalty properties. Subtract line 21 from line 3 (rents)									
	or line 4 (royalties). If the result is									
	a (loss), see page E-5 to find out									
		22	(15,000)	(11,600)						
23	Deductible rental real estate loss.									
20	Caution. Your rental real estate loss.									
	on line 22 may be limited. See page									
	E-5 to find out if you must file <b>Form</b>									
	8582. Real estate professionals									
	must complete line 43 on page 2 .	23 (	6,155 )(	3,546	)(	)				
24	Income. Add positive amounts sh	nown	on line 22. Do not includ	le any losses		. 2				
25	Losses. Add royalty losses from lin	e 22 a	and rental real estate losse	s from line 23.	. Enter total losses h	ere 2	5 (		9,70	)1 )
26	Total rental real estate and royalty	/ inco	ome or (loss). Combine lin	ies 24 and 25.	Enter the result here	ə. If 🛛				
	Parts II, III, IV, and line 40 on page 2								0 7 6	
	Form 1040NR, line 18. Otherwise, in	clude	this amount in the total or	n line 41 on pa	age 2	. 2	6	(	9,701	)

For Paperwork Reduction Act Notice, see your tax return instructions.

Cat. No. 11344L

Schedule E (Form 1040) 2010

Schedu	ıle E (Form 1040) 2010						Attachm	ent Sequence	No. <b>1</b> :	3	Pa	age <b>2</b>
	s) shown on return. Do not enter name a	and social sec	urity number if s	hown on ot	her side.				Your	social secu	-	
	rles and Lily Woods									123-00	0-4567	
	on. The IRS compares amour	-	-									
Part											tivity for whic	h
07	any amount is not at risk,											
27	Are you reporting any loss										res ⊓ N	lo
	unallowed loss from a pas partnership expenses? If ye								mbur	sea 🖂		Ŭ
	· · · · ·		<u>, , , , , , , , , , , , , , , , , , , </u>	page L	(b) Enter	P for	(c) Check		d) Em	ployer	(e) Check	if
28	(a)	Name			partnersh for S corp		foreign partnersh		dentifio num		any amoun not at risl	
Α	Partnership #2 (EDPA)				P					72810		
В	Partnership #3 (EDPA)				P					76243		
<u> </u>	Partnership #1				P P					66650		
D	Partnership #4 Passive Income a	nd Loss			r		Nonnassi	ve Income		35837		
	(f) Passive loss allowed		ssive income	(b)	Nonpassiv			ection 179 exp			npassive incom	
	(attach Form 8582 if required)		chedule K-1		m Schedule			tion from For			Schedule K-1	
Α	From PTP (3,645)									+		
В					(9,0	000)						
С	(2,600)		4,000									
D	(148)											<u> </u>
29a	Totals		4,000	_	(0)							
b	Totals (6,393)	0.000				000)				80	4,000	-
30 31	Add columns (g) and (j) of lin Add columns (f), (h), and (i) o					• •				_	5,393	$\rightarrow$
32	Total partnership and S c					 lines	 30 and 3	 31 Enter tl			0,000	<u> </u>
	result here and include in the									32	(11,393)	
Part												
33			(a) Name	9							mployer tion number	
Α												
В												
	Passive In	come and	Loss				No	npassive	ncor	ne and Lo	SS	
	(c) Passive deduction or loss al (attach Form 8582 if requir			ssive incom			(e) Deduction from Scheo				ncome from dule K–1	
•					·				_			
A B									-			+
34a	Totals											<u> </u>
b	Totals				<b>-</b>							
35	Add columns (d) and (f) of lin								35			L.
36	Add columns (c) and (e) of lir					· ·			36	(		
37	Total estate and trust inco include in the total on line 41	•	ss). Combine	e lines 3	5 and 36	Ente	er the resu	It here and	37			
Part			state Morto	age Inv	 vestmen	t Co	nduits (R	EMICs)-	-		der	
38	<b>(a)</b> Name	(b) Employe	r identification	(c) Exces	s inclusion	from	(d) Taxable i	ncome (net los	s)	(e) Inc	ome from	
	(a) Name	nu	mber	(see	<b>ules Q,</b> line e page E-8)	20	from Sched	lules Q, line 1	<b>D</b>	Schedule	es Q, line 3b	
	<b>O</b>									ļ		<u> </u>
39 Part	Combine columns (d) and (e)	only. Ente	r the result h	ere and I	nclude in	the to	otal on line	41 below	39			
40	V Summary Net farm rental income or (lo	ss) from <b>F</b>	orm 4835 Al	so comp	lete line 4	12 hel	0₩		40			<u> </u>
41	Total income or (loss). Combine lines 2	,		•				 40NR. line 18 ▶			(21,094)	-
42	Reconciliation of farming a	and fishing	n income. F	nter vou	aross	,		,		-	, ,	
	farming and fishing income r		-		•							
	K-1 (Form 1065), box 14, cod	e B; Sched	ule K-1 (Form	1120S),	box 17,							
	code U; and Schedule K-1 (Fe	orm 1041),	line 14, code	F (see pa	ige E-8)	42						
43	Reconciliation for real estate	•										
	professional (see page E-2), en											
	anywhere on Form 1040 or Form in which you materially participa					43						
				.,						Cale a duda	E (Earm 1040)	0010

Schedule E (Form 1040) 2010

Form <b>4/J</b>	Form	4797
-----------------	------	------

Department of the Treasury Internal Revenue Service (99)

1

# Sales of Business Property

OMB No. 1545-0184

123-00-4567

(Also Involuntary Conversions and Recapture Amounts Under Sections 179 and 280F(b)(2))

► Attach to your tax return. ► See separate instructions.

	2010								
	Attachment								
	Sequence No. 27								
Identifying number									

Name(s) shown on return Charles and Lily Woods

Enter the gross proceeds from sales or exchanges reported to you for 2010 on Form(s) 1099-B or 1099-S (or substitute statement) that you are including on line 2, 10, or 20 (see instructions)

 substitute statement) that you are including on line 2, 10, or 20 (see instructions)
 1

 Part I
 Sales or Exchanges of Property Used in a Trade or Business and Involuntary Conversions From Other

 Than Casualty or Theft—Most Property Held More Than 1 Year (see instructions)

Activity A       Image: Activity A       Image: Activity A         3       Gain, if any, from Form 4684, line 42       Image: Activity A       Image: Activity A         3       Gain, if any, from Form 4684, line 42       Image: Activity A       Image: Activity A         4       Section 1231 gain from installment sales from Form 6252, line 26 or 37       Image: Activity A       Image: Activity A         5       Section 1231 gain or (loss) from like-kind exchanges from Form 8824       Image: Activity A       Image: Activity A         6       Gain, if any, from line 32, from other than casualty or theft.       Image: Activity A       Image: Activity A				горену пе		ieal (see instru			
Activity A       3       Gain, if any, from Form 4684, line 42       3         3       Gain, if any, from form installment sales from Form 6252, line 26 or 37.       3         4       Section 1231 gain or (loss) from like-kind exchanges from Form 824.       5         5       Gain, if any, from ibre than easualty or theth.       6         7       Combine lines 2 through 6. Enter the gain or (loss) here and on the appropriate line as follows:       7         9       Partnerships (except electing large partnerships) and S corporations. Report the gain or (loss) following the instructions for form 1065. Schedule (K, line 10, or Form 11205. Schedule (K, line 9. Sk) filmes 8, 9, 11, and 12 below.         1       Inis 11 below and skip lines 8 and 9. If line 7 is gain and you did not have any prior year section 1231 losses, or they were recaptured in an earlier year, enter the gain from line 7 on sine 12 below.       8         9       Subtract line 8 from line 7. If zero or less, enter -0. If line 9 is zero, enter the gain from line 7 on line 12 below. If line 9 is more than zero, enter the anount from line 8 on line 12 below and enter the gain from line 9 as a long-term capital gain on the Schedule D filed with your return gene instructions).       9         9       Subtract line 8 from line 7. If zero or less, enter +0.       11 line 9 is zero, enter the gain from line 7 on line 12 below. If line 9 is a long-term capital gain on the Schedule D filed with your return gene instructions).       9         9       Image and losses not included on lines 11 through 16 (include property	2	., .				allowed or allowable since	basis, plus improvements	s and	Subtract (f) from the
Activity A       3       Gain, if any, from Form 4684, line 42       3         3       Gain, if any, from form installment sales from Form 6252, line 26 or 37.       3         4       Section 1231 gain or (loss) from like-kind exchanges from Form 824.       5         5       Gain, if any, from ibre than easualty or theth.       6         7       Combine lines 2 through 6. Enter the gain or (loss) here and on the appropriate line as follows:       7         9       Partnerships (except electing large partnerships) and S corporations. Report the gain or (loss) following the instructions for form 1065. Schedule (K, line 10, or Form 11205. Schedule (K, line 9. Sk) filmes 8, 9, 11, and 12 below.         1       Inis 11 below and skip lines 8 and 9. If line 7 is gain and you did not have any prior year section 1231 losses, or they were recaptured in an earlier year, enter the gain from line 7 on sine 12 below.       8         9       Subtract line 8 from line 7. If zero or less, enter -0. If line 9 is zero, enter the gain from line 7 on line 12 below. If line 9 is more than zero, enter the anount from line 8 on line 12 below and enter the gain from line 9 as a long-term capital gain on the Schedule D filed with your return gene instructions).       9         9       Subtract line 8 from line 7. If zero or less, enter +0.       11 line 9 is zero, enter the gain from line 7 on line 12 below. If line 9 is a long-term capital gain on the Schedule D filed with your return gene instructions).       9         9       Image and losses not included on lines 11 through 16 (include property	S	ection 1231 Assets	01-05-04	01-08-10	6.000		3.	224	2,776
4       Section 1231 gain from installment sales from Form 6252, line 26 or 37.       4         5       Section 1231 gain form installment sales from Form 6252, line 26 or 37.       5         6       Gain, if any, from line 32, from other than casually or theft.       5         7       Combine lines 2 through 6. Enter the gain or (loss) here and on the appropriate line as follows:       7       2.7776         Partnerships (except electing large partnerships) and S corporations. Report the gain or (loss) following the instructions for Form 1055, Schedule K, line 9. Skip lines 8, p11, and 12 below.       7       2.7776         Individuals, partners, S corporation shareholders, and all others. If line 7 is a calin and you did not have any prior year section 1231 losses from prior years (see instructions)       8       9         9       Nonrecaptured net section 1231 losses from prior years (see instructions).       8       9         9       sinder and an out from line 8 on line 12 below and enter the gain from line 7 on line 12 below. If line 9 is zero, enter the gain form line 7 on line 12 below. If line 9 is and losses set line 8 on line 12 below and enter the gain from line 9 as a long-term capital gain on the Schedule D filed with your return (see instructions).       9         Part II       Ordinary Gains and Losses (see instructions)       11       11       11       11       11       11       11       11       11       11       11       11       11       11       12	A	ctivity A					,		
4       Section 1231 gain from installment sales from Form 6252, line 26 or 37.       4         5       Section 1231 gain form installment sales from Form 6252, line 26 or 37.       5         6       Gain, if any, from line 32, from other than casually or theft.       5         7       Combine lines 2 through 6. Enter the gain or (loss) here and on the appropriate line as follows:       7       2.7776         Partnerships (except electing large partnerships) and S corporations. Report the gain or (loss) following the instructions for Form 1055, Schedule K, line 9. Skip lines 8, p11, and 12 below.       7       2.7776         Individuals, partners, S corporation shareholders, and all others. If line 7 is a calin and you did not have any prior year section 1231 losses from prior years (see instructions)       8       9         9       Nonrecaptured net section 1231 losses from prior years (see instructions).       8       9         9       sinder and an out from line 8 on line 12 below and enter the gain from line 7 on line 12 below. If line 9 is zero, enter the gain form line 7 on line 12 below. If line 9 is and losses set line 8 on line 12 below and enter the gain from line 9 as a long-term capital gain on the Schedule D filed with your return (see instructions).       9         Part II       Ordinary Gains and Losses (see instructions)       11       11       11       11       11       11       11       11       11       11       11       11       11       11       12		•							
4       Section 1231 gain from installment sales from Form 6252, line 26 or 37.       4         5       Section 1231 gain form installment sales from Form 6252, line 26 or 37.       5         6       Gain, if any, from line 32, from other than casually or theft.       5         7       Combine lines 2 through 6. Enter the gain or (loss) here and on the appropriate line as follows:       7       2.7776         Partnerships (except electing large partnerships) and S corporations. Report the gain or (loss) following the instructions for Form 1055, Schedule K, line 9. Skip lines 8, p11, and 12 below.       7       2.7776         Individuals, partners, S corporation shareholders, and all others. If line 7 is a calin and you did not have any prior year section 1231 losses from prior years (see instructions)       8       9         9       Nonrecaptured net section 1231 losses from prior years (see instructions).       8       9         9       sinder and an out from line 8 on line 12 below and enter the gain from line 7 on line 12 below. If line 9 is zero, enter the gain form line 7 on line 12 below. If line 9 is and losses set line 8 on line 12 below and enter the gain from line 9 as a long-term capital gain on the Schedule D filed with your return (see instructions).       9         Part II       Ordinary Gains and Losses (see instructions)       11       11       11       11       11       11       11       11       11       11       11       11       11       11       12									
4       Section 1231 gain from installment sales from Form 6252, line 26 or 37.       4         5       Section 1231 gain form installment sales from Form 6252, line 26 or 37.       5         6       Gain, if any, from line 32, from other than casually or theft.       5         7       Combine lines 2 through 6. Enter the gain or (loss) here and on the appropriate line as follows:       7       2.7776         Partnerships (except electing large partnerships) and S corporations. Report the gain or (loss) following the instructions for Form 1055, Schedule K, line 9. Skip lines 8, p11, and 12 below.       7       2.7776         Individuals, partners, S corporation shareholders, and all others. If line 7 is a calin and you did not have any prior year section 1231 losses from prior years (see instructions)       8       9         9       Nonrecaptured net section 1231 losses from prior years (see instructions).       8       9         9       sinder and an out from line 8 on line 12 below and enter the gain from line 7 on line 12 below. If line 9 is zero, enter the gain form line 7 on line 12 below. If line 9 is and losses set line 8 on line 12 below and enter the gain from line 9 as a long-term capital gain on the Schedule D filed with your return (see instructions).       9         Part II       Ordinary Gains and Losses (see instructions)       11       11       11       11       11       11       11       11       11       11       11       11       11       11       12	3	Gain if any from Form 468	4 line 42					3	
5       Section 1231 gain or (loss) from like-kind exchanges from Form 8824       5         6       Gain, if ary, from line 32, from other than casually or theft.       6         7       Combine lines 2 through 6. Enter the gain or (loss) here and on the appropriate line as follows:       7         7       Combine lines 2 through 6. Enter the gain or (loss) here and on the appropriate line as follows:       7         7       Combine lines 2 through 6. Enter the gain or (loss) following the instructions for Form 1055, Schedule K, line 10, or Form 1120S, Schedule K, line 9. Skip lines 8, 9, 11, and 12 below.       7         1       Ine 11 below and skip lines 8 and 9. If line 7 is a gain and you did not have any prior year section 1231 losses, or they were recaptured in an earlier year, enter the gain from line 7 on line 12 below. If line 9 is more than zero, enter the amount from line 8 on line 12 below and enter the gain from line 9 as a long-term capital gain on the Schedule D filed with your return des tes instructions).       8         9       Subtract line 8 from line 7. If zero or less, enter -0. If line 9 is zero, enter the gain from line 9 as a long-term capital gain on the Schedule D filed with your return (see instructions).       9         9       Ordinary Gains and Losses (see instructions).       9         9       Ordinary gains and losses not included on lines 11 through 16 (include property held 1 year or less):       11         11       Loss, if any, from line 7 or amount from line 8, if applicable       12       13         1		•					1	-	
6       Gain, if any, from line 32, from other than casualty or theft.       6         7       Combine lines 2 through 6. Enter the gain or (loss) here and on the appropriate line as follows:       7         Partnerships (except electing large partnerships) and S corporations. Report the gain or (loss) following the instructions for Form 1065, Schedule K, line 0. Schedule K, line 0. Scheid Le K, line 0. Scheid L		•						-	
7       Combine lines 2 through 6. Enter the gain or (loss) here and on the appropriate line as follows:				-				-	
Partnerships (except electing large partnerships) and S corporations. Report the gain or (loss) following the instructions for Form 1065, Schedule K, line 10, or Form 11205, Schedule K, line 9. Skip lines 8, 9, 11, and 12 below.         Individuals, partners, S corporation shareholders, and all others. If line 7 is zero or a loss, enter the manumit from line 7 on line 11 below and skip lines 8 and 9. If line 7 is a gain and you did not have any prior year section 1231 losses or they were recaptured in an earlier year, enter the gain from line 7 as a long-term capital gain on the Schedule D lied with your return and skip lines 8, 9, 11, and 12 below.         8       8         9       Subtract line 8 from line 7. If zero or less, enter -0 If line 9 is zero, enter the gain from line 7 on line 12 below. If line 9 is zero, and enter the gain from line 9 as a long-term capital gain on the Schedule D filed with your return (see instructions)       9         Part II       Ordinary Gains and Losses (see instructions)       9         Part II       Ordinary gains and losses not included on lines 11 through 16 (include property held 1 year or less):       9         11       Loss, if any, from line 7 or amount from line 8, if applicable       11       11         12       Gain, if any, from line 7 or amount from line 8, if applicable       12       13         14       Net gain or (loss) from Form 4684, lines 34 and 41a       14       14         15       Ordinary gain from installment sales from Form 6252, line 25 or 36       15       16         17       Combine		· · · · · · · · · · · · · · · · · · ·		•				-	2,776
instructions for Form 1065, Schedule K, line 10, or Form 1120S, Schedule K, line 9. Skip lines 8, 9, 11, and 12 below. Individuals, partners, S corporation shareholders, and all others. If line 7 is zero or a loss, enter the amount from line 7 on line 11 below ward skip lines 8 and 9, 11 line 7 is a gain and you did not have any prior year section 1231 losses, or they were recaptured in an earlier year, enter the gain from line 7 on line 12 below. 8 Nonrecaptured net section 1231 losses from prior years (see instructions)	•							-	
Ine 7 on line 11 below and skip lines 8 and 9. If line 7 is a gain and you did not have any prior year section 1231       Issue 1231         losses, or they were recaptured in an earlier year, enter the gain from line 7 as a long-term capital gain on the Schedule D filed with your return and skip lines 8, 9, 11, and 12 below.       8         9       Subtract line 8 from line 7. If zero or less, enter -0 If line 9 is zero, enter the gain from line 7 on line 12 below. If line 9 is more than zero, enter the amount from line 8 on line 12 below and enter the gain from line 9 as a long-term capital gain on the Schedule D filed with your return (see instructions)       9         Part II       Ordinary Gains and Losses (see instructions)       9         IO       Ordinary Gains and Losses (see instructions)       9         10       Ordinary Gains and Losses (see instructions)       11         10       Ordinary Gains and Losses (see instructions)       11         11       Loss, if any, from line 7       11       11         12       Gain, if any, from line 7       11       11         13       14       14       14         14       14       14       14         15       16       17       17         16       17       17       17         18       Is gain or (loss) from like-kind exchanges from Form 8824.       16       17         17 <t< td=""><td></td><td></td><td></td><td></td><td></td><td></td><td></td><td></td><td></td></t<>									
9       Subtract line 8 from line 7. If zero or less, enter -0 If line 9 is zero, enter the gain from line 7 on line 12 below. If line 9 is more than zero, enter the amount from line 8 on line 12 below and enter the gain from line 9 as a long-term 9         9       Subtract line 8 from line 7. If zero or less, enter -0 If line 9 is zero, enter the gain from line 7 on line 12 below. If line 9 is more than zero, enter the amount from line 8 on line 12 below and enter the gain from line 9 as a long-term 9         9       Ordinary Gains and Losses (see instructions)         10       Ordinary gains and losses not included on lines 11 through 16 (include property held 1 year or less):         11       Loss, if any, from line 7.         12       Gain, if any, from line 7 or amount from line 8, if applicable         13       Gain, if any, from line 7 or amount from line 8, if applicable         14       Net gain or (loss) from Form 4684, lines 34 and 41a         15       Ordinary gain from installment sales from Form 6252, line 25 or 36         16       Ordinary gain or (loss) from like-kind exchanges from Form 8824.         16       If         17       To         18       For all except individual returns, enter the amount from line 17 on the appropriate line of your return and skip lines a and b below.       a         a       If the loss on line 11 includes a loss from Form 4684, line 38, column (b)(ii), enter that part of the loss from property used as an employee on Schedule A (Form 1040), line 23. Identify as from "		line 7 on line 11 below and losses, or they were reca	d skip lines 8 and 9 ptured in an earlier	<ol> <li>If line 7 is a gain year, enter the gain</li> </ol>	in and you did not h gain from line 7 as	ave any prior year s	section 1231		
9       Subtract line 8 from line 7. If zero or less, enter -0 If line 9 is zero, enter the gain from line 7 on line 12 below. If line 9 is more than zero, enter the amount from line 8 on line 12 below and enter the gain from line 9 as a long-term 9         9       Subtract line 8 from line 7. If zero or less, enter -0 If line 9 is zero, enter the gain from line 7 on line 12 below. If line 9 is more than zero, enter the amount from line 8 on line 12 below and enter the gain from line 9 as a long-term 9         9       Ordinary Gains and Losses (see instructions)         10       Ordinary gains and losses not included on lines 11 through 16 (include property held 1 year or less):         11       Loss, if any, from line 7.         12       Gain, if any, from line 7 or amount from line 8, if applicable         13       Gain, if any, from line 7 or amount from line 8, if applicable         14       Net gain or (loss) from Form 4684, lines 34 and 41a         15       Ordinary gain from installment sales from Form 6252, line 25 or 36         16       Ordinary gain or (loss) from like-kind exchanges from Form 8824.         16       If         17       To         18       For all except individual returns, enter the amount from line 17 on the appropriate line of your return and skip lines a and b below.       a         a       If the loss on line 11 includes a loss from Form 4684, line 38, column (b)(ii), enter that part of the loss from property used as an employee on Schedule A (Form 1040), line 23. Identify as from "	8	Nonrecaptured net section	1231 losses from p	rior years (see ins	tructions)			8	
9 is more than zero, enter the amount from line 8 on line 12 below and enter the gain from line 9 as a long-term capital gain on the Schedule D filed with your return (see instructions)       9         Part II       Ordinary Gains and Losses (see instructions)       9         10       Ordinary gains and losses not included on lines 11 through 16 (include property held 1 year or less):       9         11       Loss, if any, from line 7.       1       1         12       1       1       1         13       Gain, if any, from line 7 or amount from line 8, if applicable       12       12         14       Net gain or (loss) from Form 4684, lines 34 and 41a       14       14         15       Ordinary gain from istallment sales from Form 6252, line 25 or 36       15       16         17       Combine lines 10 through 16       17       17       18         18       For all except individual returns, enter the amount from line 17 on the appropriate line of your return and skip lines a and b below:       17       18         16       17       17       18       11       12       13         18       It the loss from income-producing property on Schedule A (Form 1040), line 28, and the part of the loss from property used as an employee on Schedule A (Form 1040), line 23. Identify as from 4797, line 18a." See instructions       18a	9	·		- · ·	,				
capital gain on the Schedule D filed with your return (see instructions)       9         Part II       Ordinary Gains and Losses (see instructions)         10       Ordinary gains and losses not included on lines 11 through 16 (include property held 1 year or less):         11       Loss, if any, from line 7         12       11         13       12         14       12         15       13         14       14         15       15         16       15         17       Cordinary gain from line 31         18       Cordinary gain from line 31         19       Ordinary gain from line 31         11       Net gain or (loss) from Form 4684, lines 34 and 41a         15       Ordinary gain from installment sales from Form 6252, line 25 or 36         16       17         17       16         18       Combine lines 10 through 16         19       For all except individual returns, enter the amount from line 17 on the appropriate line of your return and skip lines a and b below:         a       If the loss on line 11 includes a loss from Form 4684, line 38, column (b)(ii), enter that part of the loss here. Enter the part of the loss from income-producing property on Schedule A (Form 1040), line 28, and the part of the loss from property used as an employee on Schedule A (Form 1040), line 23. Identify as fr	•								
Part II       Ordinary Gains and Losses (see instructions)         10       Ordinary gains and losses not included on lines 11 through 16 (include property held 1 year or less):         11       Loss, if any, from line 7       1         11       Loss, if any, from line 7       11         12       11         13       12         14       13         15       13         16       14         15       16         16       17         17       To mine 10 through 16         18       and b below:         19       If the loss from income-producing property on Schedule A (Form 1040), line 28, and the part of the loss from property used as an employee on Schedule A (Form 1040), line 23. Identify as from "Form 4797, line 18a." See instructions						•	•	9	
10       Ordinary gains and losses not included on lines 11 through 16 (include property held 1 year or less):       Image: Control of the loss included on lines 11 through 16 (include property held 1 year or less):         Image: Control of the loss in any, from line 7       Image: Cont	Pa								
12       Gain, if any, from line 7 or amount from line 8, if applicable       12         13       Gain, if any, from line 31       13         14       Net gain or (loss) from Form 4684, lines 34 and 41a       14         15       Ordinary gain from installment sales from Form 6252, line 25 or 36       15         16       Ordinary gain or (loss) from like-kind exchanges from Form 8824.       16         17       Combine lines 10 through 16       17         18       For all except individual returns, enter the amount from line 17 on the appropriate line of your return and skip lines a and b below. For individual returns, complete lines a and b below:       17         a       If the loss on line 11 includes a loss from Form 4684, line 38, column (b)(ii), enter that part of the loss here. Enter the part of the loss from property used as an employee on Schedule A (Form 1040), line 23. Identify as from "Form 4797, line 18a." See instructions       18a			not included on line	s 11 through 16 (ir	nclude property held	1 year or less):			
12       Gain, if any, from line 7 or amount from line 8, if applicable       12         13       Gain, if any, from line 31       13         14       Net gain or (loss) from Form 4684, lines 34 and 41a       14         15       Ordinary gain from installment sales from Form 6252, line 25 or 36       15         16       Ordinary gain or (loss) from like-kind exchanges from Form 8824.       16         17       Combine lines 10 through 16       17         18       For all except individual returns, enter the amount from line 17 on the appropriate line of your return and skip lines a and b below. For individual returns, complete lines a and b below:       17         a       If the loss on line 11 includes a loss from Form 4684, line 38, column (b)(ii), enter that part of the loss here. Enter the part of the loss from property used as an employee on Schedule A (Form 1040), line 23. Identify as from "Form 4797, line 18a." See instructions       18a									
12       Gain, if any, from line 7 or amount from line 8, if applicable       12         13       Gain, if any, from line 31       13         14       Net gain or (loss) from Form 4684, lines 34 and 41a       14         15       Ordinary gain from installment sales from Form 6252, line 25 or 36       15         16       Ordinary gain or (loss) from like-kind exchanges from Form 8824.       16         17       Combine lines 10 through 16       17         18       For all except individual returns, enter the amount from line 17 on the appropriate line of your return and skip lines a and b below. For individual returns, complete lines a and b below:       17         a       If the loss on line 11 includes a loss from Form 4684, line 38, column (b)(ii), enter that part of the loss here. Enter the part of the loss from property used as an employee on Schedule A (Form 1040), line 23. Identify as from "Form 4797, line 18a." See instructions       18a									
12       Gain, if any, from line 7 or amount from line 8, if applicable       12         13       Gain, if any, from line 31       13         14       Net gain or (loss) from Form 4684, lines 34 and 41a       14         15       Ordinary gain from installment sales from Form 6252, line 25 or 36       15         16       Ordinary gain or (loss) from like-kind exchanges from Form 8824.       16         17       Combine lines 10 through 16       17         18       For all except individual returns, enter the amount from line 17 on the appropriate line of your return and skip lines a and b below. For individual returns, complete lines a and b below:       17         a       If the loss on line 11 includes a loss from Form 4684, line 38, column (b)(ii), enter that part of the loss here. Enter the part of the loss from property used as an employee on Schedule A (Form 1040), line 23. Identify as from "Form 4797, line 18a." See instructions       18a									
12       Gain, if any, from line 7 or amount from line 8, if applicable       12         13       Gain, if any, from line 31       13         14       Net gain or (loss) from Form 4684, lines 34 and 41a       14         15       Ordinary gain from installment sales from Form 6252, line 25 or 36       15         16       Ordinary gain or (loss) from like-kind exchanges from Form 8824.       16         17       Combine lines 10 through 16       17         18       For all except individual returns, enter the amount from line 17 on the appropriate line of your return and skip lines a and b below. For individual returns, complete lines a and b below:       17         a       If the loss on line 11 includes a loss from Form 4684, line 38, column (b)(ii), enter that part of the loss here. Enter the part of the loss from property used as an employee on Schedule A (Form 1040), line 23. Identify as from "Form 4797, line 18a." See instructions       18a									
12       Gain, if any, from line 7 or amount from line 8, if applicable       12         13       Gain, if any, from line 31       13         14       Net gain or (loss) from Form 4684, lines 34 and 41a       14         15       Ordinary gain from installment sales from Form 6252, line 25 or 36       15         16       Ordinary gain or (loss) from like-kind exchanges from Form 8824.       16         17       Combine lines 10 through 16       17         18       For all except individual returns, enter the amount from line 17 on the appropriate line of your return and skip lines a and b below. For individual returns, complete lines a and b below:       17         a       If the loss on line 11 includes a loss from Form 4684, line 38, column (b)(ii), enter that part of the loss here. Enter the part of the loss from property used as an employee on Schedule A (Form 1040), line 23. Identify as from "Form 4797, line 18a." See instructions       18a	11	Loss. if anv. from line 7.						11	( )
13       Gain, if any, from line 31       13         14       Net gain or (loss) from Form 4684, lines 34 and 41a       14         15       Ordinary gain from installment sales from Form 6252, line 25 or 36       15         16       Ordinary gain or (loss) from like-kind exchanges from Form 8824.       16         17       Combine lines 10 through 16       17         18       For all except individual returns, enter the amount from line 17 on the appropriate line of your return and skip lines a and b below. For individual returns, complete lines a and b below:       17         a       If the loss on line 11 includes a loss from Form 4684, line 38, column (b)(ii), enter that part of the loss here. Enter the part of the loss from property used as an employee on Schedule A (Form 1040), line 23. Identify as from "Form 4797, line 18a." See instructions       18a	12						1	12	
14       Net gain or (loss) from Form 4684, lines 34 and 41a       14         15       Ordinary gain from installment sales from Form 6252, line 25 or 36       15         16       Ordinary gain or (loss) from like-kind exchanges from Form 8824.       16         17       Combine lines 10 through 16       17         18       For all except individual returns, enter the amount from line 17 on the appropriate line of your return and skip lines a and b below. For individual returns, complete lines a and b below:       17         a       If the loss on line 11 includes a loss from Form 4684, line 38, column (b)(ii), enter that part of the loss here. Enter the part of the loss from property used as an employee on Schedule A (Form 1040), line 23. Identify as from "Form 4797, line 18a." See instructions       18a	13	-					1	13	
<ul> <li>15 Ordinary gain from installment sales from Form 6252, line 25 or 36</li></ul>								14	
<ul> <li>16 Ordinary gain or (loss) from like-kind exchanges from Form 8824</li></ul>	15	• • •						15	
<ul> <li>17 Combine lines 10 through 16</li></ul>	16	, .		-				16	
<ul> <li>For all except individual returns, enter the amount from line 17 on the appropriate line of your return and skip lines a and b below. For individual returns, complete lines a and b below:</li> <li>a If the loss on line 11 includes a loss from Form 4684, line 38, column (b)(ii), enter that part of the loss here. Enter the part of the loss from income-producing property on Schedule A (Form 1040), line 28, and the part of the loss from property used as an employee on Schedule A (Form 1040), line 23. Identify as from "Form 4797, line 18a." See instructions</li> </ul>	17	•••	•					17	
<ul> <li>and b below. For individual returns, complete lines a and b below:</li> <li>a If the loss on line 11 includes a loss from Form 4684, line 38, column (b)(ii), enter that part of the loss here. Enter the part of the loss from income-producing property on Schedule A (Form 1040), line 28, and the part of the loss from property used as an employee on Schedule A (Form 1040), line 23. Identify as from "Form 4797, line 18a." See instructions</li> </ul>		For all except individual ret	turns, enter the amo	ount from line 17 d	on the appropriate lir	ne of your return and	d skip lines a		
<ul> <li>a If the loss on line 11 includes a loss from Form 4684, line 38, column (b)(ii), enter that part of the loss here. Enter the part of the loss from income-producing property on Schedule A (Form 1040), line 28, and the part of the loss from property used as an employee on Schedule A (Form 1040), line 23. Identify as from "Form 4797, line 18a." See instructions</li></ul>						,			
of the loss from income-producing property on Schedule A (Form 1040), line 28, and the part of the loss from property used as an employee on Schedule A (Form 1040), line 23. Identify as from "Form 4797, line 18a." See instructions <b>18a</b>	а		•			art of the loss here. F	nter the part		
used as an employee on Schedule A (Form 1040), line 23. Identify as from "Form 4797, line 18a." See instructions 18a	-								
				,		•		18a	
	b							18b	

For Paperwork Reduction Act Notice, see separate instructions.

Cat. No. 130861

	3582	Passive Activity Loss I	Limitations		OMB No. 1545-10	
Department of the Treasury Internal Revenue Service (99)			Attachment Sequence No. 8			
·· · · · ·	) shown on return es and Lily Woo	da		Identifying		
Part	-	ssive Activity Loss			23-00-4567	
GII		Complete Worksheets 1, 2, and 3 on page 2 before co	mpleting Part I.			
enta	I Real Estate A	Activities With Active Participation (For the definition	of active participation, s	e		
peci	al Allowance fo	or Rental Real Estate Activities on page 3 of the instru	uctions.)			
1a		net income (enter the amount from Worksheet 1,	<b>1a</b> 2,776			
	(b))	net loss (enter the amount from Worksheet 1, column	1b ( 26,600	)		
	column (c)) .	allowed losses (enter the amount from Worksheet 1,	<b>1c</b> ( 14,892	)		
		1a, 1b, and 1c		1d	(38,716)	
		zation Deductions From Rental Real Estate Activitie				
		vitalization deductions from Worksheet 2, column (a) .	2a (	)		
b	•	allowed commercial revitalization deductions from				
		column (b)	2b (	)		
		nd 2b	<u> </u>	2c		
	her Passive Ac		1 1 1			
	column (a)) .	net income (enter the amount from Worksheet 3,	<b>3a</b> 4,000			
b	(b))	net loss (enter the amount from Worksheet 3, column	<b>3b</b> ( 2,400	)		
с	column (c)) .	allowed losses (enter the amount from Worksheet 3,	<b>3c</b> ( 4,100	)	(2500)	
d	Combine lines	3a, 3b, and 3c		. 3d	(2,500)	
	0 1 1					
4	any prior year	1d, 2c, and 3d. If the result is net income or zero, all lo unallowed losses entered on line 1c, 2b, or 3c. <b>Do</b> ses on the forms and schedules normally used is and: • Line 1d is a loss, go to Part II.	not complete Form 858	2.	(41,216)	
4	any prior year Report the los	unallowed losses entered on line 1c, 2b, or 3c. <b>Do</b> ses on the forms and schedules normally used	not complete Form 858	2. <b>4</b>	(41,216)	
4	any prior year Report the los	unallowed losses entered on line 1c, 2b, or 3c. <b>Do</b> ses on the forms and schedules normally used s and: • Line 1d is a loss, go to Part II.	not complete Form 858	2. <b>4</b> Part III.		
autio art II	any prior year Report the loss If line 4 is a los on: If your filing or Part III. Inste	unallowed losses entered on line 1c, 2b, or 3c. <b>Do</b> ses on the forms and schedules normally used is and: • Line 1d is a loss, go to Part II. • Line 2c is a loss (and line 1d is zero or mor • Line 3d is a loss (and lines 1d and 2c are z status is married filing separately and you lived with y ad, go to line 15.	not complete Form 858 	Part III. and III an <i>Juring the</i>	d go to line 15.	
autio art	any prior year Report the loss If line 4 is a los on: If your filing or Part III. Inste II Special	unallowed losses entered on line 1c, 2b, or 3c. <b>Do</b> ses on the forms and schedules normally used is and: • Line 1d is a loss, go to Part II. • Line 2c is a loss (and line 1d is zero or mor • Line 3d is a loss (and lines 1d and 2c are z status is married filing separately and you lived with y ad, go to line 15. Allowance for Rental Real Estate Activities Wit	not complete Form 858 	Part III. and III an <i>luring the</i>	d go to line 15. <i>year, <b>do not</b> comp</i>	
autio art	any prior year Report the loss If line 4 is a los on: If your filing or Part III. Inste Special Note: En	unallowed losses entered on line 1c, 2b, or 3c. <b>Do</b> ses on the forms and schedules normally used s and: • Line 1d is a loss, go to Part II. • Line 2c is a loss (and line 1d is zero or mor • Line 3d is a loss (and lines 1d and 2c are z status is married filing separately and you lived with y ad, go to line 15. Allowance for Rental Real Estate Activities Wit ter all numbers in Part II as positive amounts. See page	not complete Form 858 	Part III. and III an <i>luring the</i>	d go to line 15. year, <b>do not</b> comp	
autio art // art	any prior year Report the loss If line 4 is a los on: If your filing or Part III. Inste <b>II</b> Special Note: En Enter the small	unallowed losses entered on line 1c, 2b, or 3c. <b>Do</b> ses on the forms and schedules normally used as and: • Line 1d is a loss, go to Part II. • Line 2c is a loss (and line 1d is zero or mor • Line 3d is a loss (and lines 1d and 2c are z status is married filing separately and you lived with y ad, go to line 15. Allowance for Rental Real Estate Activities Wit ter all numbers in Part II as positive amounts. See page ler of the loss on line 1d or the loss on line 4	not complete Form 858 re), skip Part II and go to F rero or more), skip Parts II rour spouse at any time of th Active Participation 9 of the instructions for a	Part III. and III an <i>luring the</i>	d go to line 15. <i>year, <b>do not</b> comp</i>	
autio art // art 5 6	any prior year Report the loss If line 4 is a loss on: If your filing or Part III. Inste II Special Note: En Enter the sma Enter \$150,000	unallowed losses entered on line 1c, 2b, or 3c. <b>Do</b> ses on the forms and schedules normally used as and: • Line 1d is a loss, go to Part II. • Line 2c is a loss (and line 1d is zero or mor • Line 3d is a loss (and lines 1d and 2c are z status is married filing separately and you lived with y ad, go to line 15. <b>Allowance for Rental Real Estate Activities Wi</b> ft ter all numbers in Part II as positive amounts. See page <b>ler</b> of the loss on line 1d or the loss on line 4 0. If married filing separately, see page 9	not complete Form 858         re), skip Part II and go to Fisero or more), skip Parts II         vour spouse at any time of         th Active Participation         9 of the instructions for a         150,000	2. 4 Part III. and III an <i>luring the</i> n example	d go to line 15. year, <b>do not</b> comp	
nutio <i>rt   </i> art 5 6	any prior year Report the loss If line 4 is a loss on: If your filing or Part III. Inste <b>Discussion</b> <b>Special</b> <b>Note:</b> En Enter the <b>sma</b> Enter \$150,000 Enter modified a	<ul> <li>unallowed losses entered on line 1c, 2b, or 3c. Do see on the forms and schedules normally used</li> <li>Line 1d is a loss, go to Part II.</li> <li>Line 2c is a loss (and line 1d is zero or more Line 3d is a loss (and lines 1d and 2c are z status is married filing separately and you lived with y ad, go to line 15.</li> <li>Allowance for Rental Real Estate Activities Witter all numbers in Part II as positive amounts. See page Iler of the loss on line 1d or the loss on line 4</li> <li>D. If married filing separately, see page 9</li> </ul>	not complete Form 858 re), skip Part II and go to F rero or more), skip Parts II rour spouse at any time of th Active Participation 9 of the instructions for a	2. 4 Part III. and III an <i>luring the</i> n example	d go to line 15. year, <b>do not</b> comp	
autic art // art 5 6 7	any prior year Report the loss If line 4 is a loss on: If your filing or Part III. Inste <b>Discussion</b> <b>Special</b> <b>Note:</b> En Enter the <b>sma</b> Enter \$150,000 Enter modified a <b>Note:</b> If line 7 enter -0- on line	<ul> <li>unallowed losses entered on line 1c, 2b, or 3c. Do see on the forms and schedules normally used</li> <li>as and: Line 1d is a loss, go to Part II.</li> <li>Line 2c is a loss (and line 1d is zero or more Line 3d is a loss (and lines 1d and 2c are z status is married filing separately and you lived with y ad, go to line 15.</li> <li>Allowance for Rental Real Estate Activities Winter all numbers in Part II as positive amounts. See page liter of the loss on line 1d or the loss on line 4</li> <li>D. If married filing separately, see page 9 adjusted gross income, but not less than zero (see page 9) is greater than or equal to line 6, skip lines 8 and 9, e 10. Otherwise, go to line 8.</li> </ul>	not complete Form 858         re), skip Part II and go to Fere or more), skip Parts II         your spouse at any time of         th Active Participation         9 of the instructions for a         6       150,000         7       138,655	2. 4 Part III. and III an <i>luring the</i> n example	d go to line 15. year, <b>do not</b> comp	
nutio <i>rt   </i> art 5 6 7 8	any prior year Report the loss If line 4 is a loss on: If your filing or Part III. Inste <b>II</b> Special Note: En Enter the smal Enter \$150,000 Enter modified a Note: If line 7 enter -0- on lin Subtract line 7	<ul> <li>unallowed losses entered on line 1c, 2b, or 3c. Do see on the forms and schedules normally used</li> <li>a. Line 1d is a loss, go to Part II.</li> <li>b. Line 2c is a loss (and line 1d is zero or more being 3d is a loss (and lines 1d and 2c are zero status is married filing separately and you lived with y ad, go to line 15.</li> <li>Allowance for Rental Real Estate Activities Witter all numbers in Part II as positive amounts. See page Iller of the loss on line 1d or the loss on line 4</li> <li>b. If married filing separately, see page 9</li></ul>	not complete Form 858         re), skip Part II and go to Fero or more), skip Parts II         your spouse at any time of         th Active Participation         9 of the instructions for a         6       150,000         7       138,655         8       11,345	2. 4 Part III. and III an uring the n example 5	d go to line 15. <i>year, <b>do not</b> comp</i> <u>.</u> 38,716	
art 5 6 7 8 9	any prior year Report the loss If line 4 is a loss on: If your filing or Part III. Inste II Special Note: En Enter the sma Enter \$150,000 Enter modified a Note: If line 7 enter -0- on lin Subtract line 7 Multiply line 8	<ul> <li>unallowed losses entered on line 1c, 2b, or 3c. Do see on the forms and schedules normally used</li></ul>	not complete Form 858         re), skip Part II and go to Ferro or more), skip Parts II         rour spouse at any time of         th Active Participation         9 of the instructions for a         6       150,000         7       138,655         8       11,345         filing separately, see page	2. 4 Part III. and III an <i>luring the</i> n example 5 5 9 9	d go to line 15. <i>year, <b>do not</b> comp</i> <u>5.</u> 38,716	
art 5 6 7 8 9	any prior year Report the loss If line 4 is a loss on: If your filing or Part III. Inste II Special Note: En Enter the sma Enter \$150,000 Enter modified a Note: If line 7 enter -0- on lin Subtract line 7 Multiply line 8 I Enter the sma	<ul> <li>unallowed losses entered on line 1c, 2b, or 3c. Do ses on the forms and schedules normally used</li></ul>	not complete Form 858         re), skip Part II and go to Fero or more), skip Parts II         your spouse at any time of         th Active Participation         9 of the instructions for a         6       150,000         7       138,655         8       11,345	2. 4 Part III. and III an uring the n example 5	d go to line 15. <i>year, <b>do not</b> comp</i> <u>.</u> 38,716	
art 7 3 3 9 0	any prior year Report the loss If line 4 is a loss on: If your filing or Part III. Inste II Special Note: En Enter the sma Enter \$150,000 Enter modified a Note: If line 7 enter -0- on lin Subtract line 7 Multiply line 8 Enter the sma If line 2c is a log	<ul> <li>unallowed losses entered on line 1c, 2b, or 3c. Do ses on the forms and schedules normally used</li></ul>	not complete Form 858         re), skip Part II and go to Ferro or more), skip Parts II         rour spouse at any time of         th Active Participation         9 of the instructions for a         6       150,000         7       138,655         8       11,345         filing separately, see page	2. 4 Part III. and III an <i>luring the</i> n example 5 5 9 9 9 9	d go to line 15. year, <b>do not</b> comp	
art 7 3 3 9 0	any prior year Report the loss If line 4 is a loss on: If your filing or Part III. Inste III Special Note: En Enter the smal Enter \$150,000 Enter modified a Note: If line 7 enter -0- on lin Subtract line 7 Multiply line 8 Enter the smal If line 2c is a loss Special	<ul> <li>unallowed losses entered on line 1c, 2b, or 3c. Do ses on the forms and schedules normally used</li></ul>	re), skip Part II and go to F reo or more), skip Parts II rour spouse at any time of th Active Participation 9 of the instructions for a 6 150,000 7 138,655 8 11,345 filing separately, see page	2. 4 Part III. and III an <i>luring the</i> n example 5 5 9 9 9 9 10 eal Esta	d go to line 15. year, <b>do not</b> comp	
autic art // 5 6 7 8 9 0 art	any prior year Report the loss If line 4 is a loss on: If your filing or Part III. Inste III Special Note: En Enter the sma Enter \$150,000 Enter modified a Note: If line 7 enter -0- on line Subtract line 7 Multiply line 8 I Enter the sma If line 2c is a lo III Special Note: En	<ul> <li>unallowed losses entered on line 1c, 2b, or 3c. Do see on the forms and schedules normally used</li></ul>	not complete Form 858         re), skip Part II and go to Fero or more), skip Parts II         rour spouse at any time of         th Active Participation         9 of the instructions for a         6       150,000         7       138,655         8       11,345         filing separately, see page         uctions From Rental Reample for Part II on page	2. 4 Part III. and III an luring the n example 5 5 9 9 9 9 9 10 eal Esta a 9 of the	d go to line 15. year, <b>do not</b> comp	
autic art // 5 6 7 8 9 0 art 1	any prior year Report the loss If line 4 is a loss on: If your filing or Part III. Inste III Special Note: En Enter the sma Enter \$150,000 Enter modified a Note: If line 7 enter -0- on lin Subtract line 7 Multiply line 8 I Enter the sma If line 2c is a lo III Special Note: En Enter \$25,000	<ul> <li>unallowed losses entered on line 1c, 2b, or 3c. Do ses on the forms and schedules normally used</li></ul>	not complete Form 858         re), skip Part II and go to Fero or more), skip Parts II         rour spouse at any time of         th Active Participation         9 of the instructions for a         6       150,000         7       138,655         8       11,345         filing separately, see page         uctions From Rental R         example for Part II on page         g separately, see instruction	2. 4 Part III. and III an <i>luring the</i> n example 5 5 9 9 9 9 10 eal Esta a 9 of the ns 11	d go to line 15. year, <b>do not</b> comp	
autio art // art 5 6 7 8 9 0 art 1 2	any prior year Report the loss If line 4 is a loss on: If your filing or Part III. Inste III Special Note: En Enter the sma Enter \$150,000 Enter modified a Note: If line 7 enter -0- on lin Subtract line 7 Multiply line 8 Enter the sma If line 2c is a lo Special Note: En Enter \$25,000 Enter the loss	<ul> <li>unallowed losses entered on line 1c, 2b, or 3c. Do ses on the forms and schedules normally used</li></ul>	not complete Form 858         re), skip Part II and go to Fero or more), skip Parts II         your spouse at any time of         th Active Participation         9 of the instructions for a         6       150,000         7       138,655         8       11,345         filing separately, see page         yearstelly, see instruction	2. 4 Part III. and III an <i>uuring the</i> n example 5 5 9 9 9 9 10 eal Esta a 9 of the ns 11 12	d go to line 15. year, <b>do not</b> comp	
art 7 8 9 0 1 2 3	any prior year Report the loss If line 4 is a loss on: If your filing or Part III. Inste III Special Note: En Enter the smal Enter \$150,000 Enter modified a Note: If line 7 enter -0- on lin Subtract line 7 Multiply line 8 I Enter the smal If line 2c is a lo Special Note: En Enter \$25,000 Enter the loss Reduce line 12	<ul> <li>unallowed losses entered on line 1c, 2b, or 3c. Do ses on the forms and schedules normally used</li></ul>	not complete Form 858         re), skip Part II and go to Fero or more), skip Parts II         your spouse at any time of         th Active Participation         9 of the instructions for a         6       150,000         7       138,655         8       11,345         filing separately, see page         yearnel for Part II on page         yearnel for Part II on page         yearnel for Part II on page	2. 4 Part III. and III an <i>uuring the</i> n example 5 5 9 9 9 10 eal Esta e 9 of the ns 11 12 13	d go to line 15. year, <b>do not</b> comp	
autic art // 2art 5 6 7 8 9 0 art 1 2 3 4	any prior year Report the loss If line 4 is a loss on: If your filing or Part III. Inste II Special Note: En Enter the smal Enter \$150,000 Enter modified a Note: If line 7 enter -0- on lin Subtract line 7 Multiply line 8 Enter the smal If line 2c is a lo Special Note: En Enter \$25,000 Enter the loss Reduce line 12 Enter the smal	<ul> <li>unallowed losses entered on line 1c, 2b, or 3c. Do see on the forms and schedules normally used</li></ul>	not complete Form 858         re), skip Part II and go to Fero or more), skip Parts II         your spouse at any time of         th Active Participation         9 of the instructions for a         6       150,000         7       138,655         8       11,345         filing separately, see page         yearnel for Part II on page         yearnel for Part II on page         yearnel for Part II on page	2. 4 Part III. and III an <i>uuring the</i> n example 5 5 9 9 9 10 eal Esta e 9 of the ns 11 12 13	d go to line 15. year, <b>do not</b> comp	
autic art // Part 5 6 7 8 9 0 art 1 2 3 4 art	any prior year Report the loss If line 4 is a loss on: If your filing or Part III. Inste II Special Note: En Enter the sma Enter \$150,000 Enter modified a Note: If line 7 enter -0- on lin Subtract line 7 Multiply line 8 I Enter the sma If line 2c is a lo III Special Note: En Enter \$25,000 Enter the loss Reduce line 12 Enter the sma	<ul> <li>unallowed losses entered on line 1c, 2b, or 3c. Do ses on the forms and schedules normally used</li></ul>	not complete Form 858         re), skip Part II and go to Fero or more), skip Parts II         your spouse at any time of         th Active Participation         9 of the instructions for a         6       150,000         7       138,655         8       11,345         filing separately, see page         yearable for Part II on page         g separately, see instruction         instruction         instruction         r line 13	2. 4 Part III. and III an <i>uuring the</i> n example 5 5 9 9 9 9 10 eal Esta a 9 of the 11 12 13 14	d go to line 15. year, do not comp 38,716 5,673 5,673 te Activities instructions.	
autional art // 5 6 7 8 9 0 art 2 3 4 art 5	any prior year Report the loss If line 4 is a loss on: If your filing or Part III. Inste II Special Note: En Enter the sma Enter \$150,000 Enter modified a Note: If line 7 enter -0- on lin Subtract line 7 Multiply line 8 Enter the sma If line 2c is a lo III Special Note: En Enter \$25,000 Enter the loss Reduce line 12 Enter the sma IV Total Lo Add the incom	<ul> <li>unallowed losses entered on line 1c, 2b, or 3c. Do see on the forms and schedules normally used</li></ul>	not complete Form 858         re), skip Part II and go to Fero or more), skip Parts II         your spouse at any time of         th Active Participation         9 of the instructions for a         6       150,000         7       138,655         8       11,345         filing separately, see page	2. 4 Part III. and III an <i>uring the</i> <i>n example</i> 5 9 9 9 9 9 9 9 9 9 10 eal Esta 2 9 9 10 eal Esta 2 11 12 13 14	d go to line 15. year, <b>do not</b> comp	
art    Part 5 6 7	any prior year Report the loss If line 4 is a loss on: If your filing or Part III. Inste II Special Note: En Enter the sma Enter \$150,000 Enter modified a Note: If line 7 enter -0- on lin Subtract line 7 Multiply line 8 Enter the sma If line 2c is a lo III Special Note: En Enter \$25,000 Enter the loss Reduce line 12 Enter the sma IV Total Loss Add the incom	<ul> <li>unallowed losses entered on line 1c, 2b, or 3c. Do ses on the forms and schedules normally used</li></ul>	not complete Form 858         re), skip Part II and go to Fero or more), skip Parts II         your spouse at any time of         th Active Participation         9 of the instructions for a         6       150,000         7       138,655         8       11,345         filing separately, see page	22. 4 Part III. and III an <i>furing the</i> <i>n example</i> 5 9 9 9 9 9 9 9 10 10 eal Esta 2 9 9 10 11 12 13 14	d go to line 15. year, do not comp 38,716 5,673 5,673 te Activities instructions.	

	Current year				Prior	years		Overall ga	ain or loss	
Name of activity			) Net loss (line 1b)	;	(c) Unallowed loss (line 1c)		(d) Gain		(e) Loss	
Activity A	2,776		(15,00		(	(6,667)			(18,891)	
Activity B			(11,60	0)		(8,225)			(19,825)	
Total. Enter on Form 8582, lines 1a, 1b, and 1c ▶	2,776		(26,60			14,892)				
Worksheet 2—For Form 8582, Lines 2 Name of activity	a and 2b (See pa (a) Current deductions (	year	r 🛛			or year	ine 2b)	(c) (	Overall loss	
				-		<b>、</b>				
Total. Enter on Form 8582, lines 2a and 2b										
Worksheet 3—For Form 8582, Lines 3a	a, 3b, and 3c (Se	e pa	age 8 of t	he	instructi	ons.)	I			
Name of activity	Currer	nt yea	ar		Prior	years		Overall ga	ain or loss	
Name of activity	(a) Net income (line 3a)		) Net loss (line 3b)	5	(c) Una Ioss (li		(d) Gain		n (e) Loss	
Partnership #1	4,000					2,600)		1,400		
Partnership #4			(2,40	0)		(1,500)			(3,900)	
Total. Enter on Form 8582, lines 3a, 3b, and 3c ▶	4,000		(2,40	0)		(4,100)				
Worksheet 4-Use this worksheet if ar	n amount is sho	wn o	on Form	858	32, line 1	0 or 14	(See p	age 9 of t	he instructions.	
Name of activity	Form or schedule and line number to be reported on (see instructions)		(a) Loss		(b) R		(c) Special allowance		(d) Subtract column (c) from column (a)	
Activity A	Sch E, line 23		18,8			87938		2,768	16,123	
Activity B	Sch E, line 23		19,8:	25		512062		2,905	16,920	
 Total			38,7	'16	1.0	0		5,673	33,043	
Worksheet 5-Allocation of Unallowed	<b>Losses</b> (See pa	age 1	10 of the	ins	tructions	5.)				
Name of activity	Form or sched and line numb to be reported (see instruction	er on	(a)	Los	SS	(b)	Ratio	(c)	Unallowed loss	
Activity A	Sch E, line 23				16,123		.436		15,512	
Activity B Partnership #4	Sch E, line 23				16,920		.458		16,279	
гагилегэлэр #4	Sch E, line 28D				3,900		.105		3,752	
					36,943	1	.00		35,543	

Caution: The worksheets must be filed with your tax return. Keep a copy for your records.

Form 8582 (2010)

# Worksheet 6—Allowed Losses (See pages 9 and 10 of the instructions.)

Name of activity	Form or schedule and line number to be reported on (see instructions)	(a) Loss	(b) Unallowed loss	(c) Allowed loss
Activity A	Sch E, line 23	21,667	15,512	6,155
Activity B	Sch E, line 23	19,825	16,279	3,546
Partnership #4	Sch E, line 28D	3,900	3,752	148
Total		45,392	35,543	9,849

Worksheet 7-Activities With Losses Reported on Two or More Forms or Schedules (See page 10 of the instructions.)

Name of activity:	(a)	(b)	(c) Ratio	(d) Unallowed loss	(e) Allowed loss
Form or schedule and line number to be reported on (see instructions):					
1a Net loss plus prior year unallowed loss from form or schedule . ►					
b Net income from form or schedule ▶					
c Subtract line 1b from line 1a. If zero o	r less, enter -0- ►				
Form or schedule and line number to be reported on (see instructions):					
1a Net loss plus prior year unallowed loss from form or schedule . ►					
b Net income from form or schedule ►					
c Subtract line 1b from line 1a. If zero o	r less, enter -0- ►				
Form or schedule and line number to be reported on (see instructions):					
1a Net loss plus prior year unallowed loss from form or schedule . ►					
b Net income from form or schedule ▶					
c Subtract line 1b from line 1a. If zero o	r less, enter -0- ►				
Total			1.00		Form <b>8582</b> (2009)

Form 8582 (2009)

>

# **At-Risk Limits**

The at-risk rules limit your losses from most activities to your amount at risk in the activity. You treat any loss that is disallowed because of the at-risk limits as a deduction from the same activity in the next tax year. If your losses from an at-risk activity are allowed, they are subject to recapture in later years if your amount at risk is reduced below zero.



You must apply the at-risk rules before the passive activity rules discussed in the first part of this publication.

**Loss defined.** A loss is the excess of allowable deductions from the activity for the year (including depreciation or amortization allowed or allowable and disregarding the at-risk limits) over income received or accrued from the activity during the year. Income does not include income from the recapture of previous losses (discussed later, under *Recapture Rule*).

Form 6198. Use Form 6198 to figure how much loss from an activity you can deduct.

- 1. You must file Form 6198 with your tax return if:
  - a. You have a loss from any part of an activity that is covered by the at-risk rules, and
  - b. You are not at risk for some of your investment in the activity.
- 2. You must file Form 6198 if you are engaged in an activity included in (6) under *Activities Covered by the At-Risk Rules* and you have borrowed amounts described in *Certain borrowed amounts excluded* under *At-Risk Amounts,* later.

Loss limits for partners and S corporation shareholders. Three separate limits apply to a partner's or shareholder's distributive share of a loss from a partnership or S corporation, respectively. The limits determine the amount of the loss each partner or shareholder can deduct on his or her own return. These limits and the order in which they apply are:

- 1. The adjusted basis of:
  - a. The partner's partnership interest, or
  - The shareholder's stock plus any loans the shareholder makes to the corporation,
- 2. The at-risk rules, and
- 3. The passive activity rules.

See *Limitations on Losses, Deductions, and Credits* in Partner's Instructions for Schedule K-1 (Form 1065) and Shareholder's Instructions for Schedule K-1 (Form 1120S).

# Who Is Affected?

The at-risk limits apply to individuals (including partners and S corporation shareholders), estates, trusts, and certain closely held C corporations.

**Closely held C corporation.** For the at-risk rules, a C corporation is a closely held corporation if at any time during the last half of the tax year, more than 50% in value of its outstanding stock is owned directly or indirectly by or for five or fewer individuals.

To figure if more than 50% in value of the stock is owned by five or fewer individuals, apply the following rules.

- Stock owned directly or indirectly by or for a corporation, partnership, estate, or trust is considered owned proportionately by its shareholders, partners, or beneficiaries.
- 2. An individual is considered to own the stock owned directly or indirectly by or for his or her family. Family includes only brothers and sisters (including half-brothers and half-sisters), a spouse, ancestors, and lineal descendants.
- If a person holds an option to buy stock, he or she is considered to be the owner of that stock.
- 4. When applying rule (1) or (2), stock considered owned by a person under rule (1) or (3) is treated as actually owned by that person. Stock considered owned by an individual under rule (2) is not treated as owned by the individual for again applying rule (2) to consider another the owner of that stock.
- 5. Stock that may be considered owned by an individual under either rule (2) or (3) is considered owned by the individual under rule (3).

## Activities Covered by the At-Risk Rules

If you are involved in one of the following activities as a trade or business or for the production of income, you are subject to the at-risk rules.

- 1. Holding, producing, or distributing motion picture films or video tapes.
- 2. Farming.
- 3. Leasing section 1245 property, including personal property and certain other tangible property that is depreciable or amortizable. See *Section 1245 property*, next.
- 4. Exploring for, or exploiting, oil and gas.
- Exploring for, or exploiting, geothermal deposits (for wells started after September 1978).
- Any other activity not included in (1) through (5) that is carried on as a trade or business or for the production of income.

**Section 1245 property.** Section 1245 property includes any property that is or has been subject to depreciation or amortization and is:

- 1. Personal property,
- 2. Other tangible property (other than a building or its structural components) that is:
  - Used in manufacturing, production, extraction or furnishing transportation, communications, electrical energy, gas, water, or sewage disposal services,

- b. A research facility used for the activities in (a), or
- A facility used in any of the activities in

   (a) for the bulk storage of fungible commodities,
- Real property (other than property described in (2)) with an adjusted basis that was reduced by certain amortization deductions listed in section 1245(a)(3)(C) of the Internal Revenue Code,
- 4. A single purpose agricultural or horticultural structure, or
- A storage facility (other than a building or its structural components) used for the distribution of petroleum.

**Exception for holding real property placed in service before 1987.** The at-risk rules do not apply to the holding of real property placed in service before 1987. They also do not apply to the holding of an interest acquired before 1987 in a pass-through entity engaged in holding real property placed in service before 1987. This exception does not apply to holding mineral property.

Personal property and services that are incidental to making real property available as living accommodations are included in the activity of holding real property. For example, making personal property, such as furniture, and services available when renting a hotel or motel room or a furnished apartment is considered incidental to making real property available as living accommodations.

**Exception for equipment leasing by a closely held corporation.** If a closely held corporation is actively engaged in equipment leasing, the equipment leasing is treated as a separate activity not covered by the at-risk rules. A closely held corporation is actively engaged in equipment leasing if 50% or more of its gross receipts for the tax year are from equipment leasing. Equipment leasing means the leasing, purchasing, servicing, and selling of equipment that is section 1245 property.

However, equipment leasing does not include the leasing of master sound recordings and similar contractual arrangements for tangible or intangible assets associated with literary, artistic, or musical properties, such as books, lithographs of artwork, or musical tapes. A closely held corporation cannot exclude these leasing activities from the at-risk rules nor count them as equipment leasing for the gross receipts test.

The equipment leasing exclusion also is not available for leasing activities related to other at-risk activities, such as motion picture films and video tapes, farming, oil and gas properties, and geothermal deposits. For example, if a closely held corporation leases a video tape, it cannot exclude this leasing activity from the at-risk rules under the equipment leasing exclusion.

**Controlled group of corporations.** A controlled group of corporations is subject to special rules for the equipment leasing exclusion. See section 465(c) of the Internal Revenue Code.

Special exception for qualified corporations. A qualified corporation is not subject to the at-risk limits for any qualifying business carried on by the corporation. Each qualifying business is treated as a separate activity.

**Qualified corporation.** A qualified corporation is a closely held C corporation, defined earlier, that is not:

- A personal holding company, or
- A personal service corporation (defined in section 269A(b) of the Internal Revenue Code, but determined by substituting 5% for 10%).

*Qualifying business.* A qualifying business is any active business if all of the following apply.

- 1. During the entire 12-month period ending on the last day of the tax year, the corporation had at least:
  - a. One full-time employee whose services were in the active management of the business, and
  - b. Three full-time nonowner employees whose services were directly related to the business. A nonowner employee is an employee who does not own more than 5% in value of the outstanding stock of the corporation at any time during the tax year. (The rules for constructive ownership of stock in section 318 of the Internal Revenue Code apply. However, in applying these rules, an owner of 5% or more, rather than 50% or more, of the value of a corporation's stock is considered to own a proportionate share of any stock owned by the corporation.)
- 2. Deductions due to the business that are allowable to the corporation as business expenses and as contributions to certain employee benefit plans for the tax year exceed 15% of the gross income from the business.
- 3. The business is not an excluded business. Generally, an excluded business means equipment leasing as defined, earlier, under *Exception for equipment leasing by a closely held corporation*, and any business involving the use, exploitation, sale, lease, or other disposition of master sound recordings, motion picture films, video tapes, or tangible or intangible assets associated with literary, artistic, musical, or similar properties.

## **Separation of Activities**

Generally, you treat your activity involving each film or video tape, item of leased section 1245 property, farm, oil and gas property, or geothermal property as a separate activity. In addition, each investment that is not a part of a trade or business is treated as a separate activity.

**Leasing by a partnership or S corporation.** For a partnership or S corporation, treat all leasing of section 1245 property that is placed in service in any tax year of the partnership or S corporation as one activity.

### **Aggregation of Activities**

Activities described in (6) under *Activities Covered by the At-Risk Rules*, earlier, that constitute a trade or business are treated as one activity if:

- You actively participate in the management of the trade or business, or
- The trade or business is carried on by a partnership or S corporation and 65% or more of its losses for the tax year are allocable to persons who actively participate in the management of the trade or business.

Similar rules apply to activities described in (1) through (5) of that earlier discussion.

Active participation. Active participation depends on all the facts and circumstances. Factors that indicate active participation include making decisions involving the operation or management of the activity, performing services for the activity, and hiring and discharging employees. Factors that indicate a lack of active participation include lack of control in managing and operating the activity, having authority only to discharge the manager of the activity, and independent contractor rather than an employee.

**Partners and S corporation shareholders.** Partners or shareholders may aggregate activities of their partnership or S corporation within each of the following categories.

- Films and video tapes,
- Farms,
- Oil and gas properties, and
- Geothermal properties.

For example, if a partnership or S corporation produces two films or video tapes, the partners or S corporation shareholders may treat the production of both films or video tapes as one activity for purposes of the at-risk rules.

# **At-Risk Amounts**

You are at risk in any activity for:

- 1. The money and adjusted basis of property you contribute to the activity, and
- 2. Amounts you borrow for use in the activity if:
  - a. You are personally liable for repayment, or
  - b. You pledge property (other than property used in the activity) as security for the loan.

Amounts borrowed. You are at risk for amounts borrowed to use in the activity if you are personally liable for repayment. You are also at risk if the amounts borrowed are secured by property other than property used in the activity. In this case, the amount considered at risk is the net fair market value of your interest in the pledged property. The net fair market value of property is its fair market value (determined on the date the property is pledged) less any prior (or superior) claims to which it is subject. However, no property will be taken into account as security if it is directly or indirectly financed by debt that is secured by property you contributed to the activity.

If you borrow money to finance a contribution to an activity, you cannot increase your amount at risk by the contribution and the amount borrowed to finance the contribution. You may increase your at-risk amount only once.

**Certain borrowed amounts excluded.** Even if you are personally liable for the repayment of a borrowed amount or you secure a borrowed amount with property other than property used in the activity, you are not considered at risk if you borrowed the money from a person having an interest in the activity or from someone related to a person (other than you) having an interest in the activity. This does not apply to:

- Amounts borrowed by a corporation from a person whose only interest in the activity is as a shareholder of the corporation,
- Amounts borrowed from a person having an interest in the activity as a creditor, or
- Amounts borrowed after May 3, 2004, secured by real property used in the activity of holding real property (other than mineral property) that, if nonrecourse, would be qualified nonrecourse financing.

Related persons. Related persons include:

- Members of a family, but only an individual's brothers and sisters, half-brothers and half-sisters, spouse, ancestors (parents, grandparents, etc.), and lineal descendants (children, grandchildren, etc.),
- Two corporations that are members of the same controlled group of corporations determined by applying a 10% ownership test,
- The fiduciaries of two different trusts, or the fiduciary and beneficiary of two different trusts, if the same person is the grantor of both trusts,
- A tax-exempt educational or charitable organization and a person who directly or indirectly controls it (or a member of whose family controls it),
- A corporation and an individual who owns directly or indirectly more than 10% of the value of the outstanding stock of the corporation,
- A trust fiduciary and a corporation of which more than 10% in value of the outstanding stock is owned directly or indirectly by or for the trust or by or for the grantor of the trust,
- The grantor and fiduciary, or the fiduciary and beneficiary, of any trust,
- A corporation and a partnership if the same persons own more than 10% in value of the outstanding stock of the corporation and more than 10% of the capital interest or the profits interest in the partnership,
- Two S corporations if the same persons own more than 10% in value of the outstanding stock of each corporation,

- An S corporation and a regular corporation if the same persons own more than 10% in value of the outstanding stock of each corporation,
- A partnership and a person who owns directly or indirectly more than 10% of the capital or profits of the partnership,
- Two partnerships if the same persons directly or indirectly own more than 10% of the capital or profits of each,
- Two persons who are engaged in business under common control, and
- An executor of an estate and a beneficiary of that estate.

To determine the direct or indirect ownership of the outstanding stock of a corporation, apply the following rules.

- Stock owned directly or indirectly by or for a corporation, partnership, estate, or trust is considered owned proportionately by or for its shareholders, partners, or beneficiaries.
- Stock owned directly or indirectly by or for an individual's family is considered owned by the individual. The family of an individual includes only brothers and sisters, half-brothers and half-sisters, a spouse, ancestors, and lineal descendants.
- 3. Any stock in a corporation owned by an individual (other than by applying rule (2)) is considered owned directly or indirectly by the individual's partner.
- 4. When applying rule (1), (2), or (3), stock considered owned by a person under rule (1) is treated as actually owned by that person. But, if a person constructively owns stock because of rule (2) or (3), he or she does not own the stock for purposes of applying either rule (2) or (3) to make another person the constructive owner of the same stock.

Effect of government price support programs. A government target price program or other government price support programs for a product that you grow does not, without agreements limiting your costs, reduce the amount you have at risk.

Effect of increasing amounts at risk in subsequent years. Any loss that is allowable in a particular year reduces your at-risk investment (but not below zero) as of the beginning of the next tax year and in all succeeding tax years for that activity. If you have a loss that is more than your at-risk amount, the loss disallowed will not be allowed in later years unless you increase your at-risk amount. Losses that are suspended because they are greater than your investment that is at risk are treated as a deduction for the activity in the following year. Consequently, if your amount at risk increases in later years, you may deduct previously suspended losses to the extent that the increases in your amount at risk exceed your losses in later years. However, your deduction of suspended losses may be limited by the passive loss rules.

# **Amounts Not At Risk**

You are not considered at risk for amounts protected against loss through nonrecourse financing, guarantees, stop loss agreements, or other similar arrangements.

**Nonrecourse financing.** Nonrecourse financing is financing for which you are not personally liable. If you borrow money to contribute to an activity and the lender's only recourse is to your interest in the activity or the property used in the activity, the loan is a nonrecourse loan.

You are not considered at risk for your share of any nonrecourse loan used to finance an activity or to acquire property used in the activity unless the loan is secured by property not used in the activity.

However, you are considered at risk for qualified nonrecourse financing secured by real property used in an activity of holding real property. Qualified nonrecourse financing is financing for which no one is personally liable for repayment and that is:

- Borrowed by you in connection with the activity of holding real property,
- Secured by real property used in the activity,
- Not convertible from a debt obligation to an ownership interest, and
- Loaned or guaranteed by any federal, state, or local government, or borrowed by you from a qualified person.

**Other types of property used as security.** The rules in the next two paragraphs apply to any financing incurred after August 3, 1998. You also can choose to apply these rules to financing you obtained before August 4, 1998. If you do that, you must reduce the amounts at risk as a result of applying these rules to years ending before August 4, 1998, to the extent they increase the losses allowed for those years.

In determining whether qualified nonrecourse financing is secured only by real property used in the activity of holding real property, disregard property that is incidental to the activity of holding real property. Also disregard other property if the total gross fair market value of that property is less than 10% of the total gross fair market value of all the property securing the financing.

For this purpose, treat yourself as owning directly your proportional share of the assets in any partnership in which you own, directly or indirectly, an equity interest.

**Qualified person.** A qualified person is a person who actively and regularly engages in the business of lending money. The most common example is a bank.

However, none of the following persons can be a qualified person.

- A person related to you in one of the ways listed under *Related persons*, earlier. However, a person related to you may be a qualified person if the nonrecourse financing is commercially reasonable and on the same terms as loans involving unrelated persons.
- A person from which you acquired the property or a person related to that person.

• A person who receives a fee due to your investment in the real property or a person related to that person.

Other loss limiting arrangements. Any capital you have contributed to an activity is not at risk if you are protected against economic loss by an agreement or arrangement for compensation or reimbursement. For example, you are not at risk if you will be reimbursed for part or all of any loss because of a binding agreement between yourself and another person.

**Example 1.** Some commercial feedlots reimburse investors against any loss sustained on sales of the fed livestock above a stated dollar amount per head. Under such stop loss orders, the investor is at risk only for the portion of the investor's capital for which the investor is not entitled to a reimbursement.

**Example 2.** You are personally liable for a mortgage, but you separately obtain insurance to compensate you for any payments you must actually make because of your personal liability. You are considered at risk only to the extent of the uninsured portion of the personal liability to which you are exposed. You can include in the amount you have at risk the amount of any premium which you paid from your personal assets for the insurance. However, if you obtain casualty insurance or insurance protecting yourself against tort liability, it does not affect the amount you are otherwise considered to have at risk.

## Reductions of Amounts At Risk

The amount you have at risk in any activity is reduced by any losses allowed in previous years under the at-risk rules. It may also be reduced because of distributions you received from the activity, debts changed from recourse to nonrecourse, or the initiation of a stop loss or similar agreement. If the amount at risk is reduced below zero, your previously allowed losses are subject to recapture, as explained next.

## **Recapture Rule**

If the amount you have at risk in any activity at the end of any tax year is less than zero, you must recapture at least part of your previously allowed losses. You do this by adding to your income from the activity for that year the lesser of the following amounts:

- The negative at-risk amount (treated as a positive amount), or
- The total amount of losses deducted in previous tax years beginning after 1978, minus any amounts you previously added to your income from that activity under this recapture rule.

Do not use the recapture income to reduce any net loss from the activity for the tax year. Instead, treat the recaptured amount as a deduction for the activity in the next tax year.

**Pre-1979 activity.** If the amount you had at risk in an activity at the end of your tax year that began in 1978 was less than zero, you apply the

preceding rule for the recapture of losses by substituting that negative amount for zero. For example, if your at-risk amount for that tax year was minus \$50, you will recapture losses only when your at-risk amount goes below minus \$50.

# How To Get Tax Help

You can get help with unresolved tax issues, order free publications and forms, ask tax questions, and get information from the IRS in several ways. By selecting the method that is best for you, you will have quick and easy access to tax help.

**Contacting your Taxpayer Advocate.** The Taxpayer Advocate Service (TAS) is an independent organization within the IRS. We help taxpayers who are experiencing economic harm, such as not being able to provide necessities like housing, transportation, or food; taxpayers who are seeking help in resolving tax problems with the IRS; and those who believe that an IRS system or procedure is not working as it should. Here are seven things every taxpayer should know about TAS:

- The Taxpayer Advocate Service is your voice at the IRS.
- Our service is free, confidential, and tailored to meet your needs.
- You may be eligible for our help if you have tried to resolve your tax problem through normal IRS channels and have gotten nowhere, or you believe an IRS procedure just isn't working as it should.
- We help taxpayers whose problems are causing financial difficulty or significant cost, including the cost of professional representation. This includes businesses as well as individuals.
- Our employees know the IRS and how to navigate it. If you qualify for our help, we'll assign your case to an advocate who will listen to your problem, help you understand what needs to be done to resolve it, and stay with you every step of the way until your problem is resolved.
- We have at least one local taxpayer advocate in every state, the District of Columbia, and Puerto Rico. You can call your local advocate, whose number is in your phone book, in Pub. 1546, Taxpayer Advocate Service—Your Voice at the IRS, and on our website at <u>www.irs.gov/advocate</u>. You can also call our toll-free line at 1-877-777-4778 or TTY/TDD 1-800-829-4059.
- You can learn about your rights and responsibilities as a taxpayer by visiting our online tax toolkit at <u>www.taxtoolkit.irs.gov</u>. You can get updates on hot tax topics by visiting our YouTube channel <u>www.youtube.com/tasnta</u> and our Facebook page at <u>www.facebook.com/YourVoiceAtIRS</u>, or by following our tweets at <u>www.twitter.com/YouVoiceatIRS</u>.

Low Income Taxpayer Clinics (LITCs). The Low Income Taxpayer Clinic program serves individuals who have a problem with the IRS and whose income is below a certain level. LITCs are independent from the IRS. Most LITCs can provide representation before the IRS or in court on audits, tax collection disputes, and other issues for free or a small fee. If an individual's native language is not English, some clinics can provide multilingual information about taxpayer rights and responsibilities. For more information, see Publication 4134, Low Income Taxpayer Clinic List. This publication is available at IRS.gov, by calling 1-800-TAX-FORM (1-800-829-3676), or at your local IRS office.

Free tax services. Publication 910, IRS Guide to Free Tax Services, is your guide to IRS services and resources. Learn about free tax information from the IRS, including publications, services, and education and assistance programs. The publication also has an index of over 100 TeleTax topics (recorded tax information) you can listen to on the telephone. The majority of the information and services listed in this publication are available to you free of charge. If there is a fee associated with a resource or service, it is listed in the publication.

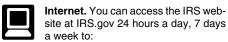
Accessible versions of IRS published products are available on request in a variety of alternative formats for people with disabilities.

**Free help with your return.** Free help in preparing your return is available nationwide from IRS-trained volunteers. The Volunteer Income Tax Assistance (VITA) program is designed to help low-income taxpayers and the Tax Counseling for the Elderly (TCE) program is designed to assist taxpayers age 60 and older with their tax returns. Many VITA sites offer free electronic filing and all volunteers will let you know about credits and deductions you may be entitled to claim. To find the nearest VITA or TCE site, call 1-800-829-1040.

As part of the TCE program, AARP offers the Tax-Aide counseling program. To find the nearest AARP Tax-Aide site, call 1-888-227-7669 or visit AARP's website at

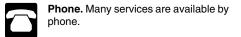
#### www.aarp.org/money/taxaide.

For more information on these programs, go to IRS.gov and enter keyword "VITA" in the upper right-hand corner.



- *E-file* your return. Find out about commercial tax preparation and *e-file* services available free to eligible taxpayers.
- Check the status of your 2010 refund. Go to IRS.gov and click on *Where's My Re-fund*. Wait at least 72 hours after the IRS acknowledges receipt of your e-filed return, or 3 to 4 weeks after mailing a paper return. If you filed Form 8379 with your return, wait 14 weeks (11 weeks if you filed electronically). Have your 2010 tax return available so you can provide your social security number, your filing status, and the exact whole dollar amount of your refund.
- Download forms, including talking tax forms, instructions, and publications.
- Order IRS products online.
- Research your tax questions online.

- Search publications online by topic or keyword.
- Use the online Internal Revenue Code, Regulations, or other official guidance.
- View Internal Revenue Bulletins (IRBs) published in the last few years.
- Figure your withholding allowances using the withholding calculator online at <u>www.</u> <u>irs.gov/individuals</u>.
- Determine if Form 6251 must be filed by using our Alternative Minimum Tax (AMT) Assistant.
- Sign up to receive local and national tax news by email.
- Get information on starting and operating a small business.



- Ordering forms, instructions, and publications. Call 1-800-TAX-FORM (1-800-829-3676) to order current-year forms, instructions, and publications, and prior-year forms and instructions. You should receive your order within 10 days.
- Asking tax questions. Call the IRS with your tax questions at 1-800-829-1040.
- Solving problems. You can get face-to-face help solving tax problems every business day in IRS Taxpayer Assistance Centers. An employee can explain IRS letters, request adjustments to your account, or help you set up a payment plan. Call your local Taxpayer Assistance Center for an appointment. To find the number, go to <u>www.irs.gov/localcontacts</u> or look in the phone book under <u>United States Government, Internal Revenue Service.</u>
- TTY/TDD equipment. If you have access to TTY/TDD equipment, call 1-800-829-4059 to ask tax questions or to order forms and publications.
- TeleTax topics. Call 1-800-829-4477 to listen to pre-recorded messages covering various tax topics.
- · Refund information. To check the status of your 2010 refund, call 1-800-829-1954 or 1-800-829-4477 (automated refund information 24 hours a day, 7 days a week). Wait at least 72 hours after the IRS acknowledges receipt of your e-filed return, or 3 to 4 weeks after mailing a paper return. If you filed Form 8379 with your return, wait 14 weeks (11 weeks if you filed electronically). Have your 2010 tax return available so you can provide your social security number, your filing status, and the exact whole dollar amount of your refund. If you check the status of your refund and are not given the date it will be issued, please wait until the next week before checking back.
- Other refund information. To check the status of a prior year refund or amended return refund, call 1-800-829-1040.

**Evaluating the quality of our telephone services.** To ensure IRS representatives give accurate, courteous, and professional answers, we use several methods to evaluate the quality of our telephone services. One method is for a second IRS representative to listen in on or record random telephone calls. Another is to ask some callers to complete a short survey at the end of the call.



**Walk-in.** Many products and services are available on a walk-in basis.

- Products. You can walk in to many post offices, libraries, and IRS offices to pick up certain forms, instructions, and publications. Some IRS offices, libraries, grocery stores, copy centers, city and county government offices, credit unions, and office supply stores have a collection of products available to print from a CD or photocopy from reproducible proofs. Also, some IRS offices and libraries have the Internal Revenue Code, regulations, Internal Revenue Bulletins, and Cumulative Bulletins available for research purposes.
- Services. You can walk in to your local Taxpayer Assistance Center every business day for personal, face-to-face tax help. An employee can explain IRS letters, request adjustments to your tax account, or help you set up a payment plan. If you need to resolve a tax problem, have questions about how the tax law applies to your individual tax return, or you are more comfortable talking with someone in person,

visit your local Taxpayer Assistance Center where you can spread out your records and talk with an IRS representative face-to-face. No appointment is necessary-just walk in. If you prefer, you can call your local Center and leave a message requesting an appointment to resolve a tax account issue. A representative will call you back within 2 business days to schedule an in-person appointment at your convenience. If you have an ongoing, complex tax account problem or a special need, such as a disability, an appointment can be requested. All other issues will be handled without an appointment. To find the number of your local office, go to

www.irs.gov/localcontacts or look in the phone book under United States Government, Internal Revenue Service.

Mail. You can send your order for forms, instructions, and publications to the address below. You should receive a response within 10 days after your request is received.

Internal Revenue Service 1201 N. Mitsubishi Motorway Bloomington, IL 61705-6613



**DVD for tax products.** You can order Publication 1796, IRS Tax Products DVD, and obtain:

 Current-year forms, instructions, and publications.

- Prior-year forms, instructions, and publications.
- Tax Map: an electronic research tool and finding aid.
- Tax law frequently asked questions.
- Tax Topics from the IRS telephone response system.
- Internal Revenue Code—Title 26 of the U.S. Code.
- Fill-in, print, and save features for most tax forms.
- Internal Revenue Bulletins.
- Toll-free and email technical support.
- Two releases during the year.
   The first release will ship the beginning of January 2011.
- The final release will ship the beginning of March 2011.

Purchase the DVD from National Technical Information Service (NTIS) at <u>www.irs.gov/</u> <u>cdorders</u> for \$30 (no handling fee) or call 1-877-233-6767 toll free to buy the DVD for \$30 (plus a \$6 handling fee). Index

To help us develop a more useful index, please let us know if you have ideas for index entries. See "Comments and Suggestions" in the "Introduction" for the ways you can reach us.

income ..... 4

Material ..... 4

example ..... <u>11</u>

Credits ..... 2

Disposition ..... <u>10</u>

Limits ..... 2

Material participation  $\ldots \overline{4}$ 

Rental ..... 3

Rules ...... 2, 7

rules ..... 2

deductions  $\dots 6$ 

recharacterization of ..... 8

Who must use these

Comprehensive

#### Α

Active participation
Appropriate economic
unit
Nonpassive 4
Trade or business 2
Amounts borrowed 23
Amounts not at risk 24
Appropriate economic unit 7
Assistance (See Tax help)
At-risk activities:
Aggregation of 23
Separation of 23
At-risk amounts 23
Government price support
programs <u>24</u>
Increasing amounts 24
Nonrecourse financing 24
At-risk limits 22
Closely held corporation 22
Loss defined 22
Partners 22
S corporation
shareholders 22
Who is affected 22
At-risk rules:
Activities covered by 22
Exceptions to 22
Excluded business 23
Qualified corporation 23
Qualifying business
Recapture rule 24

## В

Borrowed amounts ..... 23

. . .

#### С

Closely held corporation	.2,
Commercial revitalization	
deduction	. <u>3</u>
Corporations:	
Closely held	5, 9
Controlled group of	22

#### Personal service ......5, 9 Μ Qualified ..... 23 Material participation ..... 4, 5 CRD ..... 3 Modified adjusted gross D More information (See Tax help) Deductions, passive activity ..... 6 Ν Disabled farmer ..... 5 Nonrecourse loan ..... 24 Disclosure requirement ..... 8 Dispositions: Ρ Death ..... <u>10</u> Participation ..... 5 Gift ..... 10 Installment sale ..... 10 Passive activity ..... 2 F Excluded business, definition of ..... 23 F Farm loss ..... 2 Farmer ..... 5 Form: 6198 ..... 22 8582 ..... 12 8810 ..... 2 Passive activity Former passive activity ..... 2 Free tax services ..... 25 Passive activity income ..... 6 Passive income, G **Publications** (See Tax help) Grouping passive activities ..... <u>7</u> Publicly traded н Q **Help** (See Tax help) Qualified person, nonrecourse Income, passive activity ..... 6 L Limited entrepreneur ..... 8 Limited partners ..... 5

Losses, closely held

corporations ..... 2

tinancing       24         Qualifying business, at-risk       23         rules       23
R Real estate professional 5 Recapture rule under at-risk
limits 24

#### Recharacterization of passive income ..... 8 Reductions of amounts at risk ..... 24 Related persons ..... 23 Rental activity: \$25,000 offset ..... 3 Active participation ...... 3 Exceptions ...... 3 Phaseout rule ..... 4 Real estate professional ..... 5 Retired farmer ..... 5 \_ S Section 1245 property ..... 22 Self-charged interest ..... 6 Separate activity ..... 23 Significant participation passive activities ......9 Special \$25,000 allowance .... 3 Surviving spouse of farmer ..... 5 Т

Tax help 25
Taxpayer Advocate 25
Trade or business activities:
Definition of 3
Real property5
TTY/TDD information 25

#### W

Worksheet	1.	 					12
Worksheet	3.	 					12
Worksheet	4.	 					12
Worksheet	5.	 					12
Worksheet	6.	 					12
Worksheet	7.	 					12
Worksheet	Α	 					. 8
Worksheet	В	 					10