


Publication 919

Cat. No. 63900P

How Do I Adjust My Tax Withholding?

For use in **2009**



Get forms and other information faster and easier by:

Internet www.irs.gov



www.irs.gov/efile

Contents

What's New
Reminder
Introduction 4
Checking Your Withholding
Adjusting Your Withholding 6 How Do I Increase My Withholding? 6 How Do I Decrease My Withholding? 7 When Will My New Form W-4 Go Into Effect? 8 IRS Review of Your Withholding 8 Retirees Returning to the Workforce 8 Insurance Premiums for Retired Public Safety Officers 9
Form W-4
Worksheet 1. Projected Tax for 2009 13
Worksheet 2. Phaseout of Itemized Deductions for 2009
Worksheet 3. Reduction of Exemption Amount for 2009
Worksheet 4. Tax Computation Worksheets for 2009
Worksheet 5. Figuring 2009 Tax if You Expect to Have a Net Capital Gain or Qualified Dividends
Worksheet 6. Figuring 2009 Tax if You Expect to Exclude Foreign Earned Income or Exclude or Deduct Housing
Worksheet 7. Self-Employment Tax for 2009 18
Worksheet 8. Converting Credits to Withholding Allowances for 2009 Form W-4
Worksheet 9. Projected Withholding for 2009
Worksheet 10. Standard Deduction for 2009 21
Worksheet 11. Additional Exemption Amount for Taxpayers Housing Midwestern Displaced Individuals
Worksheet 12. Making Work Pay Credit 22
How To Get Tax Help 23

What's New for 2009

You should consider the items in this section when figuring the amount of your tax withholding for 2009. Unless otherwise stated, see Publication 553, Highlights of 2008 Tax Changes, for more information.

Definition of a qualifying child revised. The following changes to the definition of a qualifying child have been made.

- Your qualifying child must be younger than you.
- A child cannot be your qualifying child if he or she files a joint return, unless the return was filed only as a claim for refund.
- If the parents of a child can claim the child as a qualifying child but no parent so claims the child, no one else can claim the child as a qualifying child unless that person's AGI is higher than the highest AGI of any parent of the child.
- Your child is a qualifying child for purposes of the child tax credit only if you can and do claim an exemption for him or her.

Divorced or separated parents. A noncustodial parent claiming an exemption for a child can no longer attach certain pages from a divorce decree or separation agreement executed after 2008. The noncustodial parent will have to attach Form 8332 or a similar statement signed by the custodial parent whose only purpose is to release a claim for exemption.

Differential wage payments subject to withholding. Beginning in 2009, differential wage payments made to active members of the uniformed services are treated as wages and income tax must be withheld. For more details, see Publication 15, Employer's Tax Guide.

Certain unemployment compensation excluded from income. You can exclude from income the first \$2,400 of unemployment compensation you receive.

Economic recovery payment to recipients of social security, supplemental social security, railroad retirement benefits, and veterans disability compensation or pension benefits. If you receive any of the above benefits, you will receive an economic recovery payment of \$250. This is not included in your income.

Qualified small business stock. The exclusion of gain from the sale of qualifying small business stock is increased to 75% for stock acquired after February 17, 2009, and before January 1, 2011.

Limit on exclusion of gain on sale of main home. Generally, gain from the sale of your main home is no longer excludable from income if the gain is allocable to periods after 2008 when neither you nor your spouse (or your former spouse) used the property as a main home.

Retirement savings plans. The following paragraphs highlight changes that affect individual retirement arrangements (IRAs) and pension plans. For more information, see Publication 590, Individual Retirement Arrangements (IRAs).

IRA deduction expanded. You may be able to take an IRA deduction if you were covered by a retirement plan at work and your 2009 modified adjusted gross income (AGI) is less than \$65,000 (\$109,000 if married filing jointly or a qualifying widow(er)). If your spouse was covered by a retirement plan but you were not, you may be able to take an IRA deduction if your modified AGI is less than \$176,000.

Elective salary deferrals. The maximum amount you can defer under all plans generally is limited to \$16,500 (\$11,500 if you have only SIMPLE plans; \$19,500 for section 403(b) plans if you qualify for the 15-year rule). The catch-up contribution limit for individuals age 50 or older at the end of the year is increased to \$5,500 (except for section 401(k)(11) plans and SIMPLE plans, for which this limit remains unchanged).

Retirement savings contributions credit (saver's credit). For 2009, the income limits have increased and you may be able to claim this credit if your modified AGI is not more than \$27,750 (\$55,500 if married filing jointly, \$41,625 if head of household).

Temporary waiver of certain required minimum distribution rules. No minimum distribution is required from your IRA or employer-provided qualified retirement plan for 2009. For more information, see Publication 575, Pension and Annuity Income, or Publication 590.

Increased standard deduction. You may be able to increase your standard deduction by the following amounts.

- Certain state or local real estate taxes you pay.
- A net disaster loss attributable to a federally declared disaster.
- Sales or excise taxes you pay on the purchase of certain new cars, trucks, motorcycles, or motor homes.

Standard mileage rates. The standard mileage rate for the cost of operating your car is:

- 55 cents a mile for all business miles driven,
- 24 cents a mile for the use of your car for medical reasons.
- 24 cents a mile for the use of your car for a deductible move.
- 14 cents a mile for the use of your car for charitable reasons.

Personal casualty and theft loss. A personal casualty or theft loss must exceed \$500 to be allowed. This is in addition to the 10% of AGI limit that generally applies to the net loss.

Alternative minimum tax (AMT) exemption amount increases. The AMT exemption amount is increased to

\$46,700 (\$70,950 if married filing jointly or a qualifying widow(er); \$35,475 if married filing separately).

Tax on child's investment income. Generally, Form 8615 will be required to figure the tax for children with investment income of more than \$1,900.

Making work pay credit. You can claim a refundable credit of up to \$400 (\$800 if married filing jointly) if you work. You can claim the credit if you are an employee or self-employed. The credit is 6.2% of your earned income, which includes nontaxable combat pay, up to the \$400 (or \$800) limit. The credit is phased out if your modified adjusted gross income (AGI) is more than \$75,000 (\$150,000 if married filing jointly). See Worksheet 12.

Hope education credit expanded. For 2009 and 2010, the maximum credit is \$2,500, it is available for the first 4 years of post-secondary education, and 40% of the credit is refundable. The increased benefits will be phased out if your modified AGI is above \$80,000 (\$160,000 if married filing jointly).

Qualified education expenses under a qualified tuition program (QTP). During 2009 and 2010, qualified education expenses will include the purchase of computer technology, equipment, or Internet access and related services if it is to be used by the beneficiary and the beneficiary's family during any of the years the beneficiary is enrolled at an eligible educational institution. (This does not include expenses for computer software designed for sports, games, or hobbies unless the software is predominantly educational in nature.)

Earned income credit (EIC). You may be able to take the EIC if:

- Two or more children lived with you and you earned less than \$40,295 (\$45,295 if married filing jointly),
- One child lived with you and you earned less than \$35,463 (\$40,463 if married filing jointly), or
- No children lived with you and you earned less than \$13,440 (\$18,440 if married filing jointly).

New for 2009 is an increase in the amount of earned income credit for taxpayers with three or more qualifying children.

You can elect to include combat pay as earned income for purposes of claiming the EIC.

The maximum investment income you can have and still get the credit has increased to \$3,100.

For more information, see Publication 596, Earned Income Credit (EIC).

Additional child tax credit. The earned income threshold generally needed to qualify for the additional child tax credit is reduced to \$3,000.

Credit to certain government retirees. If you are a government retiree and you did not receive an economic recovery payment as a recipient of social security, supplemental social security, railroad retirement, and veterans

disability compensation or pension benefits, you are allowed a credit of \$250 (\$500 if both you and your spouse are government retirees and you file jointly). The credit is refundable. See Worksheet 12.

Nonbusiness energy property credit. This credit, which expired after 2007, has been reinstated. The amount of the credit has increased from 10% to 30%, limited to a \$1,500 total amount for 2009 and 2010 installations. It also has been expanded to include certain asphalt roofs and stoves that burn biomass fuel.

Residential energy efficient property credit. The 30% credit for qualified solar hot water property, geothermal heat pumps, and wind energy property, is no longer limited to \$2,000 per year. However, there is a \$500 credit limit on qualified fuel cell property expenditures.

Increased alternative fuel vehicle refueling property credit. The credit for alternative fuel vehicle fueling property increases to 50%. For property placed in service during 2009 and 2010 at your main home, the credit limit increases to \$2,000.

Credit for qualified plug-in electric vehicles. The electric vehicle credit is now limited to plug-in electric vehicles. The maximum credit for a qualified vehicle acquired after February 17, 2009, is \$2,500.

Plug-in conversion credit. A new credit is available for converting a motor vehicle to a qualified plug-in electric drive motor vehicle. The maximum credit is \$4,000, and will be claimed as part of the alternative motor vehicle credit.

Build America tax credit bonds. The credit available to taxpayers from Build America bonds must be included in income as interest. Any unused credit is refundable.

First-time homebuyer credit. You may be able to claim a refundable credit of up to \$8,000 if you are a first-time homebuyer and buy a principal residence after December 31, 2008, and before December 1, 2009.

Increased health coverage tax credit. For individuals who are eligible trade adjustment assistance (TAA) recipients, alternative TAA recipients, or eligible Pension Benefit Guaranty Corporation pension recipients, the credit for the cost of health insurance increases. This credit also is available to eligible TAA recipients who are not currently enrolled in a training program.

Decreased estimated tax payment for certain small businesses. For certain small businesses, your required estimated tax payment for the year is the lesser of 90% of your 2008 tax or 90% of your estimated 2009 tax. This rule applies to the following businesses:

- Your business had an average of fewer than 500 employees for the previous calendar year.
- More than 50% of your gross income from the previous year was income from your small business.

 Your adjusted gross income (AGI) for the previous year was less than \$500,000 (\$250,000 if married filing separate returns in the current year).

Reminder

Photographs of missing children. The Internal Revenue Service is a proud partner with the National Center for Missing and Exploited Children. Photographs of missing children selected by the Center may appear in this publication on pages that would otherwise be blank. You can help bring these children home by looking at the photographs and calling 1-800-THE-LOST (1-800-843-5678) if you recognize a child.

Introduction

The federal income tax is a pay-as-you-go tax. You must pay the tax as you earn or receive income during the year.

As a wage earner, you pay federal income tax by having it withheld from your pay during the year. This is your "withholding." Your withholding is based on the number of allowances you claim when you file Form W-4, Employee's Withholding Allowance Certificate, with your employer.

The purpose of this publication is to help you check your withholding and, if necessary, prepare a new Form W-4 to adjust your withholding. When you first start a new job, you must fill out a Form W-4 and give it to your employer to establish your initial withholding. You can adjust your withholding by giving a new Form W-4 to your employer at any time.

Note. If you have not changed jobs, you generally do not have to give your employer a new Form W-4 each year unless you need to adjust your withholding.

For more detailed information about Form W-4, see chapter 1 of Publication 505, Tax Withholding and Estimated Tax.

Nonresident aliens. Before completing Form W-4, nonresident alien employees should see the instructions for Form 8233, Exemption From Withholding on Compensation for Independent (and Certain Dependent) Personal Services of a Nonresident Alien Individual. Also see chapter 8 of Publication 519, U.S. Tax Guide for Aliens, for important information on withholding.

Comments and suggestions. We welcome your comments about this publication and your suggestions for future editions.

You can write to us at the following address:

Internal Revenue Service Individual Forms and Publications Branch SE:W:CAR:MP:T:I 1111 Constitution Ave. NW, IR-6526 Washington, DC 20224

We respond to many letters by telephone. Therefore, it would be helpful if you would include your daytime phone number, including the area code, in your correspondence.

You can email us at *taxforms@irs.gov. (The asterisk must be included in the address.) Please put "Publications Comment" on the subject line. Although we cannot respond individually to each email, we do appreciate your feedback and will consider your comments as we revise our tax products.

Ordering forms and publications. Visit <u>www.irs.gov/formspubs</u> to download forms and publications, call 1-800-829-3676, or write to the address below and receive a response within 10 days after your request is received.

Internal Revenue Service 1201 N. Mitsubishi Motorway Bloomington, IL 61705-6613

Tax questions. If you have a tax question, check the information available on <u>www.irs.gov</u> or call 1-800-829-1040. We cannot answer tax questions sent to either of the above addresses.

Checking Your Withholding

This section explains why, when, and how to check your withholding to see if you will have enough, but not too much, tax withheld for 2009. Also, you may want to use the withholding calculator on *www.irs.gov*.

Why Should I Check My Withholding?

You should try to have your withholding match your actual tax liability. If not enough tax is withheld, you will owe tax at the end of the year and may have to pay interest and a penalty. If too much tax is withheld, you will lose the use of that money until you get your refund.

Always check your withholding if there are personal or financial changes in your life or changes in the law that might change your tax liability. See Figure 1 (next page) for examples.

Figure 1. **Personal and Financial Changes**

Factor	Examples
Lifestyle change	Marriage Divorce Birth or adoption of child Loss of an exemption Purchase of a new home Retirement
Wage income	You or your spouse start or stop working, or start or stop a second job
Increased or decreased income not subject to withholding	Interest income Dividends Capital gains Self-employment income IRA (including Roth IRA) distributions
Increased or decreased adjustments to income	IRA deduction Student loan interest deduction Alimony expense
Increased or decreased itemized deductions or tax credits	Medical expenses Taxes Interest expense Gifts to charity Job expenses Education credit Child tax credit

When Should I Check My Withholding?

The earlier in the year you check your withholding, the easier it is to get the right amount of tax withheld.

You should check your withholding when any of the following situations occur.

- 1. You receive a paycheck stub (statement) covering a full pay period in 2009, showing tax withheld based on 2009 tax rates.
- 2. You prepare your 2008 tax return and get a:
 - a. Big refund, or
 - b. Balance due that is:
 - i. More than you can comfortably pay, or
 - ii. Subject to a penalty.
- 3. There are changes in your life or financial situation that affect your tax liability. See Figure 1 above.
- 4. There are changes in the tax law that affect your tax liability. See *Tax Law Changes*, next.



You must give your employer a new Form W-4 to adjust your withholding within 10 days of any event that decreases the number of withholding

allowances you can claim, or requires you to change to single status.

Tax Law Changes

If there are tax law changes that increase your tax for 2009 and you do not increase your withholding, you may have to pay tax when you file your return. If there are changes that decrease your tax for 2009 and you do not decrease your withholding, you may get a larger refund. You can get this money back earlier by reducing your withholding.

For information about changes in the law for 2008 and 2009, get Publication 553, Highlights of 2008 Tax Changes, or visit the IRS website at www.irs.gov. Click on More Forms and Publications, and then on What's Hot in forms and publications.

How Do I Check My Withholding?

You can use the worksheets and tables in this publication to see if you are having the right amount of tax withheld. Follow these steps.

- 1. Fill out Worksheet 1 (see page 13) to project your total federal income tax liability for 2009.
- 2. Fill out Worksheet 9 (see page 20) to project your total federal withholding for 2009 and compare that with your projected tax liability from Worksheet 1.

If you are not having enough tax withheld, line 6 of Worksheet 9 will show you how much more to have withheld each payday.

If you are having more tax withheld than necessary, line 5 of Worksheet 9 refers you to *How Do I Decrease My Withholding*, later.

What If Not Enough Tax Is Being Withheld?

If not enough tax will be withheld, you should give your employer a new Form W-4 showing either a reduced number of withholding allowances or an additional amount to be withheld from your pay. See *How Do I Increase My Withholding*, on page 6.

There is a good chance you are not having enough tax withheld if:

- You have more than one job at a time,
- Your spouse also works,
- You have income not subject to withholding, such as capital gains, rental income, interest, and dividends, or
- You owe other taxes such as self-employment tax or household employment taxes.

Page 5

If your employer cannot withhold enough additional tax from your pay, you may need to make estimated tax

Publication 919 (2009)

payments. This might be the case if your pay is low and you have substantial nonwage income, such as interest, dividends, capital gains, or earnings from self-employment. For more information on estimated tax payments, see chapter 2 of Publication 505.

What If Too Much Tax Is Being Withheld?

If too much tax is withheld, you may receive a large refund when you file your return. If you would prefer to receive the money during the year, you should see if you qualify to have less tax withheld. If so, give your employer a new Form W-4 showing more withholding allowances.

There is a good chance you are having too much tax withheld if:

- You got a big refund for 2008 and your income, adjustments, deductions, and credits will remain about the same this year,
- Your income will remain about the same as last year, but your adjustments, deductions, or credits will increase significantly, or
- You got a refund last year; your income, adjustments, and deductions will remain about the same as last year; but you will qualify for one or more tax credits this year that you did not qualify for last year.

Note. Adjustments to income are listed on Form 1040 and Form 1040A near the bottom of page 1. Itemized deductions appear on Schedule A (Form 1040). Credits appear on page 2 of Form 1040 and Form 1040A. See also Figures 1 (page 5) and 2 (page 8).

Adjusting Your Withholding

If you are not having enough tax withheld or you are having too much tax withheld, you should either increase or decrease your withholding.

You increase or decrease your withholding by filling out a new Form W-4 and giving it to your employer. You can use the worksheets and information in this publication to help you complete Form W-4. You can get a blank Form W-4 from your employer, use the Form W-4 on pages 10 and 11 of this publication, or print the form from www.irs.gov.

How Do I Increase My Withholding?

There are two ways to increase your withholding. You can:

- Decrease the number of allowances you claim on Form W-4, line 5, or
- Enter an additional amount that you want withheld from each paycheck on Form W-4, line 6.

Requesting an additional amount withheld. You can request that an additional amount be withheld from each paycheck by following these steps.

- 1. Complete Worksheets 1 and 9.
- Complete a new Form W-4 if the amount on Worksheet 9, line 5:
 - a. Is more than you want to pay with your tax return or in quarterly estimated tax payments, or
 - b. Would cause you to pay a penalty when you file your tax return for 2009.
- Enter on your new Form W-4, line 5, the same number of withholding allowances your employer now uses for your withholding. This is the number of allowances you entered on the last Form W-4 you gave your employer.
- 4. Enter on your new Form W-4, line 6, the amount from Worksheet 9, line 6.
- 5. Give your newly completed Form W-4 to your employer.

If you have this additional amount withheld from your pay each payday, you should avoid owing a large amount at the end of the year.

Example. Early in 2009, Steve Miller used Worksheets 1, 4, and 9 to project his 2009 tax liability (\$4,316) and his withholding for the year (\$3,516). Steve's tax will be under withheld by \$800 (\$4,316 – \$3,516). Either he will have to pay this amount when he files his 2009 tax return or he can increase his withholding now. Steve gets a new Form W-4 from his employer, who tells him that there are 50 paydays remaining in 2009. Steve completes the form as before, entering the same number of withholding allowances as before, but, in addition, entering \$16 (\$800 \div 50) on line 6 of the form. This is the additional amount to be withheld from his pay each payday. He gives the completed form to his employer.

What if I have more than one job or my spouse also has a job? You are more likely to need to increase your withholding if you have more than one job or if you are married filing jointly and your spouse also works. If this is the case, you can increase your withholding for one or more of the jobs.

You can apply the amount on Worksheet 9, line 5, to only one job or divide it between the jobs any way you wish. For each job, determine the extra amount that you want to apply to that job and divide that amount by the number of paydays remaining in 2009 for that job. This will give you the additional amount to enter on line 6 of the Form W-4 you will file for that job. You need to give your employer a new Form W-4 for each job for which you are changing your withholding.

Example. Meg Green works in a store and earns \$46,000 a year. Her husband, John, works full-time in manufacturing and earns \$68,000 a year. In 2009, they will also have \$184 in taxable interest and \$1,000 of other taxable income. They expect to file a joint income tax return. Meg and John complete Worksheets 1, 4, and 9. Worksheet 9, line 5, shows that they will owe an additional \$4,459 after subtracting their withholding for the year. They can divide the \$4,459 any way they want. They can enter

an additional amount on either of their Forms W-4, or divide it between them. They decide to have the additional amount withheld from John's wages, so they enter \$91 (\$4,459 ÷ 49 remaining paydays) on line 6 of his Form W-4. Both claim the same number of allowances as before.

How Do I Decrease My Withholding?

If your completed Worksheets 1 and 9 show that you may have more tax withheld than your projected tax liability for 2009, you may be able to decrease your withholding. There are two ways to do this. You can:

- Decrease any additional amount (Form W-4, line 6) you are having withheld, or
- Increase the number of allowances you claim on Form W-4, line 5.



You can claim only the number of allowances to which you are entitled. To see if you can decrease your withholding by increasing your al-

lowances, see the Form W-4 instructions and the rest of this publication. If your expected adjusted gross income for 2009 is more than \$166,800, also see chapter 1 of Publication 505.

Increasing the number of allowances I can claim. You figure and increase the number of withholding allowances you can claim as follows.

- On a new Form W-4, complete the Personal Allowances Worksheet.
- If you plan to itemize deductions, claim adjustments to income, or claim tax credits, complete a new Deductions and Adjustments Worksheet. If you plan to claim tax credits, see Converting Credits to Withholding Allowances next.
- 3. If you meet the criteria on line H of the Form W-4 Personal Allowances Worksheet, complete a new Two-Earners/Multiple Jobs Worksheet.
- 4. If the number of allowances you can claim on Form W-4, line 5, is different from the number you already are claiming, give the newly completed Form W-4 to your employer.

Converting Credits to Withholding Allowances

Figure 2, on page 8, shows many of the tax credits you may be able to use to reduce your withholding. Some of

these are new or revised for 2009. See Publication 553 for information.

The Form W-4 Personal Allowances Worksheet provides only rough adjustments for the child and dependent care credit (line F) and the child tax credit (line G). Complete Worksheet 8 (see page 19) to figure these credits more accurately and also take other credits into account.

Include the amount from line 12 of Worksheet 8 in the total on line 5 of the Deductions and Adjustments Worksheet. Then complete the Deductions and Adjustments Worksheet and the rest of Form W-4.



If you take the child and dependent care credit into account on Worksheet 8, enter -0- on line F of the Personal Allowances Worksheet. If you take

the child tax credit into account on Worksheet 8, enter -0on line G of the Personal Allowances Worksheet.

Example. Brett and Alyssa Davis are married and expect to file a joint return for 2009. Their estimated income from all sources is \$68,000. They also expect to have \$15,900 of itemized deductions. Their projected tax credits include a child and dependent care credit of \$960 and a mortgage interest credit of \$1,700.

The Davis' complete Worksheet 8, as follows, to see whether they can convert their tax credits into additional withholding allowances.

- Line 1, expected child and dependent care credit— \$960.
- Line 9, expected mortgage interest credit—\$1,700.
- 3. Line 10, total estimated tax credits—\$2,660.
- 4. Line 11—6.7. Their combined taxable income from all sources, \$68,000, falls between \$38,001 and \$90,000 on the table for married filing jointly or qualifying widow(er). The number to the right of this range is 6.7.
- 5. Line 12, multiply line 10 by line 11—\$17,822.

Then the Davis' complete the Form W-4 worksheets.

- Because they chose to account for their child and dependent care credit on the Deductions and Adjustments Worksheet, they enter -0- on line F of the Personal Allowances Worksheet and figure a new total for line H.
- They take the result on line 12 of Worksheet 8, add it to their other adjustments on line 5 of the Form W-4 Deductions and Adjustments Worksheet, and complete the Form W-4 worksheets.

When Will My New Form W-4 Go Into Effect?

If the change is for the current year, your employer must put your new Form W-4 into effect no later than the start of the first payroll period ending on or after the 30th day after the day on which you give your employer your revised Form W-4.

If the change is for next year, your new Form W-4 will not take effect until next year.

IRS Review of Your Withholding

Generally, the amount your employer withholds for federal income tax must be based on your Form W-4. However, whether you are entitled to claim exempt status or a certain number of withholding allowances is subject to review by the IRS. If the IRS determines that you cannot claim more than a specified number of withholding allowances or claim a complete exemption from withholding, the IRS will issue a notice of the maximum number of withholding allowances permitted (commonly referred to as a "lock-in letter") to both you and your employer.

If you receive a lock-in letter, the IRS has instructed your employer to begin withholding income tax from your wages based on the withholding rate (marital status) and maximum number of allowances specified in the letter. In addition, your employer has been instructed not to honor your current Form W-4 or a new Form W-4 unless it results in more withholding than the lock-in letter allows.

The IRS will provide a period of time during which you can dispute the determination before your employer adjusts your withholding. Follow the instructions in your letter if you wish to submit a new Form W-4 or contact the Withholding Compliance Unit with questions. Additional information is available on the IRS website at www.irs.gov. Enter the keyword "withholding compliance questions" in the search box.

Retirees Returning to the Workforce

When you first began receiving your pension, you told the payer how much tax to withhold, if any, by completing Form W-4P, Withholding Certificate for Pension or Annuity Payments (or something similar). However, if your retirement pay is from the military or certain deferred compensation plans, you completed Form W-4 instead of Form

Figure 2. **Tax Credits**

For more information about the	See
Adoption credit	Form 8839 instructions
Alternative fuel vehicle refueling property credit	Form 8911 instructions
Alternative motor vehicle credit	Form 8910 instructions
Child and dependent care expenses, credit for	Publication 503, Child and Dependent Care Expenses
Child tax credit (including additional child tax credit)	Instructions for Form 1040 or Form 1040A
District of Columbia first-time homebuyer credit	Form 8859 instructions
Earned income credit (unless you requested advance payment of the credit)	Publication 596, Earned Income Credit
Education credits	Publication 970, Tax Benefits for Education
Elderly or the disabled, credit for the	Publication 524, Credit for the Elderly or the Disabled
First-time homebuyer credit	Form 5405 instructions
Foreign tax credit (except any credit that applies to wages not subject to U.S. income tax withholding because they are subject to income tax withholding by a foreign country)	Publication 514, Foreign Tax Credit for Individuals
General business credit	Form 3800, General Business Credit
Health coverage tax credit	Publication 502, Medical and Dental Expenses
Making work pay credit (including special credit for government retirees)	Worksheet 12
Mortgage interest credit	Publication 530, Tax Information for First-Time Homeowners
Plug-in electric drive motor vehicle credit	Form 8834 instructions
Prior year minimum tax, credit for (if you paid alternative minimum tax in an earlier year)	Form 8801 instructions
Residential energy credits	Form 5695 instructions
Retirement savings contributions credit (saver's credit)	Publication 590, Individual Retirement Arrangements (IRAs)
Tax credit bonds, credit to holders of	Form 8912 instructions

W-4P. You completed either form based on your projected income at that time. Now that you are returning to the workforce, your new Form W-4 (given to your employer) and your Form W-4 or W-4P (on file with your pension plan) must work together to determine the correct amount of withholding for your new amount of income.

The worksheets that come with Forms W-4 and W-4P are basically the same, so you can use either set of worksheets to figure out how many withholding allowances you are entitled to claim. Start off with the Personal Allowances Worksheet. Then, if you will be itemizing your deductions, claiming adjustments to income, or claiming tax credits when you file your tax return, complete the Deductions and Adjustments Worksheet.

The third worksheet is the most important for this situation. Form W-4 calls it the Two-Earners/Multiple Jobs Worksheet, Form W-4P calls it the Multiple Pensions/ More-Than-One-Income Worksheet—both are the same. If you have more than one source of income you may need to claim fewer withholding allowances, or request your employer to withhold an additional amount from each paycheck, to have enough withholding to cover the tax on your higher income.

Once you have figured out how many allowances you are entitled to claim, look at the income from both your pension and your new job, and how often you receive payments. It is your decision how to divide up your withholding allowances between these sources of income. For example, you may want to "take home" most of your weekly paycheck to use as spending money and use your pension to "pay the bills." In that case, change your Form W-4P to zero allowances and claim all that you are entitled to on your Form W-4.

There are a couple of ways you can get a better idea of how much tax will be withheld when claiming a certain number of allowances.

- Use the withholding tables in Publication 15-T, New Wage Withholding and Advance Earned Income Credit Payment Tables.
- Contact your pension provider and your employer's payroll department.

And remember, this is not a final decision. If you do not get the correct amount of withholding with the first Forms W-4 and W-4P you submit, you should refigure your allowances (or divide them differently) using the information and worksheets in this publication, or the resources mentioned above.

You should go through this same process each time your life situation changes, whether it be for personal or financial reasons. You may need more tax withheld, or you may need less.

Insurance Premiums for Retired Public Safety Officers

If you are an eligible retired public safety officer (law enforcement officer, firefighter, chaplain, or member of a rescue squad or ambulance crew), you can elect to exclude from income distributions made from your eligible retirement plan that are used to pay the premiums for accident or health insurance or long-term care insurance. The premiums can be for coverage for you, your spouse, or dependents. The distribution must be made directly from the plan to the insurance provider. You can exclude from income the smaller of the amount of the insurance premiums or \$3,000. You can only make this election for amounts that would otherwise be included in your income.

An eligible retirement plan is a governmental plan that is:

- · a qualified trust,
- a section 403(a) plan,
- a section 403(b) annuity, or
- a section 457(b) plan.

If you wish to make the election, see the instructions for Form 1040.

Form W-4 (2009)

Purpose. Complete Form W-4 so that your employer can withhold the correct federal income tax from your pay. Consider completing a new Form W-4 each year and when your personal or financial situation changes.

Exemption from withholding. If you are exempt, complete only lines 1, 2, 3, 4, and 7 and sign the form to validate it. Your exemption for 2009 expires February 16, 2010. See Pub. 505, Tax Withholding and Estimated Tax.

Note. You cannot claim exemption from withholding if (a) your income exceeds \$950 and includes more than \$300 of unearned income (for example, interest and dividends) and (b) another person can claim you as a dependent on their tax return.

Basic instructions. If you are not exempt, complete the Personal Allowances Worksheet below. The worksheets on page 2 further adjust your withholding allowances based on itemized deductions, certain credits, adjustments to income, or two-earner/multiple job situations.

Complete all worksheets that apply. However, you may claim fewer (or zero) allowances. For regular wages, withholding must be based on allowances you claimed and may not be a flat amount or percentage of wages.

Head of household. Generally, you may claim head of household filing status on your tax return only if you are unmarried and pay more than 50% of the costs of keeping up a home for yourself and your dependent(s) or other qualifying individuals. See Pub. 501, Exemptions, Standard Deduction, and Filing Information, for information.

Tax credits. You can take projected tax credits into account in figuring your allowable number of withholding allowances. Credits for child or dependent care expenses and the child tax credit may be claimed using the Personal Allowances Worksheet below. See Pub. 919, How Do I Adjust My Tax Withholding, for information on converting your other credits into withholding allowances.

Nonwage income. If you have a large amount of nonwage income, such as interest or

dividends, consider making estimated tax payments using Form 1040-ES, Estimated Tax for Individuals. Otherwise, you may owe additional tax. If you have pension or annuity income, see Pub. 919 to find out if you should adjust your withholding on Form W-4 or W-4P.

Two earners or multiple jobs. If you have a working spouse or more than one job, figure the total number of allowances you are entitled to claim on all jobs using worksheets from only one Form W-4. Your withholding usually will be most accurate when all allowances are claimed on the Form W-4 for the highest paying job and zero allowances are claimed on the others. See Pub. 919 for details.

Nonresident alien. If you are a nonresident alien, see the Instructions for Form 8233 before completing this Form W-4.

Check your withholding. After your Form W-4 takes effect, use Pub. 919 to see how the amount you are having withheld compares to your projected total tax for 2009. See Pub. 919, especially if your earnings exceed \$130,000 (Single) or \$180,000 (Married).

inc	ome, or two-earner/multiple job situations.						
	Personal Al	lowances Workshe	et (Keep for	your records.)			
Α	Enter "1" for yourself if no one else can clai	im you as a dependent				A .	
	You are single and have of)		
В	Enter "1" if: \ \ \ You are married, have only				}	В .	
	Your wages from a second	job or your spouse's wa	ges (or the total	of both) are \$1,50	00 or less.		
С	Enter "1" for your spouse. But, you may che						
	more than one job. (Entering "-0-" may help					C .	
D	Enter number of dependents (other than you						
Е	Enter "1" if you will file as head of househo	•				· _	
F	Enter "1" if you have at least \$1,800 of child	•	•			F .	
	(Note. Do not include child support paymen		•	•			
G	Child Tax Credit (including additional child	,					
	• If your total income will be less than \$61,000 (\$90,00						
	 If your total income will be between \$61,00 child plus "1" additional if you have six or 			if married), enter	"1" for each e	ligible G	
н	Add lines A through G and enter total here. (Note.	•		exemptions you cla	im on vour tax r	eturn) 🕨 📙	
••	For accuracy, (• If you plan to itemize or co	•			•	,	tions
	complete all and Adjustments Works	sheet on page 2.		·	0.		
	worksheets If you have more than one job	_			0	,	
	\$40,000 (\$25,000 if married), so If neither of the above situ		•	1 0			
_	t in neutron of the above site	dations applies, stop ne	Te and enter th	C Hamber Hom III	011011111000	77 701111 77 4 2	ociow.
	Cut here and give Fo	orm W-4 to your employ	er. Keep the to	p part for your re	cords		
	M _ /	's Withholding	Allowan	ce Certific	ate	OMB No. 15	45-0074
For	m •••	ed to claim a certain numb				900	10
		IRS. Your employer may b					J
1	Type or print your first name and middle initial.	Last name			2 Your socia	al security num	ber
	Home address (number and street or rural route)		3 Single	Married Marri	ed but withhold	at higher Single	rate
				legally separated, or spou			
	City or town, state, and ZIP code		4 If your last n	ame differs from tha	at shown on you	r social securit	ty card,
			check here. Y	ou must call 1-800-	772-1213 for a re	placement card	d. ▶ 🗀
5	Total number of allowances you are claiming	ng (from line H above o	r from the appl	icable worksheet	on page 2)	5	
6	Additional amount, if any, you want withhe	eld from each paycheck				6 \$	
7	I claim exemption from withholding for 200			following condition	ns for exempt	ion.	
	• Last year I had a right to a refund of all	federal income tax with	held because I	had no tax liabil	ity and		
	 This year I expect a refund of all federal 	income tax withheld be	ecause I expec	t to have no tax I	iability.		
	If you meet both conditions, write "Exempt				7		
Unc	der penalties of perjury, I declare that I have examined	this certificate and to the be	st of my knowledg	ge and belief, it is true	e, correct, and co	omplete.	
Em	ployee's signature						
(Fo	rm is not valid unless you sign it.)				Date ►		
8	Employer's name and address (Employer: Complete	e lines 8 and 10 only if sendi	ng to the IRS.)	9 Office code (optional)	10 Employer id	dentification numl	ber (EIN)
8	Employer's name and address (Employer: Complete	e lines 8 and 10 only if sendi	ng to the IRS.)	9 Office code (optional)	10 Employer id	dentification numl	ber (EIN)

Page 10 Publication 919 (2009)

Form W-4 (2009)

-orm	W-4 (2009)		Page Z
	Deductions and Adjustments Worksheet		
Not	te. Use this worksheet only if you plan to itemize deductions, claim certain credits, adjustments to income, or an add Enter an estimate of your 2009 itemized deductions. These include qualifying home mortgage interest, charitable contributions, state and local taxes, medical expenses in excess of 7.5% of your income, and miscellaneous deductions. (For 2009, you may have to reduce your itemized deductions if your income is over \$166,800 (\$83,400 if married filing separately). See Worksheet 2 in Pub. 919 for details.)	litiona	l standard deduction.
2	Enter: \$11,400 if married filing jointly or qualifying widow(er) \$ 8,350 if head of household \$ 5,700 if single or married filing separately	2	\$
3	Subtract line 2 from line 1. If zero or less, enter "-0-"	3	\$
4	Enter an estimate of your 2009 adjustments to income and any additional standard deduction. (Pub. 919)	4	\$
5	Add lines 3 and 4 and enter the total. (Include any amount for credits from Worksheet 8 in Pub. 919.) .	5	\$
6	Enter an estimate of your 2009 nonwage income (such as dividends or interest)	6	\$
	Subtract line 6 from line 5. If zero or less, enter "-0-"	7	\$
8	Divide the amount on line 7 by \$3,500 and enter the result here. Drop any fraction	8	
9	Enter the number from the Personal Allowances Worksheet, line H, page 1	9	
10	Add lines 8 and 9 and enter the total here. If you plan to use the Two-Earners/Multiple Jobs Worksheet , also enter this total on line 1 below. Otherwise, stop here and enter this total on Form W-4, line 5, page 1	10	

	Two-Earners/Multiple Jobs Worksheet (See Two earners or multiple jobs on	page	: 1.)
No	te. Use this worksheet only if the instructions under line H on page 1 direct you here.		
1	Enter the number from line H, page 1 (or from line 10 above if you used the Deductions and Adjustments Worksheet)	1	
2	Find the number in Table 1 below that applies to the LOWEST paying job and enter it here. However, if you are married filing jointly and wages from the highest paying job are \$50,000 or less, do not enter more than "3."	2	
3	If line 1 is more than or equal to line 2, subtract line 2 from line 1. Enter the result here (if zero, enter "-0-") and on Form W-4, line 5, page 1. Do not use the rest of this worksheet	3	
No	te. If line 1 is less than line 2, enter "-0-" on Form W-4, line 5, page 1. Complete lines 4–9 below to calcu withholding amount necessary to avoid a year-end tax bill.	late t	he additional
4	Enter the number from line 2 of this worksheet		
5	Enter the number from line 1 of this worksheet		
6	Subtract line 5 from line 4	6	
7	Find the amount in Table 2 below that applies to the HIGHEST paying job and enter it here	7	\$
8	Multiply line 7 by line 6 and enter the result here. This is the additional annual withholding needed	8	\$
9	Divide line 8 by the number of pay periods remaining in 2009. For example, divide by 26 if you are paid every two weeks and you complete this form in December 2008. Enter the result here and on Form W-4,		
	line 6, page 1. This is the additional amount to be withheld from each paycheck	9	\$
	T-61- A		

	Tab	ole 1			Tal	ble 2	
Married Filing	Jointly	All Other	's	Married Filing Jointly All Others			
If wages from LOWEST paying job are—	Enter on line 2 above	If wages from LOWEST paying job are—	Enter on line 2 above	If wages from HIGHEST paying job are—	Enter on line 7 above	If wages from HIGHEST paying job are—	Enter on line 7 above
\$0 - \$4,500 4,501 - 9,000 9,001 - 18,000 18,001 - 22,000 22,001 - 26,000 26,001 - 32,000 32,001 - 38,000 38,001 - 46,000 46,001 - 55,000 55,001 - 60,000 60,001 - 65,000 65,001 - 75,000 75,001 - 95,000 95,001 - 105,000 105,001 - 120,000 120,001 and over	0 1 2 3 4 5 6 7 8 9 10 11 12 13 14 15	\$0 - \$6,000 6,001 - 12,000 12,001 - 19,000 19,001 - 26,000 26,001 - 35,000 35,001 - 50,000 50,001 - 65,000 65,001 - 80,000 80,001 - 90,000 90,001 - 120,000 120,001 and over	0 1 2 3 4 5 6 7 8 9 10	\$0 - \$65,000 65,001 - 120,000 120,001 - 185,000 185,001 - 330,000 330,001 and over	\$550 910 1,020 1,200 1,280	\$0 - \$35,000 35,001 - 90,000 90,001 - 165,000 165,001 - 370,000 370,001 and over	\$550 910 1,020 1,200 1,280

Privacy Act and Paperwork Reduction Act Notice. We ask for the information on this form to carry out the Internal Revenue laws of the United States. The Internal Revenue Code requires this information under sections 3402(f)(2)(A) and 6109 and their regulations. Failure to provide a properly completed form will result in your being treated as a single person who claims no withholding allowances; providing fraudulent information may also subject you to penalties. Routine uses of this information include giving it to the Department of Justice for civil and criminal litigation, to cities, states, the District of Columbia, and U.S. commonwealths and possessions for use in administering their tax laws, and using it in the National Directory of New Hires. We may also disclose this information to other countries under a tax treaty, to federal and state agencies to enforce federal nontax criminal laws, or to federal law enforcement and intelligence agencies to combat terrorism.

You are not required to provide the information requested on a form that is subject to the Paperwork Reduction Act unless the form displays a valid OMB control number. Books or records relating to a form or its instructions must be retained as long as their contents may become material in the administration of any Internal Revenue law. Generally, tax returns and return information are confidential, as required by Code section 6103.

The average time and expenses required to complete and file this form will vary depending on individual circumstances. For estimated averages, see the instructions for your income tax return.

If you have suggestions for making this form simpler, we would be happy to hear from you. See the instructions for your income tax return.

Figure 3. Worksheets and Tables

Use the following worksheets and tables to figure your correct withholding and adjustments.

Use	On page	То
Worksheet 1 Projected Tax for 2009	13	Project the taxable income you will have for 2009 and figure the amount of tax you will have to pay on that income.
Worksheet 2 Phaseout of Itemized Deductions for 2009	14	Figure the reduced amount of your projected itemized deductions on Schedule A (Form 1040) if they are limited because your projected adjusted gross income is more than \$166,800 (\$83,400 if married filing separately).
Worksheet 3 Reduction of Exemption Amount for 2009	14	Figure the reduced amount of your projected exemptions if your exemptions are limited because your projected adjusted gross income for your projected filing status is more than: \$166,800 if single; \$250,200 if married filing jointly or qualifying widow(er); \$125,100 if married filing separately; or \$208,500 if head of household.
Worksheet 4 Tax Computation Worksheets for 2009	15-16	Figure the amount of tax on your projected taxable income.
Worksheet 5 Figuring 2009 Tax if You Expect to Have a Net Capital Gain or Qualified Dividends	17	Figure the amount of tax when your projected 2009 taxable income includes a net capital gain or qualified dividends.
Worksheet 6 Figuring 2009 Tax if You Expect to Exclude Foreign Earned Income or Exclude or Deduct Housing	18	Figure your tax if you expect to claim a foreign earned income exclusion, housing exclusion, or housing deduction on Form 2555 or Form 2555-EZ.
Worksheet 7 Self-Employment Tax for 2009	18	Figure your projected self-employment tax for 2009 if you and/or your spouse are self-employed in 2009 and the total of your (or your spouse's) wages and self-employment income will be more than \$106,800.
Worksheet 8 Converting Credits to Withholding Allowances for 2009 Form W-4	19	Figure how much of an adjustment to make to line 5 of the Form W-4 Deductions and Adjustments Worksheet to account for your projected tax credits that are not otherwise taken into consideration.
Worksheet 9 Projected Withholding for 2009	20	Project the amount of federal income tax that you will have withheld in 2009, compare your projected withholding with your projected tax, and determine whether the amount withheld each payday should be adjusted.
Worksheet 10 Standard Deduction for 2009	21	Determine your projected standard deduction for 2009.
Worksheet 11 Additional Exemption Amount for Taxpayers Housing Midwestern Displaced Individuals	22	Figure your additional exemption amount if you expect to house individuals displaced by a Midwestern disaster. See Publication 4492-B, Information for Affected Taxpayers in the Midwestern Disaster Areas, for qualifications.
Worksheet 12 Making Work Pay credit	22	Figure your Making Work Pay credit, which includes the special credit for government retirees.

Worksheet 1. Projected Tax for 2009

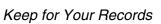




Use	this worksheet to figure the amount of your projected tax for 2009. Note. Enter combined amounts if married filing join	ntly.	
1.	Enter amount of adjusted gross income (AGI) you expect in 2009. (To determine this, you may want to start with the AGI on your last year's return, and add or subtract your expected changes. Also take into account items listed under <i>What's New</i> , earlier.)		
	Note. If self-employed, first complete Worksheet 7 to figure the deduction for one-half of self-employment tax. Subtract that amount to figure the line 1 entry	1	
2.	If you:		
	 Do not plan to itemize deductions on Schedule A (Form 1040), use Worksheet 10 to figure your expected standard deduction. 		
	Plan to itemize deductions, and the amount on line 1 is:		
	 Not more than \$166,800 (\$83,400 if married filing separately), enter the total itemized deductions you expect after applying any limits (such as the 7.5% limit on medical expenses). 		
	• More than \$166,800 (\$83,400 if married filing separately), use Worksheet 2 to figure the amount to enter here	2	
3.	Subtract line 2 from line 1 (if zero or less, enter -0- and go to line 6)	3	
4.	If the amount on line 1 is:		
	Not more than the amount shown below for your 2009 filing status, multiply the number of exemptions you plan to claim on your 2009 tax return by \$3,650 and enter the result here.	4	
	 More than the amount shown below for your 2009 filing status, use Worksheet 3 to figure the amount to enter here Single — \$166,800 Married filing jointly or Qualifying widow(er) — \$250,200 Married filing separately — \$125,100 Head of household — \$208,500 		
5.	Expected taxable income. Subtract line 4 from line 3 (if zero or less, enter -0- here and on line 6, then go to line 7)	5	
6.	If the amount on line 1:		
	 Does not include a net capital gain or qualified dividends and you did not exclude foreign earned income or exclude or deduct housing in arriving at the amount on line 1, use the appropriate section of Worksheet 4 to figure the tax to enter here. 		
	• Includes a net capital gain or qualified dividends, use Worksheet 5 to figure the tax to enter here		
	Was figured by excluding foreign earned income or excluding or deducting housing, use Worksheet 6 to figure the tax to enter here	6	
7.	Enter any expected additional taxes from an election to report your child's interest and dividends (Form 8814), lump-sum distributions (Form 4972), any recapture of education credits, and alternative minimum tax (Form 6251)	7	
8.	Add lines 6 and 7	8	
9.	Enter the amount of any expected tax credits. See Figure 2 on page 8	9	
10.	Subtract line 9 from line 8 (if zero or less, enter -0-)	10	
11.	Self-employment tax. If you expect to file jointly and both of you are self-employed, figure the self-employment tax for each of you separately and enter the total on line 11.		
	If the projected total of your net self-employment income* multiplied by 92.35% (.9235) is:		
	• Less than \$400, enter -0- on line 11		
	 \$400 or more, and together with your wages is not more than \$106,800, multiply your expected net self-employment income by 92.35% (.9235). Multiply that result by 15.3% (.153) and enter here 		
	• \$400 or more, and together with your wages is more than \$106,800, use Worksheet 7 to figure the amount to enter here	11	
12.	Enter the total of any other expected taxes**	12	
13.	Projected tax for 2009. Add lines 10 through 12. Enter the total here and on Worksheet 9, line 1	13	

^{*} If you will have farm income and also receive social security retirement or disability benefits, do not include your expected Conservation Reserve Program payments that will be included on Schedule F (Form 1040) or listed on Schedule K-1 (Form 1065).
*** Use the instructions for the 2008 Form 1040 to determine if you expect to owe, for 2009, any of the taxes that would have been entered on your 2008 Form 1040, lines 59 and 60, and any write-ins on line 61.

Worksheet 2. Phaseout of Itemized Deductions for 2009





Use this worksheet to figure the amount to enter on Worksheet 1, line 2, and on the F	orm W-4	4 Deductions and Adjustr	ments '	Worksheet, line 1.
Enter the total itemized deductions you expect for 2009 after applying any limits (such as the 7.5% limit on medical expenses)	1			
2. Enter the amount included in line 1 for medical and dental expenses, investment interest, casualty and theft losses, and gambling losses (after applying the same limits used in line 1)	2			
3. Subtract line 2 from line 1	3			
Note. If the amount on line 3 is zero or less, stop here. Your deduction is not limited. Enter on Worksheet 1, line 2, the larger of the amount from line 1 of this worksheet or your standard deduction from Worksheet 10, line 11.				
4. Multiply line 3 by 80% (.80)	4			
5. Enter the amount from Worksheet 1, line 1	5			
6. Enter \$166,800 (\$83,400 if married filing separately)	6			
7. Subtract line 6 from line 5	7			
Note. If the amount on line 7 is zero or less, stop here. Your deduction is not limited. Enter on Worksheet 1, line 2, the larger of the amount from line 1 of this worksheet or your standard deduction from Worksheet 10, line 11.				
8. Multiply line 7 by 3% (.03)	8			
9. Enter the smaller of line 4 or line 8			9	
10. Divide line 9 by 1.5			10	
11. Subtract line 10 from line 9			11	
12. Subtract line 11 from line 1. Enter the result here, on line 2 of Worksheet 1, and o the Form W-4 Deductions and Adjustments Worksheet			12	

Worksheet 3. Reduction of Exemption Amount for 2009



Wo	rksheet 3. Reduction of Exemption Amount for 2009 Keep	for You	r Records	
Use	this worksheet to figure the amount to enter on Worksheet 1, line 4.			
1.	Multiply \$3,650 by the number of exemptions you plan to claim	1		
2.	Enter the amount from Worksheet 1, line 1	2		
3.	Enter: \$166,800 if single \$250,200 if married filing jointly or qualifying widow(er) \$125,100 if married filing separately \$208,500 if head of household	3		
4.	Subtract line 3 from line 2	4		
5.	Is line 4 more than \$122,500 (\$61,250 if married filing separately)?			
	☐ Yes. Multiply \$2,433 by the number of exemptions you plan to claim and enter the result here and on Worksheet 1, line 4. Do not complete the rest of this worksheet.			
	□ No. Divide line 4 by \$2,500 (\$1,250 if married filing separately). If the result is not a whole number, increase it to the next higher whole number (for example, increase 0.0004 to 1)	5		
6.	Multiply line 5 by 2% (.02). Enter the result as a decimal	6		
7.	Multiply line 1 by line 6	7		
8.	Divide line 7 by 3.0	8		
9.	Subtract line 8 from line 1. Enter the result here and on Worksheet 1, line 4	9		

Worksheet 4. Tax Computation Worksheets for 2009



Note. If you are required to use this worksheet to figure the tax on an amount from Worksheet 5 (line 1 or 14), or Worksheet 6 (line 2 or 3), enter the amount from that worksheet in column (a) of the row that applies to the amount you are looking up. Enter the result on the appropriate line of the worksheet you are completing.

a. Single

Inc	d Taxable ome ssheet 1, s* is — But not over	(a) Enter amount from Worksheet 1, line 5*	(b) Multiplication amount	(c) Multiply (a) by (b)	(d) Subtraction amount	(e) Subtract (d) from (c). Enter the result here and on Worksheet 1, line 6*
\$0	\$8,350		× 10% (.10)		\$0	
8,350	33,950		× 15% (.15)		417.50	
33,950	82,250		× 25% (.25)		3,812.50	
82,250	171,550		× 28% (.28)		6,280.00	
171,550	372,950		× 33% (.33)		14,857.50	
372,950			× 35% (.35)		22,316.50	

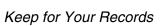
^{*} If you are using Worksheet 5, for column (a), use the amount from line 1 or line 14 and enter the result (from column (e)) on line 29 or line 31, as appropriate. If you are using Worksheet 6, for column (a), use the amount from line 2 or line 3 and enter the result (from column (e)) on line 5 or line 4, as appropriate.

b. Head of Household

Use this worksheet to figure the amount to enter on Worksheet 1, line 6, if you expect your filing status for 2009 to be **Head of** Household. **Expected Taxable** (a) (c) (d) Subtraction Income Enter amount Multiplication Multiply Subtract (d) from (c). Enter the result If Worksheet 1, from amount (a) by (b) amount here and on Worksheet 1, line 6* Worksheet 1, line 5* is line 5* But not Over over \$0 \$11.950 $\times 10\% (.10)$ \$0 11,950 45,500 $\times 15\% (.15)$ 597.50 117,450 5,147.50 45,500 $\times 25\%$ (.25) 117,450 190,200 8,671.00 $\times 28\% (.28)$ 190,200 372,950 $\times 33\% (.33)$ 18,181.00 372.950 $\times 35\% (.35)$ 25.640.00

^{*} If you are using Worksheet 5, for column (a), use the amount from line 1 or line 14 and enter the result (from column (e)) on line 29 or line 31, as appropriate. If you are using Worksheet 6, for column (a), use the amount from line 2 or line 3 and enter the result (from column (e)) on line 5 or line 4, as appropriate.

c. Married Filing Jointly or Qualifying Widow(er)





Use this worksheet to figure the amount to enter on Worksheet 1, line 6, if you expect your filing status for 2009 to be **Married Filing Jointly or Qualifying Widow(er)**.

Expected Taxable Income If Worksheet 1, Iine 5* is — Over But not over		(a) Enter amount from Worksheet 1, line 5*	(b) Multiplication amount	(c) Multiply (a) by (b)	(d) Subtraction amount	(e) Subtract (d) from (c). Enter the result here and on Worksheet 1, line 6*
\$0	\$16,700		× 10% (.10)		\$0	
16,700	67,900		× 15% (.15)		835.00	
67,900	137,050		× 25% (.25)		7,625.00	
137,050	208,850		× 28% (.28)		11,736.50	
208,850	372,950		× 33% (.33)		22,179.00	
372,950			× 35% (.35)		29,638.00	

^{*} If you are using Worksheet 5, for column (a), use the amount from line 1 or line 14 and enter the result (from column (e)) on line 29 or line 31, as appropriate.

If you are using Worksheet 6, for column (a), use the amount from line 2 or line 3 and enter the result (from column (e)) on line 5 or line 4, as appropriate.

d. Married Filing Separately

Use this worksheet to figure the amount to enter on Worksheet 1, line 6, if you expect your filing status for 2009 to be **Married Filing Separately**.

oopor							
Expected Taxable Income If Worksheet 1, line 5* is — Over But not over		(a) Enter amount from Worksheet 1, line 5*	(b) Multiplication amount	(c) Multiply (a) by (b)	(d) Subtraction amount	(e) Subtract (d) from (c). Enter the result here and on Worksheet 1, line 6*	
\$0	\$8,350		× 10% (.10)		\$0		
8,350	33,950		× 15% (.15)		417.50		
33,950	68,525		× 25% (.25)		3,812.50		
68,525	104,425		× 28% (.28)		5,868.25		
104,425	186,475		× 33% (.33)		11,089.50		
186,475			× 35% (.35)		14,819.00		

^{*} If you are using Worksheet 5, for column (a), use the amount from line 1 or line 14 and enter the result (from column (e)) on line 29 or line 31, as appropriate. If you are using Worksheet 6, for column (a), use the amount from line 2 or line 3 and enter the result (from column (e)) on line 5 or line 4, as appropriate.

Worksheet 5. Figuring 2009 Tax if You Expect to Have a Net Capital Gain or Qualified Dividends



Enter the amount from Worksheet 1, line 5 (or the amount from Worksheet 6, line 3, if appropriate)	_
2. Enter your expected qualified dividends for 2009* 2	
3. Enter the net capital gain expected for 2009* 3.	
4. Add lines 2 and 3	
5. Enter your 28% rate gain or loss expected for 2009**	
6. Enter the unrecaptured section 1250 gain expected for 2009	
7. Add lines 5 and 6	
8. Enter the smaller of line 3 or line 7	
9. Subtract line 8 from line 4	<u></u>
10. Subtract line 9 from line 1. If zero or less, enter -0	
11. Enter the smaller of line 1 or \$67,900 (\$33,950 if single or married filing separately, or \$45,500 if head of household)	
12. Enter the smaller of line 10 or line 11	
13. Subtract line 4 from line 1. If zero or less, enter -0-	
14. Enter the larger of line 12 or line 13	<u></u>
Note. If line 11 and line 12 are the same, skip line 15 and go to line 16.	
15. Subtract line 12 from line 11	_
Note. If lines 1 and 11 are the same, skip lines 16-28 and go to line 29.	
16. Enter the smaller of line 1 or line 9	
17. Enter the amount from line 15. If line 15 is blank, enter -0 17.	
18. Subtract line 17 from line 16. If zero or less, enter -0	<u> </u>
19. Multiply line 18 by 15% (.15)	. 19
Note. If line 6 is zero or blank, skip lines 20–25 and go to line 26.	
20. Enter the smaller of line 3 or line 6	
21. Add lines 4 and 14	
22. Enter the amount from line 1 above	
23. Subtract line 22 from line 21. If zero or less, enter -0	
24. Subtract line 23 from line 20. If zero or less, enter -0	_
25. Multiply line 24 by 25% (.25)	. 25
Note. If line 5 is zero or blank, skip lines 26–28 and go to line 29.	
26. Add lines 14, 15, 18, and 24	_
27. Subtract line 26 from line 1	_
28. Multiply line 27 by 28% (.28)	. 28
29. Figure the tax on the amount on line 14 from the appropriate section of Worksheet 4	. 29
30. Add lines 19, 25, 28, and 29	. 30.
31. Figure the tax on the amount on line 1 from the appropriate section of Worksheet 4	. 31
32. Expected tax on all taxable income (including capital gains and qualified dividends). Enter the smaller of line 30 or line 31 here and on Worksheet 1, line 6 (or if using Worksheet 6, enter on line 4 of Worksheet 6)	. 32.

^{*} If you expect to deduct investment interest expense, do not include on this line any qualified dividends or net capital gain that you will elect to treat as investment income.

** This includes a section 1202 exclusion from eligible gain on qualified small business stock and gain or loss from the sale or exchange of collectibles. See the instructions for Schedule D (Form 1040) for more information.

Worksheet 6. Figuring 2009 Tax if You Expect to Exclude Foreign Earned Income or Exclude or Deduct Housing



	must figure your tax using this worksheet if you claim a foreign earned income exclusion, housing exclusion, or housing exclusion exclusion.	ousing	deduction on
Befo	re you begin: If Worksheet 1, line 5, is zero, do not complete this worksheet.		
1.	Enter the amount from Worksheet 1, line 5	1	
2.	Enter the total foreign earned income and housing amount you (and your spouse, if filing jointly) expect to exclude or deduct in 2009 on Form 2555, lines 45 and 50, or Form 2555-EZ, line 18	2	
3.	Add lines 1 and 2	3	
4.	Tax on the amount on line 3. Use Worksheet 4 or Worksheet 5,* as appropriate	4	
5.	Tax on the amount on line 2. Use Worksheet 4	5	
6.	Subtract line 5 from line 4. Enter the result here and on Worksheet 1, line 6. If zero or less, enter -0	6	

Figuring capital gain excess. To find out if you have a capital gain excess, subtract line 5 of Worksheet 1 from line 9 of Worksheet 5. If the result is more than zero, that amount is your capital gain excess.

No capital gain excess. If you do not have a capital gain excess, complete the rest of Worksheet 5 according to its instructions. Then complete lines 5 and 6 above.

Capital gain excess. If you have a capital gain excess, complete a second Worksheet 5 in its entirety with the following modifications. Enter the amount from line 3 above on line 1 of Worksheet 5. Then complete lines 5 and 6 above. Make these modifications to Worksheet 5 only for purposes of filling out Worksheet 6 above.

- a. Reduce (but not below zero) the amount you would otherwise enter on line 3 of Worksheet 5 by your capital gain excess.
- b. Reduce (but not below zero) the amount you would otherwise enter on line 2 of Worksheet 5 by any of your capital gain excess not used in (a) above.
- c. Reduce (but not below zero) the amount you would otherwise enter on line 5 of Worksheet 5 by your capital gain excess.
- d. Reduce (but not below zero) the amount you would otherwise enter on line 6 of Worksheet 5 by your capital gain excess.

Worksheet 7. Self-Employment Tax for 2009

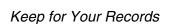
Keep for Your Records

5	

Use this worksheet to figure the amount to enter on Worksheet 1, line 11. If you are married filing jointly and you are both self-employed, complete this worksheet separately for each spouse, and combine the amounts on Worksheet 1, line 11. 1a 1b. If you will have farm income and also receive social security retirement or disability benefits, enter your expected Conservation Reserve Program payments that will be included on Schedule F (Form 1040) or 1b 2 3 4 5 \$106,800 6. Enter your expected wages for 2009 that will be subject to social security tax or the 6.2% portion of tier 6 7 Note. If line 7 is zero or less, enter -0- on line 9 and skip to line 10. 8. Enter the smaller of line 3 or line 7 8 q 10. Add line 4 and line 9. Enter the result here and on Worksheet 1, line 11. If you expect to file jointly, combine the result with your spouse's expected self-employment tax and enter the total on Worksheet 10 11. Multiply line 10 by .50. This is your expected deduction for one-half of your self-employment tax. Subtract this amount when figuring your

^{*}If using Worksheet 5 (Figuring 2009 Tax if You Expect to Have a Net Capital Gain or Qualified Dividends), enter the amount from line 3 above on line 1 of Worksheet 5. Complete Worksheet 5 through line 9. Next, determine if you have a capital gain excess.

Worksheet 8. Converting Credits to Withholding Allowances for 2009 Form W-4





Use this worksheet to figure an additional amount to enter on the Form W-4 Deductions and Allowances Worksheet, line 5. For more information on these credits, see *Converting Credits to Withholding Allowances*, earlier.

Caution. If you enter an amount on line 1 of this worksheet, enter -0- on line F of the Form W-4 Personal Allowances Worksheet. If you enter an amount on line 3 of this worksheet, enter -0- on line G of the Form W-4 Personal Allowances Worksheet.

For lines 1 through 9, enter the projected amount for each credit you expect to take.		
1. Credit for child and dependent care expenses (see Caution above)	1	
2. Credit for the elderly or the disabled	2	
3. Child tax credit (including additional child tax credit) (see Caution above)	3	
4. Education credits	. 4	
5. Adoption credit	. 5	
6. Foreign tax credit	. 6	
7. Retirement savings contributions credit	. 7	
8. Earned income credit (unless you requested advance payment)	8	
9. Other credits (see Figure 2)	. 9	
10. Add lines 1 through 9. This is your total estimated tax credits	. 10	

11. Using the table below that matches your filing status, find the line in the table that matches your combined income from all sources. Then, enter on line 11 the multiplication factor shown next to your income.

Married Filing Jointly or Qualifying Widow(er)							
If your combine from all sources	Multiply credits by:						
\$0	-	\$38,00	0	10.0			
38,001	-	90,00	0	6.7			
90,001	-	160,00	0	4.0			
160,001	-	250,00	0	3.6			
250,001	-	410,00	0	3.0			
410,001	an	d over -	_	2.8			

I	Hea	d of Household	
If your combinal sources is:	Multiply credits by:		
\$0	-	\$27,000	10.0
27,001	-	61,000	6.7
61,001	-	135,000	4.0
135,001	-	220,000	3.6
220,001	-	410,000	3.0
410,001		and over —	2.8

		Single	
If your combine from all sources	Multiply credits by:		
\$0	-	\$18,000	10.0
18,001	-	43,000	6.7
43,001	-	95,000	4.0
95,001	-	190,000	3.6
190,001	-	410,000	3.0
410,001	an	d over —	2.8

Married Filing Separately						
If your combin all sources is:	Multiply credits by:					
\$0	-	\$19,000	10.0			
19,001	-	45,000	6.7			
45,001	-	80,000	4.0			
80,001	-	125,000	3.6			
125,001	-	205,000	3.0			
205,001		and over —	2.8			

11

Worksheet 9. **Projected Withholding for 2009**

	this worksheet to figure the amount of your projected withholding for 2009, compare it to your projected taxessary, figure an additional amount to have withheld each payday.	x for 2	009, and, if
Not	e. If married filing jointly, enter combined amounts.		
1.	Enter your projected tax for 2009 from Worksheet 1, line 13	1	
2.	Enter your total federal income tax withheld to date in 2009 from all sources of income. (For wages, you should be able to find the withholding-to-date on your last pay slip or statement.)	2	
3.	Enter the federal tax withholding you expect for the rest of 2009:		
	a. For each source of wages, multiply the amount of federal income tax now being withheld each payday by the number of paydays remaining in the year and enter the combined amount for all jobs	3a	
	b. For all other sources of recurring taxable income, multiply the withholding amount by the remaining number of times the income is expected. For example, if you have federal income tax withheld from your monthly pension and you will receive nine more payments this year, multiply your monthly withholding amount by 9	3b	
4.	Add lines 2, 3a, and 3b. This is your projected withholding for 2009	4	
5.	Compare the amounts on lines 1 and 4.		
	• If line 1 is more than line 4, subtract line 4 from line 1. Enter the result here and go to line 6.		
	• If line 4 is more than line 1, stop here and see <i>How Do I Decrease My Withholding?</i>	5	
6.	Divide line 5 by the number of paydays (or other withholding events) remaining in 2009 and enter the result. This is the additional amount you should have withheld from each remaining payment. Enter this amount on Form W-4, line 6	6	

Worksheet 10. Standard Deduction for 2009



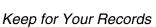
1. Enter the amount shown below for your filing status. • Single or married filing separately—\$5,700 • Married filing jointly or Qualifying widow(er)—\$11,400 • Head of household—\$8,350	4
b. Your spouse was Born before January 2, 1945 Blind	
c. Total boxes checked in 5a and 5b	
▶ Multiply \$1,100 (\$1,400 if single or head of household) by the number in the box on line 5c	5
Before you continue: If you will have deductions for net disaster losses, real estate taxes, or taxes on the purchase of a qualified motor vehicle, complete lines 6–10k as appropriate. If not, skip to line 11.	
6. Enter any net disaster loss you expect to claim on Form 4684, line 18a	6
7. Enter the state and local real estate taxes you expect to pay in 2009 that would be deductible on Schedule A, line 6, if you were itemizing your deductions. Do not include foreign real estate taxes	
8. Enter \$500 (\$1,000 if married filing jointly)	
9. Enter the smaller of line 7 or line 8	9
 10. a. Enter the total of the state or local sales or excise taxes you expect to pay in 2009 for the purchase of a qualified motor vehicle**	
c. Is the amount in line 10b more than \$49,500?	
No. Skip this line and enter the amount from line10a on line 10d.	
Yes. Divide \$49,500 by the amount on line10b. Enter the result as a decimal (rounded to at least three places)	
d. Multiply line 10a by line 10c	
e. Enter the amount from line 1 of Worksheet 1	
f. Enter the total of any expected:	
Exclusion of income from Puerto Rico, and	
 Amounts from Form 2555, lines 45 and 50; Form 2555-EZ, line 18; and Form 4563, line 15	
g. Add lines 10e and 10f	
h. Is the amount on line 10g more than \$125,000 (\$250,000 if married filing jointly)?	
No. Skip lines 10h and 10i, enter -0- on line 10j, and go to line 10k.	
☐ Yes. Subtract \$125,000 (\$250,000 if married filing jointly) from line 10g	
i. Divide line 10h by \$10,000. Enter the result as a decimal (rounded to at least three	
places). If the result is 1.000 or more, enter 1.000	
j. Multiply line 10d by line 10i	
Subtract line 10j from line 10d. Enter the result here	10k.
11. Standard deduction. Add lines 4, 5, 6, 9, and 10k and enter here. If you expect to house individuals displaced by the Midwestern disasters, also enter this amount on Worksheet 11, line 5. Otherwise, enter the total on	
Worksheet 1, line 2	11

Publication 919 (2009)

^{*} Earned income includes wages, salaries, tips, professional fees, and other compensation received for personal services you performed. It also includes any amount received as a scholarship that you must include in your income. Reduce it by one-half of your self-employment tax.

** Qualified motor vehicle includes certain new cars or light trucks, motorcycles, or motor homes that you purchase. For details, see Publication 553.

Worksheet 11. Additional Exemption Amount for **Taxpayers Housing Midwestern Displaced Individuals**



	!//
ecords	

 Maximum additional exemption amount. Enter \$2,000 (\$1,000 if married filing separately) Did you file Form 8914 in 2008? 	1
☐ Yes. Enter the additional exemption amount claimed in 2008 from Form 8914, line 2.	
□ No. Enter -0	
3. Subtract line 2 from line 1. This is the maximum additional exemption amount you can claim in 2009	3
4. Multiply \$500 by the total number of displaced individuals that you expect to house in 2009. Do not enter more than the amount shown on line 3	4
5. Enter the exemption amount from Worksheet 10, line 11	5
6. Additional deduction for exemptions. Add lines 4 and 5. Enter the result here and on Worksheet 1, line 4	6

Worksheet 12. Making Work Pay Credit Worksheet (Including Special Credit for

•	
7/	//
~	_
∼	
- 2	
~	

Government Retirees)	Keep for Your Records
1. Enter the earned income* you (and your spouse if filing jointly) expect in 2009	1
2. Multiply line 1 by 6.2% (.062)	
3. Enter \$400 (\$800 if married filing jointly)	
4. Enter the smaller of line 2 or line 3	
5. Enter the amount from line 1 of Worksheet 1	
6. Enter the total of any:	
 Amount of income from Puerto Rico you (and your spouse if married filing jointly) expect to exclude; 	
Amount on Worksheet 6, line 2; and	
 Amount of income from American Samoa you (and your spouse if married filing 	
jointly) expect to exclude	•
7. Add line 5 and line 6	
8. Enter \$75,000 (\$150,000 if married filing jointly)	
9. Is the amount on line 7 more than the amount on line 8?	
No. Skip line 10. Enter the amount from line 4 on line 11 below. Yes. Subtract line 8 from line 7	0
10. Multiply line 9 by 2% (.02)	
11. Subtract line 10 from line 4. If zero or less, enter -0-	
12. Do you (or your spouse, if filing jointly) expect to receive an economic recovery payment in 2009 because you received social security benefits, supplemental security income, railroad retirement benefits, or veterans disability compensation or pension benefits in November or December 2008 or January 2009?	
No. Skip line 12 and go to line 13. Yes. Enter the total of the payments you (and your spouse, if filing jointly) expect to receive. Do not enter more than \$250 (\$500 if married filing jointly) 12 13. Do you (or your spouse, if filing jointly) expect to receive a pension or annuity in 2009 for	
services you performed as an employee of the U.S. government or any U.S. state or local government? Do not include any pension or annuity that will be reported on Form W-2. No. Enter -0	
Yes. If you checked "No" on line 12, enter \$250 (\$500 if married filing jointly and	
14. Add lines12 and 13	
15. Subtract line 14 from line 11. If zero or less, enter -0	
16. Making Work Pay credit (including special credit for government retirees). Add lines 13 and 15. E result here and include in the total on line 9 of Worksheet 8	

*Earned income includes wages, salaries, tips, professional fees, and other compensation received for personal services you performed. It also includes any amount received as a scholarship that you must include in your income and any nontaxable combat pay that you will include in your income for this purpose. If you will be self-employed, subtract one-half your self-employment tax.

How To Get Tax Help

You can get help with unresolved tax issues, order free publications and forms, ask tax questions, and get information from the IRS in several ways. By selecting the method that is best for you, you will have quick and easy access to tax help.

Contacting your Taxpayer Advocate. The Taxpayer Advocate Service (TAS) is an independent organization within the IRS whose employees assist taxpayers who are experiencing economic harm, who are seeking help in resolving tax problems that have not been resolved through normal channels, or who believe that an IRS system or procedure is not working as it should.

You can contact the TAS by calling the TAS toll-free case intake line at 1-877-777-4778 or TTY/TDD 1-800-829-4059 to see if you are eligible for assistance. You can also call or write your local taxpayer advocate, whose phone number and address are listed in your local telephone directory and in Publication 1546, Taxpayer Advocate Service—Your Voice at the IRS. You can file Form 911, Request for Taxpayer Advocate Service Assistance (And Application for Taxpayer Assistance Order), or ask an IRS employee to complete it on your behalf. For more information, go to www.irs.gov/advocate.

Low Income Taxpayer Clinics (LITCs). LITCs are independent organizations that provide low income taxpayers with representation in federal tax controversies with the IRS for free or for a nominal charge. The clinics also provide tax education and outreach for taxpayers who speak English as a second language. Publication 4134, Low Income Taxpayer Clinic List, provides information on clinics in your area. It is available at www.irs.gov or your local IRS office.

Free tax services. To find out what services are available, get Publication 910, IRS Guide to Free Tax Services. It contains lists of free tax information sources, including publications, services, and free tax education and assistance programs. It also has an index of over 100 TeleTax topics (recorded tax information) you can listen to on your telephone.

Accessible versions of IRS published products are available on request in a variety of alternative formats for people with disabilities.

Free help with your return. Free help in preparing your return is available nationwide from IRS-trained volunteers. The Volunteer Income Tax Assistance (VITA) program is designed to help low-income taxpayers and the Tax Counseling for the Elderly (TCE) program is designed to assist taxpayers age 60 and older with their tax returns. Many VITA sites offer free electronic filing and all volunteers will let you know about credits and deductions you may be entitled to claim. To find the nearest VITA or TCE site, call 1-800-829-1040.

As part of the TCE program, AARP offers the Tax-Aide counseling program. To find the nearest AARP Tax-Aide site, call 1-888-227-7669 or visit AARP's website at www.aarp.org/money/taxaide.

For more information on these programs, go to www.irs.gov and enter keyword "VITA" in the upper right-hand corner.



Internet. You can access the IRS website at www.irs.gov 24 hours a day, 7 days a week to:

- E-file your return. Find out about commercial tax preparation and e-file services available free to eligible taxpayers.
- Check the status of your 2008 refund. Go to www. irs.gov and click on Where's My Refund. Wait at least 72 hours after the IRS acknowledges receipt of your e-filed return, or 3 to 4 weeks after mailing a paper return. If you filed Form 8379 with your return, wait 14 weeks (11 weeks if you filed electronically). Have your 2008 tax return available so you can provide your social security number, your filing status, and the exact whole dollar amount of your refund.
- Download forms, instructions, and publications.
- Order IRS products online.
- Research your tax questions online.
- Search publications online by topic or keyword.
- View Internal Revenue Bulletins (IRBs) published in the last few years.
- Figure your withholding allowances using the withholding calculator online at www.irs.gov/individuals.
- Determine if Form 6251 must be filed by using our Alternative Minimum Tax (AMT) Assistant.
- Sign up to receive local and national tax news by email.
- Get information on starting and operating a small business.



Phone. Many services are available by phone.

- Ordering forms, instructions, and publications. Call 1-800-829-3676 to order current-year forms, instructions, and publications, and prior-year forms and instructions. You should receive your order within 10 days.
- Asking tax questions. Call the IRS with your tax questions at 1-800-829-1040.
- Solving problems. You can get face-to-face help solving tax problems every business day in IRS Taxpayer Assistance Centers. An employee can explain IRS letters, request adjustments to your account, or help you set up a payment plan. Call your local Taxpayer Assistance Center for an appointment. To find the number, go to www.irs.gov/localcontacts or look in the phone book under *United States Government*, *Internal Revenue Service*.

- TTY/TDD equipment. If you have access to TTY/ TDD equipment, call 1-800-829-4059 to ask tax questions or to order forms and publications.
- TeleTax topics. Call 1-800-829-4477 to listen to pre-recorded messages covering various tax topics.
- Refund information. To check the status of your 2008 refund, call 1-800-829-1954 during business hours or 1-800-829-4477 (automated refund information 24 hours a day, 7 days a week). Wait at least 72 hours after the IRS acknowledges receipt of your e-filed return, or 3 to 4 weeks after mailing a paper return. If you filed Form 8379 with your return, wait 14 weeks (11 weeks if you filed electronically). Have your 2008 tax return available so you can provide your social security number, your filing status, and the exact whole dollar amount of your refund. Refunds are sent out weekly on Fridays. If you check the status of your refund and are not given the date it will be issued, please wait until the next week before checking back.
- Other refund information. To check the status of a prior year refund or amended return refund, call 1-800-829-1954.

Evaluating the quality of our telephone services. To ensure IRS representatives give accurate, courteous, and professional answers, we use several methods to evaluate the quality of our telephone services. One method is for a second IRS representative to listen in on or record random telephone calls. Another is to ask some callers to complete a short survey at the end of the call.



Walk-in. Many products and services are available on a walk-in basis.

- Products. You can walk in to many post offices. libraries, and IRS offices to pick up certain forms, instructions, and publications. Some IRS offices, libraries, grocery stores, copy centers, city and county government offices, credit unions, and office supply stores have a collection of products available to print from a CD or photocopy from reproducible proofs. Also, some IRS offices and libraries have the Internal Revenue Code, regulations, Internal Revenue Bulletins, and Cumulative Bulletins available for research purposes.
- Services. You can walk in to your local Taxpayer Assistance Center every business day for personal, face-to-face tax help. An employee can explain IRS letters, request adjustments to your tax account, or help you set up a payment plan. If you need to resolve a tax problem, have questions about how the tax law applies to your individual tax return, or you

are more comfortable talking with someone in person, visit your local Taxpayer Assistance Center where you can spread out your records and talk with an IRS representative face-to-face. No appointment is necessary—just walk in. If you prefer, you can call your local Center and leave a message requesting an appointment to resolve a tax account issue. A representative will call you back within 2 business days to schedule an in-person appointment at your convenience. If you have an ongoing, complex tax account problem or a special need, such as a disability, an appointment can be requested. All other issues will be handled without an appointment. To find the number of your local office, go to www.irs.gov/localcontacts or look in the phone book under United States Government, Internal Revenue Service.



Mail. You can send your order for forms, instructions, and publications to the address below. You should receive a response within 10 days after your request is received.

Internal Revenue Service 1201 N. Mitsubishi Motorway Bloomington, IL 61705-6613



DVD for tax products. You can order Publication 1796, IRS Tax Products DVD, and obtain:

- Current-year forms, instructions, and publications.
- Prior-year forms, instructions, and publications.
- Tax Map: an electronic research tool and finding aid.
- Tax law frequently asked questions.
- Tax Topics from the IRS telephone response system.
- Internal Revenue Code—Title 26 of the U.S. Code.
- Fill-in, print, and save features for most tax forms.
- Internal Revenue Bulletins.
- Toll-free and email technical support.
- Two releases during the year.
 - The first release will ship the beginning of January 2009.
 - The final release will ship the beginning of March 2009.

Purchase the DVD from National Technical Information Service (NTIS) at www.irs.gov/cdorders for \$30 (no handling fee) or call 1-877-233-6767 toll free to buy the DVD for \$30 (plus a \$6 handling fee).

Page 24 **Publication 919 (2009)**