Newspaper Ads and Radio Scripts to Promote Your Business

Newspaper Ads

Publication 3451

Sizes: 41/2 x 21/2" and 21/16 x 5"

To run your own advertising message, take these ads to your local newspaper or have them download electronic files of the ads directly from our web site, www.irs.gov.

> They can reproduce these black and white layouts. Simply add your name, address and web site at the bottom of the ad.



Radio Scripts

Payments

Publication 3138

Refunds

Publication 3012

Local radio advertising is a great way to reach a wide audience—and establish your name as an Authorized IRS e-file Provider. Download the scripts from our web site, www.irs.gov.

Call the Advertising Sales Manager at your local radio stations to schedule 60-second or 30-second spots, or both.

The scripts are designed for your local announcer to read live, filling in your name and phone number.

Get more— they're free!



Order Form

Form 11379

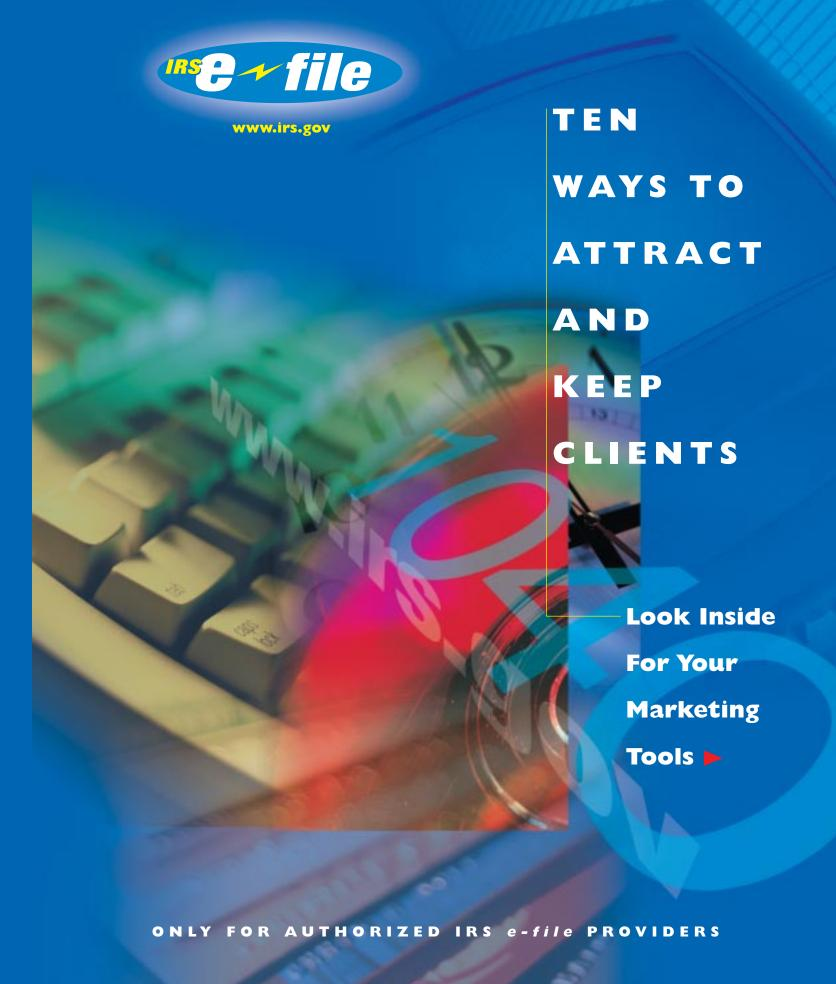
All the items listed on this form are free to you from the IRS. They're designed to help build your business as an Authorized IRS *e-file* Provider.

To place an order for more of these free materials, complete the top of the form and indicate the quantities requested in the blanks. Mail the form to the IRS or call the toll-free number.





Recyclable





Ready-to-use Materials for Your Office

Brochures and Reminder Postcards for Your Clients



Payments

Display both walls and windows— Size: 17x22

Posters

Refunds **Publication 1860**

Publication 3139

posters on your one for people getting a refund and one for those with a balance due.

AUTHORIZED *e ~ file **PROVIDER AUTHORIZED** PROVIDER

Door Decal

Window/


Publication 3008

Put this eye-catching decal on your window or door. Let prospective clients know that you're authorized to e-file their tax returns electronically to the IRS.

Easel-Backed Desk Sign

Publication 3009

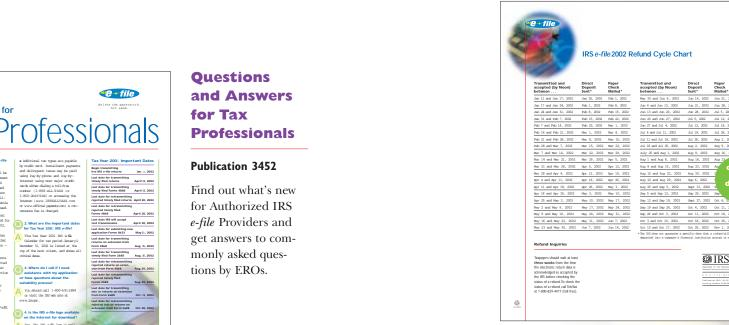
Identify yourself as an Authorized IRS e-file Provider to your clients.



IRS e-file Stickers

Publication 3010

Attach these handy peel and stick labels to all client correspondence, including each return you prepare to identify that it was filed using IRS e-file.



Refund Cycle Chart

Publication 2043

Shows the date taxpayers are sent a tax refund based on the date their returns were electronically transmitted to the IRS.


Use this handy chart to estimate when your clients will be sent their refunds.



Electronic Payment Option **Brochure**

Publication 3611

Give this brochure to clients making payments. Three types of taxes can be paid by electronic funds withdrawal or credit card. The brochure answers many questions.



Questions and **Answers for Taxpayers**

Publication 3007


Send this helpful information to new prospects as well as clients. Place it in your lobby for clients to read. It describes IRS e-file and lists the benefits of using IRS e-file.

Postcard Mailers

Remind your clients that it's time to file their returns and that IRS *e-file* is the fastest and safest way to file.

For black and white postcards (Publication 3449), either you or your local printing service may download the template from our web site, www.irs.gov.

For color postcards (Publication **3450)**, either you or your local printing service may download the template from our web site, www.irs.gov.



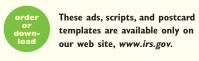
To Get these **Marketing Tools**

Use the order form included in this kit (Form 13379) to request these items.



You can order additional copies of the Refund Cycle Chart using Form 11379, included in this kit, or download it from our web site, www.irs.gov.

templates are available only on



Need additional order forms? Get Form 11379 on our web site, www.irs.gov.

