

Department of the Treasury Internal Revenue Service

www.irs.gov

# 20001040

## Instructions



#### A Message From the Commissioner

Dear Taxpayer:

With the arrival of the Year 2001 tax filing season, the IRS continues to make tangible improvements in the way we serve you. We have worked hard over the past year to make filing and paying your taxes easier and more convenient.

Millions of taxpayers are visiting our Web Site at www.irs.gov to get information and download forms and publications. Assistance on our toll-free telephone lines continues to improve so that more taxpayers can get through and get the answers they need. We are resolving long-standing problems and making sure that your rights are protected. We believe that these are some very positive trends upon which we can build this year, and in the years to come.

However, we still have a long way to go before we can provide the level and quality of service that you expect and deserve. We are in the midst of the most comprehensive modernization of the IRS in more than 50 years. That includes changes to our organization and technology. Many years of hard work lie ahead but we are committed to making the IRS work better, and work better for you.

Thank you.

Sincerely,

Charles O. Roscotte

Charles O. Rossotti

#### The IRS Mission

Provide America's taxpayers top quality service by helping them understand and meet their tax responsibilities and by applying the tax law with integrity and fairness to all.

## The Future of Tax Filing Is Here!



## The Fastest, Most Accurate Way To File Your Tax Return

## Take advantage of the benefits of IRS *e-file!*

- **FREE Filing!** For free tax preparation and filing options, check out the IRS Web Site at **www.irs.gov** and click on "Electronic Services."
- Fast Refunds! You get your refund in half the time, even faster and safer with Direct Deposit in as few as 10 days.
- Security! Your privacy and security are assured.
- Accuracy! Your chance of getting an error notice from the IRS is significantly reduced because IRS *e-file* has less than a 1% error rate.
- **NEW Paperless Filing!** Create your own Personal Identification Number (PIN) and file a completely paperless return. There are no forms to mail!
- **Proof of Acceptance!** You get electronic acknowledgement within 48 hours that the IRS has accepted your return.
- Electronic Payments! Convenient, safe, and secure electronic payment options are available. Schedule a direct debit payment for withdrawal or pay by credit card up to and including April 16, 2001.
- File Federal and State Taxes Together! Double the benefits you get from *e-file*.

Get all the details on page 54 or check out the IRS Web Site at www.irs.gov, click on "Electronic Services."

Tax Return Page ReferenceQuestions about what to put on a line? Help is on the page number in the circle.

<b>1040</b>		rtment of the Treasury—Internal Revenue Service 2000   (99) IRS Use Only—Do no	t write or	stanle in this snace	
(19)		e year Jan. 1–Dec. 31, 2000, or other tax year beginning ,2000, ending	, 20		-0074
Label		Ir first name and initial Last name	Your s	social security numb	
(See L					(19)
instructions B	lf a	joint return, spouse's first name and initial Last name	Spous	e's social security nu	
on page 19.)	F	'OR REFERENCE ONLY—DO NOT FILE 🗄			(19)
Use the IRS Label.	Hor	ne address (number and street). If you have a P.O. box, see page 19. Apt. no.		Important!	
Otherwise, E				/ou must enter	
or type.	City	, town or post office, state, and ZIP code. If you have a foreign address, see page 19.		our SSN(s) above.	
Presidential		)	Yo	ou Spouse	
	19	Note. Checking "Yes" will not change your tax or reduce your refund.			_
(See page 19.)		Do you, or your spouse if filing a joint return, want \$3 to go to this fund? ►	Ye	s ∐No ∐Yes [	<u>No</u>
Filing Status	1	Single			
Filing Status	2	Married filing joint return (even if only one had income)			
(19	)	Married filing separate return. Enter spouse's social security no. above and full name here.			
Check only	4	Head of household (with qualifying person). (See page 19.) If the qualifying person is enter this child's name here. ►	a child	but not your deper	ndent,
one box.	5	Qualifying widow(er) with dependent child (year spouse died ). (See page	ue 19.)		
	6a	<b>Yourself</b> . If your parent (or someone else) can claim you as a dependent on his or her	,	No. of boxes	
Exemptions (19		return, <b>do not</b> check box 6a	. }	checked on	
	b	🗂 Spouse	. J	6a and 6b No. of your	
	с	Dependents: (2) Dependent's (3) Dependent's (4) √ if qual child for child f		children on 6c	
		(1) First name Last name social security number you credit (see pa		who: • lived with you _	
16 11 1			$\perp$	<ul> <li>did not live with</li> </ul>	
If more than six dependents,	20	- <u> </u>	(20)	you due to divorce or separation	(20)
see page 20.	U			(see page 20) _	
				Dependents on 6c	
				not entered above _ Add numbers	_
				entered on	
	d	Total number of exemptions claimed	· ·	lines above ► ► (21)	
Income 52	7	Wages, salaries, tips, etc. Attach Form(s) W-2	7 8a	(21)	
	8a	Taxable interest. Attach Schedule B if required			
Attach Forms W-2 and	b		9	(21)	
W-2G here.	9 10	Ordinary dividends. Attach Schedule B if required	10	(22)	
Also attach	10	Alimony received	11	(22)	
Form(s) 1099-R if tax was	12	Business income or (loss). Attach Schedule C or C-EZ	12	(23)	
withheld.	13	Capital gain or (loss). Attach Schedule D if required. If not required, check here	13	(23)	
(21)	14	Other gains or (losses). Attach Form 4797	14	(23)	
If you did not	15a	Total IRA distributions 15a (23) b Taxable amount (see page 23)	15b	(23)	
get a W-2,	16a	Total pensions and annuities 16a (23) b Taxable amount (see page 23)	16b	(23)	
see page 21.	17	Rental real estate, royalties, partnerships, S corporations, trusts, etc. Attach Schedule E	17	_	
Enclose, but do	18	Farm income or (loss). Attach Schedule F	18		
not attach, any payment. Also,	19	Unemployment compensation	19	(25)	
please use 🕥	20a	Social security benefits 20a (25) b Taxable amount (see page 25)	20b	(25)	
Form 1040-V.(51)	21	Other income. List type and amount (see page 25)	21		
	22	Add the amounts in the far right column for lines 7 through 21. This is your total income IRA deduction (see page 27) 23 23 (27)	22		
Adjusted	23		¥/////		
Gross	24 25				
Income	25 24		\$ <i>\\\\\</i>		
	26 27	Moving expenses. Attach Form 3903       26       29         One-half of self-employment tax. Attach Schedule SE       27       29	<i>\$//////</i> //////////////////////////////		
	28	Self-employed health insurance deduction (see page 29)	\$ <i>\\\\\</i>		
	20 29	Self-employed SEP, SIMPLE, and qualified plans	¥/////		
	30	Penalty on early withdrawal of savings	<i>\     </i>		
	31a	Alimony paid b Recipient's SSN ▶ 31a (30)	<u> </u>		
	32	Add lines 23 through 31a	32	(30)	
	33	Subtract line 32 from line 22. This is your adjusted gross income	33	(30)	
For Disclosure, Pr	ivacy	Act, and Paperwork Reduction Act Notice, see page 56. Cat. No. 11320B		Form <b>1040</b>	(2000)

Tax Return Page ReferenceQuestions about what to put on a line? Help is on the page number in the circle.

Form 1040 (2000	)	30		F	-age <b>2</b>
Tax and	34	Amount from line 33 (adjusted gross income).	34		
Credits	35a				
	h	Add the number of boxes checked above and enter the total here > 35a			
Standard	l D	If you are married filing separately and your spouse itemizes deductions, or you were a dual-status alien, see page 31 and check here $(A-1)$ . $A-1$ . $B = 35b$	Y///		
Deduction	36	Enter your <b>itemized deductions</b> from Schedule A, line 28, <b>or standard deduction</b> shown		-	
for Most People		on the left. <b>But</b> see page 31 to find your standard deduction if you checked any box on line 35a or 35b <b>or</b> if someone can claim you as a dependent	36	(31)	
Single:	37	Subtract line 36 from line 34	37		
\$4,400 Head of	38	If line 34 is \$96,700 or less, multiply \$2,800 by the total number of exemptions claimed on		<u></u>	
household:		line 6d. If line 34 is over \$96,700, see the worksheet on page 32 for the amount to enter	38	(32)	<u> </u>
\$6,450 Married filing	39	<b>Taxable income.</b> Subtract line 38 from line 37. If line 38 is more than line 37, enter -0	39 40	(32)	
jointly or	40 41	Tax (see page 32). Check if any tax is from a        Form(s) 8814       b        Form 4972         Alternative minimum tax. Attach Form 6251	41	(33)	
Qualifying widow(er):	42	Add lines 40 and 41	42	(NEW)	
\$7,350 Married	43	Foreign tax credit. Attach Form 1116 if required			
filing	44	Credit for child and dependent care expenses. Attach Form 2441 44 (35)			
separately: \$3,675	45	Credit for the elderly or the disabled. Attach Schedule R . 45 (35)			
(32)	46	Education credits. Attach Form 8863			
32	47	Child tax credit (see page 36)         47         30           Adoption credit. Attach Form 8839         48         38			
	48 49	Other Check if from a $\Box$ Form 2800 <b>b</b> $\Box$ Form 8206			
	.,	c         Form 8801         d         Form (specify)         49         38			
	50	Add lines 43 through 49. These are your total credits	50		
	51	Subtract line 50 from line 42. If line 50 is more than line 42, enter -0	51		
Other	52	Self-employment tax. Attach Schedule SE	52	(38)	
Taxes	53	Social security and Medicare tax on tip income not reported to employer. Attach Form 4137	53 54	(38)	
	54 55	Tax on IRAs, other retirement plans, and MSAs. Attach Form 5329 if required Advance earned income credit payments from Form(s) W-2	55	(38)	
	56	Household employment taxes. Attach Schedule H	56	(38)	
	57	Add lines 51 through 56. This is your total tax	57	(38)	
Payments	58	Federal income tax withheld from Forms W-2 and 1099 58 (39)			
If you have a	_59 				
qualifying	60a	Earned income credit (EIC)			
child, attach Schedule EIC.		and type $\mathbf{N}$ (42)			
	61	Excess social security and RETA tax withheld (see page 50) $61$			
	62	Additional child tax credit. Attach Form 8812			
	63	Amount paid with request for extension to file (see page 50) Chapter paid with request for extension to file (see page 50) 63 (50) 64 (50)			
	64 65	Other payments. Check if from a Form 2439 b Form 4136 64 59 Add lines 58, 59, 60a, and 61 through 64. These are your total payments	65		
Dofund	66	If line 65 is more than line 57, subtract line 57 from line 65. This is the amount you overpaid	66	(50)	
Refund	67a	Amount of line 66 you want <b>refunded to you</b>	67a		
Have it directly					
deposited! See page 50	▶ b	Routing number ► c  Type: Checking Savings			
and fill ĭn 67b,	► d	Account number Account of line 66 you want applied to your 2001 estimated tax .      68 (51)			
<u>67c, and 67d.</u>	<u>68</u> 69	Amount of line 66 you want applied to your 2001 estimated tax .			
Amount You Owe	07	For details on how to pay, see page 51	69	(51)	
	70	Estimated tax penalty. Also include on line 69   70   (52)			
Jight	Jnder p belief, th	enalties of perjury, I declare that I have examined this return and accompanying schedules and statements, and ey are true, correct, and complete. Declaration of preparer (other than taxpayer) is based on all information of wh	to the b hich pre	pest of my knowledge parer has any knowle	e and edge.
Here	Yo	ur signature   Date   Your occupation   Daytime phor	ne numl	ber	
Joint return? See page 19.		(52)	(52		(52)
Keep a copy for your	Sp			is return with the prepar	er
records.	/	shown below (s		-	No
Paid	Prepa signa	turer's 52 Date Check if self-employed	Prep	oarer's SSN or PTIN	
Preparer's	Firm's	s name (or	<u> </u>		
Use Only		if self-employed), ss, and ZIP code Phone no.	(	) (NEW)	

Form 1040 (2000)

## **IRS Customer Service Standards**

At the IRS our goal is to continually improve the quality of our services. To achieve that goal, we have developed customer service standards in the following areas:

- Easier filing and payment options
- Access to information
- Accuracy

- Prompt refunds
- Initial contact resolution
- Canceling penalties
- Resolving problems
- Simpler forms

If you would like information about the IRS standards and a report of our accomplishments, see **Pub. 2183.** 

## Help With Unresolved Tax Issues

### Office of the Taxpayer Advocate

#### Contacting Your Taxpayer Advocate

If you have attempted to deal with an IRS problem unsuccessfully, you should contact your Taxpayer Advocate.

The Taxpayer Advocate independently represents your interests and concerns within the IRS by protecting your rights and resolving problems that have not been fixed through normal channels.

While Taxpayer Advocates cannot change the tax law or make a technical tax decision, they can clear up problems that resulted from previous contacts and ensure that your case is given a complete and impartial review.

#### Handling Your Tax Problems

Your assigned personal advocate will listen to your point of view and will work with you to address your concerns. You can expect the advocate to provide you with:

- A "fresh look" at your new or on-going problem
- Timely acknowledgment
- The name and phone number of the individual assigned to your case
- Updates on progress
- Timeframes for action
- Speedy resolution
- Courteous service

#### Information You Should Be Prepared To Provide

- Your name, address, and social security number (or employer identification number)
- Your telephone number and hours you can be reached
- The type of tax return and year(s) involved
- A detailed description of your problem
- Your previous attempts to solve the problem and the office you contacted, and
- Description of the hardship you are facing (if applicable)

#### How To Contact Your Taxpayer Advocate

- Call the Taxpayer Advocate's toll-free number: **1-877-777-4778**
- Call, write, or fax the Taxpayer Advocate office in your area (see **Pub. 1546** for addresses and phone numbers)
- TTY/TDD help is available by calling 1-800-829-4059

## Quick and Easy Access to Tax Help and Forms

Note. If you live outside the United States, see Pub. 54 to find out how to get help and forms.



### **Personal Computer**

You can access the IRS Web Site 24 hours a day, 7 days a week, at **www.irs.gov** to:

- Download forms, instructions, and publications
- See answers to frequently asked tax questions
- Search publications on-line by topic or keyword
- Figure your withholding allowances using our W-4 calculator
- Send us comments or request help by e-mail
- Sign up to receive local and national tax news by e-mail

You can also reach us using File Transfer Protocol at ftp.irs.gov



#### Fax

You can get over 100 of the most requested forms and instructions 24 hours a day, 7 days a week, by fax. Just call **703-368-9694** from the telephone connected to the fax machine. See pages 8 and 9 for a list of the items available.



#### Mail

You can order forms, instructions, and publications by completing the order blank on page 57. You should receive your order within 10 days after we receive your request.



#### Phone

You can get forms, publications, and automated information 24 hours a day, 7 days a week, by phone.

#### Forms and Publications

Call **1-800-TAX-FORM** (1-800-829-3676) to order current and prior year forms, instructions, and publications. You should receive your order within 10 days.

#### **TeleTax Topics**

Call **1-800-829-4477** to listen to pre-recorded messages covering about 150 tax topics. See pages 11 and 12 for a list of the topics.

#### **Refund Information**

You can check the status of your 2000 refund using TeleTax's Refund Information service. See page 11.



### Walk-In

You can pick up some of the most requested forms, instructions, and publications at many IRS offices, post offices, and libraries. Some IRS offices, libraries, grocery stores, office supply

stores, and copy centers have an extensive collection of products available to photocopy or print from a CD-ROM.



#### **CD-ROM**

Order **Pub. 1796,** Federal Tax Products on CD-ROM, and get:

- Current year forms, instructions, and publications
- Prior year forms, instructions, and publications
- Popular tax forms that may be filled in electronically, printed out for submission, and saved for recordkeeping
- The Internal Revenue Bulletin

Buy the CD-ROM on the Internet at **www.irs.gov/cdorders** from the National Technical Information Service (NTIS) for \$21 (no handling fee) or call **1-877-CDFORMS** (1-877-233-6767) toll free to buy the CD-ROM for \$21 (plus a \$5 handling fee).

You can also get help in other ways—See page 55 for information.

# Forms by Fax

The following forms and instructions are available through our Tax Fax service 24 hours a day, 7 days a week. Just call 703-368-9694 from the telephone connected to the fax machine. When you call, you will hear instructions on how to use the service. Select the option for getting forms. Then, enter the Catalog Number (Cat. No.) shown below for each item you want. When you hang up the phone, the fax will begin.

Joint Filers With No Dependents

Name of Form or Instructions Form SS-4	Title of Form or Instructions Application for Employer	Cat. No. 16055	No. of Pages 4	Name of Form or Instructions Schedule A	Title of Form or Instructions Organization Exempt Under Section	Cat. No. 11285	No. of Pages 6
Form SS-8	Identification Number Determination of Worker Status for	16106	4	(Form 990) Instr. Sch. A (Form 990)	501(c)(3)	11294	8
	Purposes of Federal Employment Taxes and Income Tax Withholding			Form 990-EZ	Short Form Return of Organization	10642	2
Form W-2c	Corrected Wage and Tax Statement	61437	8	Instr. 990-EZ	Exempt From Income Tax Specific Instructions for Form 990-EZ	50003	9
Form W-3c	Transmittal of Corrected Wage and	10164	2	Form 1040	U.S. Individual Income Tax Return	11320	2
Instr. W-2c and W-3c	Tax Statements	25978	4	Instr. 1040 Instr. 1040	Line Instructions for Form 1040 General Information for Form 1040	11325 24811	34 26
Form W-4	Employee's Withholding Allowance Certificate	10220	2	Tax Table and Tax Rate Sch.	Tax Table and Tax Rate Schedules (Form 1040)	24327	13
Form W-4P	Withholding Certificate for Pension or Annuity Payments	10225	4	Schedules A&B (Form 1040)	Itemized Deductions & Interest and Ordinary Dividends	11330	2
Form W-5	Earned Income Credit Advance	10227	3	Instr. Sch. A&B		24328	8
Form W-7	Payment Certificate Application for IRS Individual	10229	3	Schedule C (Form 1040)	Profit or Loss From Business (Sole Proprietorship)	11334	2
10mm w-7	Taxpayer Identification Number	1022)	5	Instr. Sch. C		24329	8
Form W-7A	Application for Taxpayer Identification Number for Pending	24309	2	Schedule C-EZ (Form 1040)	Net Profit From Business (Sole Proprietorship)	14374	2
Form W-7P	U.S. Adoptions Application for Preparer Tax	26781	1	Schedule D (Form 1040)	Capital Gains and Losses	11338	2
	Identification Number			Instr. Sch. D Schedule D-1	Continuation Sheet for	24331 10424	8 2
Form W-9	Request for Taxpayer Identification Number and Certification	10231	2	(Form 1040)	Schedule D		
Instr. W-9		20479	2	Schedule E (Form 1040)	Supplemental Income and Loss	11344	2
Form W-9S	Request for Student's or Borrower's	25240	2	Instr. Sch. E		24332	6
	Taxpayer Identification Number and Certification			Schedule EIC (Form 1040A or 1040)	Earned Income Credit	13339	2
Form W-10	Dependent Care Provider's Identification and Certification	10437	1	Schedule F	Profit or Loss From Farming	11346	2
Form 709	U.S. Gift (and Generation-Skipping Transfer) Tax Return	16783	4	(Form 1040) Instr. Sch. F		24333	7
Instr. 709	,	16784	8	Schedule H	Household Employment Taxes	12187	2
Form 709A	U.S. Short Form Gift Tax Return	10171	2	(Form 1040) Instr. Sch. H		21451	8
Form 843	Claim for Refund and Request for Abatement	10180	1	Schedule J	Farm Income Averaging	25513	2
Instr. 843		11200	2	(Form 1040) Instr. Sch. J		25514	8
Form 940	Employer's Annual Federal Unemployment (FUTA) Tax Return	11234	2	Schedule R	Credit for the Elderly or the Disabled	11359	2
Instr. 940		13660	6	(Form 1040) Instr. Sch. R		11357	4
Form 940-EZ	Employer's Annual Federal Unemployment (FUTA) Tax Return	10983	2	Schedule SE	Self-Employment Tax	11358	2
Instr. 940-EZ		25947	4	(Form 1040) Instr. Sch. SE		24334	4
Form 941	Employer's Quarterly Federal Tax Return	17001	3	Form 1040A	U.S. Individual Income Tax Return	11327	2
Instr. 941		14625	4	Schedule 1	Interest and Ordinary Dividends for	12075	1
Form 941c	Supporting Statement To Correct Information	11242	4	(Form 1040A) Schedule 2	Form 1040A Filers Child and Dependent Care Expenses	10749	2
Form 990	Return of Organization Exempt From	11282	6	(Form 1040A) Instr. Sch. 2	for Form 1040A Filers	30139	3
Lasta 000 g	Income Tax	22205	14	Schedule 3	Credit for the Elderly or the Disabled	12064	2
Instr. 990 & 990-EZ	General Instructions for Forms 990 and 990-EZ	22386		(Form 1040A) Instr. Sch. 3	for Form 1040A Filers	12059	4
Instr. 990	Specific Instructions for Form 990	50002	16	Form 1040-ES	Estimated Tax for Individuals	11340	7
				Form 1040EZ	Income Tax Return for Single and Joint Filers With No Dependents	11329	2

Name of Form or Instructions	Title of Form or Instructions	Cat. No.	No. of Pages
Form 1040NR	U.S. Nonresident Alien Income Tax Return	11364	5
Instr. 1040NR	Tetum	11368	32
Form 1040NR-EZ	U.S. Income Tax Return for Certain Nonresident Aliens With No Dependents	21534	2
Instr. 1040NR-EZ	-	21718	12
Form 1040-V	Payment Voucher	20975	2
Form 1040X	Amended U.S. Individual Income Tax Return	11360	2
Instr. 1040X		11362	6
Form 1116 Instr. 1116	Foreign Tax Credit	11440 11441	2 12
Form 1310	Statement of Person Claiming Refund Due a Deceased Taxpayer	11566	2
Form 2106 Instr. 2106	Employee Business Expenses	11700 64188	2 4
Form 2106-EZ	Unreimbursed Employee Business Expenses	20604	2
Form 2120	Multiple Support Declaration	11712	1
Form 2210	Underpayment of Estimated Tax by Individuals, Estates, and Trusts	11744	3
Instr. 2210		63610	6
Form 2290	Heavy Highway Vehicle Use Tax Return	11250	3
Instr. 2290		27231	8
Form 2441 Instr. 2441	Child and Dependent Care Expenses	11862 10842	2 3
Form 2553	Election by a Small Business Corporation	18629	2
Instr. 2553	1	49978	2
Form 2555 Instr. 2555	Foreign Earned Income	11900 11901	3 4
Form 2555-EZ Instr. 2555-EZ	Foreign Earned Income Exclusion	13272 14623	2 3
Form 2688	Application for Additional Extension of Time To File U.S. Individual Income Tax Return	11958	2
Form 2848	Power of Attorney and Declaration of Representative	11980	2
Instr. 2848	. I	11981	4
Form 3903	Moving Expenses	12490	2
Form 4136	Credit for Federal Tax Paid on Fuels	12625	4
Form 4137	Social Security and Medicare Tax on Unreported Tip Income	12626	2
Form 4506	Request for Copy or Transcript of Tax Form	41721	2
Form 4562 Instr. 4562	Depreciation and Amortization	12906 12907	2 12
Form 4684 Instr. 4684	Casualties and Thefts	12997 12998	2 4
Form 4797 Instr. 4797	Sales of Business Property	13086 13087	2 7
Form 4835	Farm Rental Income and Expenses	13117	2
Form 4868	Application for Automatic Extension of Time To File U.S. Individual Income Tax Return	13141	4
Form 4952	Investment Interest Expense Deduction	13177	2
Form 4972 Instr. 4972	Tax on Lump-Sum Distributions	13187 13188	1 3
Form 5329	Additional Taxes Attributable to IRAs, Other Qualified Retirement Plans, Annuities, Modified	13329	2
Instr. 5329	Endowment Contracts, and MSAs	13330	4

			No.
Name of Form or Instructions	Title of Form or Instructions	Cat. No.	of Pages
Form 6198 Instr. 6198	At-Risk Limitations	50012 50013	1 7
Form 6251	Alternative Minimum Tax— Individuals	13600	2
Instr. 6251		64277	8
Form 6252 Instr. 6252	Installment Sale Income	13601 64262	2 2
Form 6781	Gains and Losses From Section 1256 Contracts and Straddles	13715	3
Form 8271	Investor Reporting of Tax Shelter Registration Number	61924	2
Form 8283 Instr. 8283	Noncash Charitable Contributions	62299 62730	2 4
Form 8300	Report of Cash Payments Over \$10,000 Received in a Trade or Business	62133	4
Form 8332	Release of Claim to Exemption for Child of Divorced or Separated Parents	13910	1
Form 8379	Injured Spouse Claim and Allocation	62474	2
Form 8582 Instr. 8582	Passive Activity Loss Limitations	63704 64294	3 12
Form 8586	Low-Income Housing Credit	63987	2
Form 8606 Instr. 8606	Nondeductible IRAs	63966 25399	2 8
Form 8615	Tax for Children Under Age 14 Who Have Investment Income of More Than \$1,400	64113	1
Instr. 8615		28914	2
Form 8718	User Fee for Exempt Organization Determination Letter Request	64728	1
Form 8801	Credit for Prior Year Minimum Tax—Individuals, Estates, and Trusts	10002	4
Form 8809	Request for Extension of Time To File Information Returns	10322	2
Form 8812	Additional Child Tax Credit	10644	2
Form 8814	Parents' Election To Report Child's Interest and Dividends	10750	2
Form 8815	Exclusion of Interest From Series EE and I U.S. Savings Bonds Issued After 1989	10822	2
Form 8822	Change of Address	12081	2
Form 8824	Like-Kind Exchanges	12311	4
Form 8829	Expenses for Business Use of Your Home	13232	1
Instr. 8829		15683	4
Form 8839 Instr. 8839	Qualified Adoption Expenses	22843 23077	2 4
Form 8850	Pre-Screening Notice and Certification Request for the Work Opportunity and Welfare-to-Work	22851	2
Instr. 8850	Credits	24833	2
Form 8853	Medical Savings Accounts and	24091	2
	Long-Term Care Insurance Contracts		
Instr. 8853		24188	8
Form 8857	Request for Innocent Spouse Relief	24647	4
Form 8859	District of Columbia First-Time Homebuyer Credit	24779	2
Form 8862	Information To Claim Earned Income Credit After Disallowance	25145	2
Instr. 8862	Education Credits	25343	2 3
Form 8863 Form 9465		25379 14842	3
101111 9403	Installment Agreement Request	14042	2

## Partial List of Publications

The following publications are available through the IRS Web Site 24 hours a day, 7 days a week, at **www.irs.gov.** You can also order publications by calling **1-800-TAX-FORM** (1-800-829-3676) or by completing the order blank on page 57. You should receive your order within 10 days after we receive your request. For a complete list of available publications, see **Pub. 910.** 

Pub. No.	Title	Pub. No.	Title
1	Your Rights as a Taxpayer	570	Tax Guide for Individuals With Income From U.S.
3	Armed Forces' Tax Guide		Possessions
17	Your Federal Income Tax (For Individuals)	575	Pension and Annuity Income
225	Farmer's Tax Guide	584	Casualty, Disaster, and Theft Loss Workbook (Personal-Use Property)
334	Tax Guide for Small Business (For Individuals Who Use Schedule C or C-EZ)	587	Business Use of Your Home (Including Use by
378 463	Fuel Tax Credits and Refunds Travel, Entertainment, Gift, and Car Expenses	590	Day-Care Providers) Individual Retirement Arrangements (IRAs) (Including
501	Exemptions, Standard Deduction, and Filing Information	593	Roth IRAs and Education IRAs) Tax Highlights for U.S. Citizens and Residents Going
502	Medical and Dental Expenses		Abroad
502 503	Child and Dependent Care Expenses	594	The IRS Collection Process
503 504	Divorced or Separated Individuals	595	Tax Highlights for Commercial Fishermen
504 505	Tax Withholding and Estimated Tax	596	Earned Income Credit (EIC)
503 508	Tax Benefits for Work-Related Education	721	Tax Guide to U.S. Civil Service Retirement Benefits
508 509	Tax Calendars for 2001	901	U.S. Tax Treaties
514	Foreign Tax Credit for Individuals	907	Tax Highlights for Persons With Disabilities
514 516		908	Bankruptcy Tax Guide
510	U.S. Government Civilian Employees Stationed Abroad	910	Guide To Free Tax Services
517	Social Security and Other Information for Members of	911	Direct Sellers
	the Clergy and Religious Workers	915	Social Security and Equivalent Railroad Retirement Benefits
519 520	U.S. Tax Guide for Aliens	919	How Do I Adjust My Tax Withholding?
520 521	Scholarships and Fellowships	925	Passive Activity and At-Risk Rules
521 522	Moving Expenses	926	Household Employer's Tax Guide
523	Selling Your Home	929	Tax Rules for Children and Dependents
524	Credit for the Elderly or the Disabled	936	Home Mortgage Interest Deduction
525	Taxable and Nontaxable Income	946	How To Depreciate Property
526	Charitable Contributions	947	Practice Before the IRS and Power of Attorney
527 520	Residential Rental Property	950	Introduction to Estate and Gift Taxes
529	Miscellaneous Deductions	967	The IRS Will Figure Your Tax
530	Tax Information for First-Time Homeowners	968	Tax Benefits for Adoption
531	Reporting Tip Income	970	Tax Benefits for Higher Education
533	Self-Employment Tax	971	Innocent Spouse Relief
534	Depreciating Property Placed in Service Before 1987	972	Child Tax Credit
535	Business Expenses	1542	Per Diem Rates
537	Installment Sales	1544	Reporting Cash Payments of Over \$10,000
541	Partnerships	1546	The Taxpayer Advocate Service of the IRS
544	Sales and Other Dispositions of Assets	1010	The Tuxpuyer Hurbeau Service of the first
547	Casualties, Disasters, and Thefts (Business and Nonbusiness)	Spanish La	anguage Publications
550	Investment Income and Expenses	1SP	Your Rights as a Taxpayer
551	Basis of Assets	579SP	How To Prepare Your Federal Income Tax Return
552	Recordkeeping for Individuals	594SP	The IRS Collection Process
553	Highlights of 2000 Tax Changes	596SP	Earned Income Credit
554	Older Americans' Tax Guide	850	English-Spanish Glossary of Words and Phrases Used
555	Community Property	0.50	in Publications Issued by the Internal Revenue Service
556	Examination of Returns, Appeal Rights, and Claims for Refund	1544SP	Reporting Cash Payments of Over \$10,000
559	Survivors, Executors, and Administrators		
561	Determining the Value of Donated Property		
564	Mutual Fund Distributions		

## What Is TeleTax?

#### How Do You Use Tele-Tax?

#### **Refund Information**

Refund information is not available until at least 4 weeks after you file your return (3 weeks if you file electronically), and sometimes is not available for up to 6 weeks. Please wait at least 4 weeks from the date you filed before calling to check the status of your refund. Do not send in a copy of your return unless asked to do so.

## TeleTax Topics—All

topics are available in Spanish

```
Topic
No.
```

#### Subject

#### **IRS Help Available**

- 101 IRS services—Volunteer tax assistance, toll-free telephone, walk-in assistance, and outreach programs
- 102 Tax assistance for individuals with disabilities and the hearing impaired
- 103 Intro. to Federal taxes for small businesses/self-employed
- 104 Taxpayer Advocate program—Help for problem situations
- 105 Public libraries—Tax information tapes and reproducible tax forms

#### **IRS Procedures**

- 151 Your appeal rights
- 152 Refunds—How long they should take
- 153 What to do if you haven't filed your tax return (Nonfilers)
- 154 Form W-2—What to do if not received
- 155 Forms and Publications—How to order
- 156 Copy of your tax return—How to get one
- 157 Change of address—How to notify IRS
- 158 Ensuring proper credit of payments

Call TeleTax at **1-800-829-4477** for:

• Refund information. Check the status of your 2000 refund.

• **Recorded tax information.** There are about 150 topics that answer many Federal tax questions.

Be sure to have a copy of your 2000 tax return available because you will need to know the first social security number shown on your return, the filing status, and the **exact** whole-dollar amount of your refund. Then, call **1-800-829-4477** and follow the recorded instructions.

TIP The IRS updates refund information every 7 days, over the weekend. Refunds are sent out weekly,

on Fridays. If you call to check the status of your refund and are not given the date it will be issued, please wait until the next week before calling back.

Subject

#### **Recorded Tax Information**

Recorded tax information is available 24 hours a day, 7 days a week. Select the number of the topic you want to hear. Then, call **1-800-829-4477.** Have paper and pencil handy to take notes.

#### Topics by Personal Computer

TeleTax topics are also available using a personal computer and modem (connect to **www.irs.gov**).

#### Collection

Topic

No.

- 201 The collection process
- 202 What to do if you can't pay your tax
- 203 Failure to pay child support and other Federal nontax obligations
- 204 Offers in compromise
- 205 Innocent spouse relief

#### Alternative Filing Methods\*

- 252 Electronic filing
- 253 Substitute tax forms
- 254 How to choose a paid tax preparer
- 255 TeleFile

#### **General Information**

- 301 When, where, and how to file
- 302 Highlights of tax changes
- 303 Checklist of common errors when preparing your tax return
- 304 Extensions of time to file your tax return
- 305 Recordkeeping
- 306 Penalty for underpayment of estimated tax
- 307 Backup withholding
- 308 Amended returns
- 309 Roth IRA contributions
- 310 Education IRA contributions
- 311 Power of attorney information

#### Topic No.

#### Filing Requirements, Filing Status, and Exemptions

Subject

- 351 Who must file?
- 352 Which form—1040, 1040A, or 1040EZ?
- 353 What is your filing status?
- 354 Dependents
- 355 Estimated tax
- 356 Decedents

#### Types of Income

- 401 Wages and salaries
- 402 Tips
- 403 Interest received
- 404 Dividends
- 405 Refunds of state and local taxes
- 406 Alimony received
- 407 Business income
- 408 Sole proprietorship
- 409 Capital gains and losses
- 410 Pensions and annuities
- 411 Pensions—The general rule and the simplified method
- 412 Lump-sum distributions
- 413 Rollovers from retirement plans
- 414 Rental income and expenses
- 415 Renting vacation property and renting to relatives
- 416 Farming and fishing income
- 417 Earnings for clergy
- 418 Unemployment compensation
- 419 Gambling income and expenses
- 420 Bartering income

\* The IRS no longer accepts the Form 1040PC format. If you used Form 1040PC in the past, the IRS encourages you to file using the fastest, most accurate way to file—IRS e-file.

<sup>(</sup>Continued on page 12)

## **TeleTax Topics**

#### (Continued) Topic No. Subject Scholarship and fellowship grants 421 422 Nontaxable income 423 Social security and equivalent railroad retirement benefits 424 401(k) plans 425 Passive activities-Losses and credits 426 Other income 427 Stock options 428 Roth IRA distributions Adjustments to Income 451 Individual retirement arrangements (IRAs) 452 Alimony paid 453 Bad debt deduction 454 Tax shelters 455 Moving expenses 456 Student loan interest deduction Itemized Deductions 501 Should I itemize? 502 Medical and dental expenses 503 Deductible taxes 504 Home mortgage points 505 Interest expense Contributions 506 507 Casualty and theft losses 508 Miscellaneous expenses 509 Business use of home 510 Business use of car Business travel expenses 511 512 **Business** entertainment expenses 513 Educational expenses 514 Employee business expenses 515 Disaster area losses

#### Tax Computation

- 551 Standard deduction
- Tax and credits figured by the IRS 552
- 553 Tax on a child's investment income
- 554 Self-employment tax
- Ten-year tax option for lump-sum 555 distributions
- Alternative minimum tax 556
- Tax on early distributions from 557 traditional and Roth IRAs
- Tax on early distributions from 558 retirement plans

#### Topic No.

#### Subject

#### **Tax Credits**

- 601 Earned income credit (EIC)
- Child and dependent care credit 602
- Credit for the elderly or the 603 disabled
- 604 Advance earned income credit
- Education credits 605
- 606 Child tax credits
- 607 Adoption credit
- 608 Excess social security and RRTA tax withheld

#### **IRS Notices**

- 651 Notices-What to do
- 652 Notice of underreported income-CP 2000
- 653 IRS notices and bills, penalties, and interest charges

#### Basis of Assets, Depreciation, and Sale of Assets

- 701 Sale of your home
- 703 Basis of assets
- 704 Depreciation
- 705 Installment sales

#### **Employer Tax Information**

- Social security and Medicare 751 withholding rates
- Form W-2—Where, when, and how 752 to file
- Form W-4-Employee's Withhold-753 ing Allowance Certificate
- Form W-5-Advance earned income 754 credit
- 755 Employer identification number (EIN)—How to apply
- 756 Employment taxes for household employees
- Form 941—Deposit requirements 757
- Form 941—Employer's Quarterly 758 Federal Tax Return
- 759 Form 940 and 940-EZ-Deposit requirements
- Form 940 and Form 940-EZ-760 Employer's Annual Federal Unemployment Tax Returns
- 761 Tips—Withholding and reporting
- Independent contractor vs. 762 employee

#### Topic No.

#### Magnetic Media Filers— 1099 Series and Related Information Returns

- 801 Who must file magnetically
- 802 Applications, forms, and information
- 803 Waivers and extensions
- 804 Test files and combined Federal and state filing
- 805 Electronic filing of information returns

#### Tax Information for Aliens and U.S. Citizens Living Abroad

- 851 Resident and nonresident aliens
- 852 Dual-status alien
- Foreign earned income 853 exclusion—General
- Foreign earned income 854 exclusion—Who qualifies?
- Foreign earned income 855 exclusion—What qualifies?
- 856 Foreign tax credit
- 857 Individual Taxpayer Identification Number—Form W-7
- Alien tax clearance 858

#### Tax Information for Puerto **Rico Residents (in Spanish** only)

- Who must file a U.S. income tax 901 return in Puerto Rico
- 902 Deductions and credits for Puerto Rico filers
- 903 Federal employment taxes in Puerto Rico
- 904 Tax assistance for Puerto Rico residents

#### Topic numbers are effective January 1, 2001.

Subject

## Calling the IRS

If you cannot answer your question by using one of the methods listed on page 7, please call us for assistance at **1-800-829-1040**. You will not be charged for the call unless your phone company charges you for local calls. General tax question assistance is available 24 hours a day, 7 days a week, from January 2, 2001, through April 17, 2001. Beginning April 18, 2001, this assistance is available Monday through Saturday from 7:00 a.m. until 11:00 p.m. local time. Assistance for questions about a specific notice, letter, bill, or refund is available year-round 24 hours a day, 7 days a week.



If you want to check the status of your **2000 refund**, call **TeleTax** at **1-800-829-4477** (see page 11 for instructions).

### **Before You Call**

IRS representatives care about the quality of the service we provide to you, our customer. You can help us provide accurate, complete answers to your questions by having the following information available.

• The tax form, schedule, or notice to which your question relates.

• The facts about your particular situation. The answer to the same question often varies from one taxpayer to another because of differences in their age, income, whether they can be claimed as a dependent, etc.

• The name of any IRS publication or other source of information that you used to look for the answer.

To maintain your account security, you may be asked for the following information, which you should also have available.

• Your social security number.

• The amount of refund and filing status shown on your tax return.

• The "Caller ID Number" shown at the top of any notice you received.

• Your personal identification number (PIN) if you have one.

• Your date of birth.

• The numbers in your street address.

• Your ZIP code.

If you are asking for an installment agreement to pay your tax, you will be asked for the highest amount you can pay each month and the date on which you can pay it.

**Evaluation of Services Provided.** The IRS uses several methods to evaluate the quality of this telephone service. One method is for a second IRS representative to sometimes listen in on or record telephone calls. Another is to ask some callers to complete a short survey at the end of the call.

## Making the Call

Call **1-800-829-1040** (for TTY/TDD help, call 1-800-829-4059). If you have a pulse or rotary dial phone, stay on the line and one of our representatives will answer.

If you have a touch-tone phone, you may not need to speak to a representative to get your answer. The system will direct you to the appropriate assistance. You can press the number for your topic as soon as you hear it. You can do the following within the system.

• Order tax forms and publications.

• Find out the status of your refund or what you owe.

• Determine if we have adjusted your account or received payments you made.

• Request a transcript of your account.

• Find out where to send your tax return or payment.

• Request more time to pay or set up a monthly installment agreement.

## Before You Hang Up

If you do not fully understand the answer you receive, or you feel our representative may not fully understand your question, our representative needs to know this. He or she will be happy to take additional time to be sure your question is answered fully.

By law, you are responsible for paying your share of Federal income tax. If we should make an error in answering your question, you are still responsible for the payment of the correct tax. Should this occur, however, you will not be charged any penalty.

## Before You Fill In Form 1040

# Did You Convert an IRA to a Roth IRA in 1998?

If you did and you chose to report the taxable amount over 4 years, see **1998 Roth IRA Conversions** on page 23 to find out the taxable amount you must report in 2000 on line 15b.



For details on the changes for 2000 and 2001, see **Pub. 553** or see **What's Hot** at www.irs.gov.

## What's New for 2000?

## Student Loan Interest Deduction

If you paid interest on a qualified student loan, you may be able to deduct up to \$2,000 of the interest on line 24. See the instructions for line 24 that begin on page 27.

#### IRA Deduction Allowed to More People Covered by Retirement Plans

You may be able to take an IRA deduction if you were covered by a retirement plan and your modified adjusted gross income is less than the amount shown below that applies to you.

• Single, head of household, or married filing separately and you lived apart from your spouse for all of 2000—\$42,000.

• Married filing jointly or qualifying widow(er)—\$62,000.

See the instructions for line 23 on page 27.

#### See How To Avoid Common Mistakes on page 53.

If you were in the Balkans or the Persian Gulf area (for example, you participated in Operation Joint Forge or Operation Allied Force), see **Pub. 3.** 

#### Business Standard Mileage Rate

The rate for business use of a vehicle during 2000 is  $32\frac{1}{2}$  cents a mile.

#### Earned Income Credit (EIC)

You may be able to take this credit if you earned less than \$31,152 (less than \$10,380 if you do not have any qualifying children). See the instructions for lines 60a and 60b that begin on page 40.

## Foster Child—New Definition for the Child Tax Credit and the EIC

New rules apply to determine who is a foster child for purposes of the child tax credit and the EIC. For details, see **Qualifying Child for Child Tax Credit** on page 20 or **Foster Child** on page 43.

#### Paid Preparer Authorization

If you want to allow the IRS to discuss your 2000 tax return with the paid preparer who signed it, check the "Yes" box in the area where you sign your return. See page 52 for details.

#### Mailing Your Return

You may be mailing your return to a different service center this year because the IRS has changed the filing location for several areas. If you received an envelope with your tax package, please use it. Otherwise, see **Where Do You File?** on the back cover.

## What To Look for in 2001

#### Student Loan Interest Deduction

You may be able to deduct up to \$2,500 of the interest you pay on a qualified student loan.

#### IRA Deduction Allowed to More People Covered by Retirement Plans

You may be able to take an IRA deduction if you are covered by a retirement plan and your 2001 modified adjusted gross income is less than the amount shown below that applies to you.

• Single, head of household, or married filing separately and you lived apart from your spouse for all of 2001—\$43,000.

• Married filing jointly or qualifying widow(er)—\$63,000.

### Photographs of Missing Children

The IRS is a proud partner with the National Center for Missing and Exploited Children. Photographs of missing children selected by the Center may appear in this booklet on pages that would otherwise be blank. You can help bring these children home by looking at the photographs and calling **1-800-THE-LOST** (1-800-843-5678) if you recognize a child.

## Filing Requirements

## Do You Have To File?

Use Chart A, B, or C to see if you must file a return. U.S. citizens who lived in or had income from a U.S. possession should see Pub. 570. Residents of Puerto Rico can use TeleTax topic 901 (see page 11) to see if they must file.



Even if you do not otherwise have to file a return, you should file one to get a refund of any Federal income tax withheld.

You should also file if you are eligible for the earned income credit or the additional child tax credit.

Exception for Children Under Age 14. If you are planning to file a return for your child who was under age 14 on January 1, 2001, and certain other conditions apply, you may elect to report your child's income on your return. But you must use Form 8814 to do so. If you make this election, your child does not have to file a return. For details, use TeleTax topic 553 (see page 11) or see Form 8814.

Nonresident Aliens and Dual-Status Aliens. These rules also apply to nonresident aliens and dual-status aliens who were married to U.S. citizens or residents at the

end of 2000 and who have elected to be taxed as resident aliens. Other nonresident aliens and dual-status aliens have different filing requirements. They may have to file Form 1040NR or Form 1040NR-EZ. Specific rules apply to determine if you are a resident or nonresident alien. See Pub. 519 for details, including the rules for students and scholars who are aliens.

## When Should You File?

Not later than April 16, 2001. If you file after this date, you may have to pay interest and penalties. See page 55.

#### What if You Cannot File on Time?

You can get an automatic 4-month extension if, by April 16, 2001, you either:

• File Form 4868 or

• File for an extension by phone, using tax software, or through a tax professional. If you expect to owe tax with your return, you can even pay part or all of it by direct debit or credit card (American Express® Card, Discover® Card, or MasterCard® card). See Form 4868 for details.



An automatic 4-month extension to file does not extend the time to pay your tax. See Form 4868.

If you are a U.S. citizen or resident, you may qualify for an automatic extension of time to file without filing Form 4868 or filing for an extension by phone, using tax software, or through a tax professional. You qualify if, on the due date of your return, you meet one of the following conditions.

• You live outside the United States and Puerto Rico and your main place of business or post of duty is outside the United States and Puerto Rico.

• You are in military or naval service on duty outside the United States and Puerto Rico.

This extension gives you an extra 2 months to file and pay the tax, but interest will be charged from the original due date of the return on any unpaid tax. You must attach a statement to your return showing that you meet the requirements.

## Where Do You File?

See the back cover of this booklet for filing instructions and addresses. For details on using a private delivery service to mail your return or payment, see page 18.

IF your filing status is	AND at the end of 2000 you were*	THEN file a return if your gross income** was at least
Single	under 65 65 or older	\$7,200 8,300
Married filing jointly***	under 65 (both spouses) 65 or older (one spouse) 65 or older (both spouses)	\$12,950 13,800 14,650
Married filing separately	any age	\$2,800
Head of household (see page 19)	under 65 65 or older	\$9,250 10,350
Qualifying widow(er) with dependent child (see page 19)	under 65 65 or older	\$10,150 11,000

Chart A—For Most People

\* If you turned 65 on January 1, 2001, you are considered to be age 65 at the end of 2000.

\*\* Gross income means all income you received in the form of money, goods, property, and services that is not exempt from tax including any income from sources outside the United States (even if you may exclude part or all of it). Do not include social security benefits unless you are married filing a separate return and you lived with your spouse at any time in 2000.

If you did not live with your spouse at the end of 2000 (or on the date your spouse died) and your gross income was at least \$2,800, you must file a return regardless of your age.

## Chart B—For Children and Other Dependents (See the instructions for line 6c on page 20 to find out if someone can claim you as a dependent.)

If your parent (or someone else) can claim you as a dependent, use this chart to see if you must file a return. In this chart, **unearned income** includes taxable interest, ordinary dividends, and capital gain distributions. **Earned income** includes wages, tips, and taxable scholarship and fellowship grants. **Gross income** is the total of your unearned and earned income.



If your gross income was \$2,800 or more, you usually cannot be claimed as a dependent unless you were under age 19 or a student under age 24. For details, see **Pub. 501.** 

Single dependents. Were you either age 65 or older or blind?

- **No.** You must file a return if **any** of the following apply.
  - Your **unearned income** was over \$700.
  - Your earned income was over \$4,400.
  - Your gross income was more than the larger of—
    - \$700 or
    - Your earned income (up to \$4,150) plus \$250.
- **Yes.** You must file a return if **any** of the following apply.
  - Your unearned income was over \$1,800 (\$2,900 if 65 or older and blind).
  - Your earned income was over \$5,500 (\$6,600 if 65 or older and blind).
  - Your gross income was more than—

The larger of:	Plus	This amount:
• \$700 or	l	\$1,100 (\$2,200 if 65
• Your earned income (up to \$4,150) plus \$250	ſ	or older and blind)

Married dependents. Were you either age 65 or older or blind?

- **No.** You must file a return if **any** of the following apply.
  - Your unearned income was over \$700.
  - Your earned income was over \$3,675.
  - Your gross income was at least \$5 and your spouse files a separate return and itemizes deductions.
  - Your gross income was more than the larger of—
    - \$700 or
  - Your earned income (up to \$3,425) plus \$250.
- **Yes.** You must file a return if **any** of the following apply.
  - Your unearned income was over \$1,550 (\$2,400 if 65 or older and blind).
  - Your earned income was over \$4,525 (\$5,375 if 65 or older and blind).
  - Your gross income was at least \$5 and your spouse files a separate return and itemizes deductions.
  - Your gross income was more than—

The larger of:	Plus	This amount:	
• \$700 or	۱	\$850 (\$1,700 if 65	
• Your earned income (up to \$3,425) plus \$250	Ĵ	or older <b>and</b> blind)	

#### Chart C-Other Situations When You Must File

You must file a return if any of the four conditions below apply for 2000.

1. You owe any special taxes, such as:

- Social security and Medicare tax on tips you did not report to your employer,
- Uncollected social security and Medicare or RRTA tax on tips you reported to your employer or on group-term life insurance,
- Alternative minimum tax,
- Recapture taxes (see the instructions for line 40 that begin on page 32 and line 57 that begin on page 38), or
- Tax on an individual retirement arrangement (IRA), other retirement plan, or on a medical savings account (MSA). But if you are filing a return only because you owe this tax, you can file Form 5329 by itself.
- 2. You received any advance earned income credit (EIC) payments from your employer. These payments are shown in box 9 of your W-2 form.

3. You had net earnings from self-employment of at least \$400.

**4.** You earned wages of \$108.28 or more from a church or qualified church-controlled organization that is exempt from employer social security and Medicare taxes.

## Where To Report Certain Items From 2000 Forms W-2, 1098, and 1099

Report on Form 1040, line 58, any amounts shown on these forms as **Federal income tax withheld.** If you itemize your deductions, report on Schedule A, line 5, any amounts shown on these forms as **state or local income tax withheld**.

Form	Item and Box in Which it Should Appear	Where To Report if Filing Form 1040
W-2	Wages, salaries, tips, etc. (box 1)	Form 1040, line 7
	Allocated tips (box 8)	See Tip income on page 21
	Advance EIC payments (box 9)	Form 1040, line 55
	Dependent care benefits (box 10)	Form 2441, line 10
	Adoption benefits (box 13, code T)	Form 8839, line 18
	Employer contributions to an MSA (box 13, code <b>R</b> )	Form 8853, line 1b
W-2G	Gambling winnings (box 1)	Form 1040, line 21 (Schedule C or C-EZ for professional gamblers)
1098	Mortgage interest (box 1)	
	Points (box 2)	Schedule A, line 10*
	Refund of overpaid interest (box 3)	Form 1040, line 21, but first see the instructions on Form 1098*
1098-E	Student loan interest (box 1)	See the instructions for Form 1040, line 24, that begin on page 27*
1099-A	Acquisition or abandonment of secured property	See Pub. 544
1099-B	Stocks, bonds, etc. (box 2)	Schedule D
	Bartering (box 3)	See Pub. 525
	Aggregate profit or (loss) on futures contracts (box 9)	Form 6781
1099-C	Canceled debt (box 2)	Form 1040, line 21, but first see the instructions on Form 1099-C*
1099-DIV	Ordinary dividends (box 1)	Form 1040, line 9
	Total capital gain distributions (box 2a)	Form 1040, line 13, or, if required, Schedule D, line 13, column (f)
	28% rate gain (box 2b)	Schedule D, line 13, column (g)
	Unrecaptured section 1250 gain (box 2c)	See the worksheet for Schedule D, line 25, on page D-8
	Section 1202 gain (box 2d)	See the instructions for Schedule D
	Nontaxable distributions (box 3)	See the instructions for Form 1040, line 9, that begin on page 21
	Investment expenses (box 5)	Schedule A, line 22
	Foreign tax paid (box 6)	Form 1040, line 43, or Schedule A, line 8
1099-G	Unemployment compensation (box 1)	Form 1040, line 19. But if you repaid any unemployment compensation in 2000, see the instructions for line 19 on page 25
	State or local income tax refund (box 2)	See the instructions for Form 1040, line 10, on page 22*
	Qualified state tuition program earnings (box 5)	Form 1040, line 21
	Taxable grants (box 6)	Form 1040, line 21*
	Agriculture payments (box 7)	See the Schedule F instructions or Pub. 225

allocable to the activity on that schedule or form instead.

Form	Item and Box in Which it Should Appear	Where To Report if Filing Form 1040
1099-INT	Interest income (box 1)	Form 1040, line 8a
	Early withdrawal penalty (box 2)	Form 1040, line 30
	Interest on U.S. savings bonds and Treasury obligations (box 3)	See the instructions for Form 1040, line 8a, on page 21
	Investment expenses (box 5)	Schedule A, line 22
	Foreign tax paid (box 6)	Form 1040, line 43, or Schedule A, line 8
1099-LTC	Long-term care and accelerated death benefits	See Pub. 502 and the instructions for Form 8853
099-MISC	Rents (box 1)	See the instructions for Schedule E
	Royalties (box 2)	Schedule E, line 4 (timber, coal, iron ore royalties, see Pub. 544)
	Other income (box 3)	Form 1040, line 21*
	Nonemployee compensation (box 7)	Schedule C, C-EZ, or F. But if you were not self-employed, see the instructions on Form 1099-MISC.
	Other (boxes 5, 6, 8, 9, and 10)	See the instructions on Form 1099-MISC
1099-MSA	Distributions from medical savings accounts	Form 8853
1099-OID	Original issue discount (box 1)	See the instantions on Form 1000 OID
	Other periodic interest (box 2)	See the instructions on Form 1099-OID
	Early withdrawal penalty (box 3)	Form 1040, line 30
1099-PATR	Patronage dividends and other distributions from a cooperative (boxes 1, 2, 3, and 5)	Schedule C, C-EZ, or F or Form 4835, but first see the instructions on Form 1099-PATR
	Credits (boxes 7 and 8)	Form 3468 or Form 5884
	Patron's AMT adjustment (box 9)	Form 6251, line 14j
1099-R	Distributions from IRAs**	See the instructions for Form 1040, lines 15a and 15b, on page 23
	Distributions from pensions, annuities, etc.	See the instructions for Form 1040, lines 16a and 16b, that begin on page 23
	Capital gain (box 3)	See the instructions on Form 1099-R
1099-S	Gross proceeds from real estate transactions (box 2)	Form 4797, Form 6252, or Schedule D. But if the property was your home, see the instructions for Schedule D to find out if you must report the sale or exchange.
	Buyer's part of real estate tax (box 5)	See the instructions for Schedule A, line 6, on page A-2*

allocable to the activity on that schedule or form instead.

\*\* This includes distributions from Roth, SEP, SIMPLE, and education IRAs.

#### **Private Delivery Services**

You can use certain private delivery services designated by the IRS to meet the "timely mailing as timely filing/paying" rule for tax returns and payments. The most recent list of designated private delivery services was published by the IRS in August 1999. The list includes only the following:

• Airborne Express (Airborne): Overnight Air Express Service, Next Afternoon Service, and Second Day Service. • DHL Worldwide Express (DHL): DHL "Same Day" Service, and DHL USA Overnight.

• Federal Express (FedEx): FedEx Priority Overnight, FedEx Standard Overnight, and FedEx 2Day.

• United Parcel Service (UPS): UPS Next Day Air, UPS Next Day Air Saver, UPS 2nd Day Air, and UPS 2nd Day Air A.M.

The private delivery service can tell you how to get written proof of the mailing date.



Private delivery services cannot deliver items to P.O. boxes. You must use the U.S. Postal Service to mail any item to an IRS P.O.

box address.

## Line Instructions for Form 1040

## Name and Address

#### Use the Peel-Off Label

Using your peel-off name and address label in this booklet will speed the processing of your return. It also prevents common errors that can delay refunds or result in unnecessary notices. Put the label on your return **after** you have finished it. Cross out any errors and print the correct information. Add any missing items, such as your apartment number.

#### **Address Change**

If the address on your peel-off label is not your current address, cross out your old address and print your new address. If you plan to move after filing your return, see page 53.

#### Name Change

If you changed your name, be sure to report the change to your local Social Security Administration office **before** filing your return. This prevents delays in processing your return and issuing refunds. It also safeguards your future social security benefits. If you received a peel-off label, cross out your former name and print your new name.

#### What If You Do Not Have a Label?

Print or type the information in the spaces provided. If you are married filing a separate return, enter your husband's or wife's name on line 3 instead of below your name.



If you filed a joint return for 1999 and you are filing a joint return for 2000 with the same spouse, be sure to enter your names and

SSNs in the same order as on your 1999 return.

#### P.O. Box

Enter your box number instead of your street address **only** if your post office does not deliver mail to your home.

#### **Foreign Address**

Enter the information in the following order: city, province or state, and country. Follow the country's practice for entering the postal code. Please **do not** abbreviate the country name.

#### Death of a Taxpayer

See page 54.

## Social Security Number (SSN)

An incorrect or missing SSN may increase your tax or reduce your refund. **To apply for an SSN,** get **Form SS-5** from your local Social Security Administration (SSA) office or call the SSA at 1-800-772-1213. Fill in Form SS-5 and return it to the SSA. It usually takes about 2 weeks to get an SSN.

Check that your SSN is correct on your Forms W-2 and 1099. See page 53 for more details.

#### IRS Individual Taxpayer Identification Numbers (ITINs) for Aliens

The IRS will issue you an ITIN if you are a nonresident or resident alien and you do not have and are not eligible to get an SSN. **To apply for an ITIN**, file **Form W-7** with the IRS. It usually takes about 30 days to get an ITIN. **Enter your ITIN wherever your SSN is requested on your tax return.** 

**Note.** An ITIN is for tax use only. It does not entitle you to social security benefits or change your employment or immigration status under U.S. law.

#### Nonresident Alien Spouse

If your spouse is a nonresident alien and you file a joint or separate return, your spouse must have either an SSN or an ITIN.

## Presidential Election Campaign Fund

This fund helps pay for Presidential election campaigns. The fund reduces candidates' dependence on large contributions from individuals and groups and places candidates on an equal financial footing in the general election. If you want \$3 to go to this fund, check the "Yes" box. If you are filing a joint return, your spouse may also have \$3 go to the fund. If you check "Yes," your tax or refund will not change.

## Filing Status

Check **only** the filing status that applies to you. The ones that will usually give you the lowest tax are listed last.

- Married filing separately.
- Single.

• Head of household. This status is for unmarried people who paid over half the cost of keeping up a home for a qualifying person, such as a child or parent. Certain married people who lived apart from their spouse for the last 6 months of 2000 may also be able to use this status.

• Married filing jointly or Qualifying widow(er) with dependent child. The **Qualifying widow(er)** status is for certain people whose spouse died in 1998 or 1999 and who had a child living with them whom they can claim as a dependent.

Joint and Several Tax Liability. If you file a joint return, both you and your spouse are generally responsible for the tax and any interest or penalties due on the return. This means that if one spouse does not pay the tax due, the other may have to. However, see **Innocent Spouse Relief** on page 53.



More than one filing status may apply to you. Choose the one that will give you the lowest tax. If you are not sure about your filing

status, use TeleTax topic 353 (see page 11) or see **Pub. 501.** 

## Exemptions

You usually can deduct \$2,800 on line 38 for each exemption you can take.

#### Line 6b

#### Spouse

Check the box on line 6b if you file either (1) a joint return or (2) a separate return and your spouse had no income and is not filing a return. However, **do not** check the box if

your spouse can be claimed as a dependent on another person's return.

#### Line 6c

#### **Dependents**

You can take an exemption for each of your dependents. The following is a brief description of the five tests that must be met for a person to qualify as your dependent. If you have more than six dependents, attach a statement to your return with the required information.

Relationship Test. The person must be either your relative or have lived in your home as a family member all year. If the person is not your relative, the relationship must not violate local law.

Joint Return Test. If the person is married, he or she cannot file a joint return. But the person can file a joint return if the return is filed only as a claim for refund and no tax liability would exist for either spouse if they had filed separate returns.

Citizen or Resident Test. The person must be a U.S. citizen or resident alien, or a resident of Canada or Mexico. There is an exception for certain adopted children. To find out who is a resident alien, use TeleTax topic 851 (see page 11) or see Pub. 519.

Income Test. The person's gross income must be less than \$2,800. But your child's gross income can be \$2,800 or more if he or she was either under age 19 at the end of 2000 or under age 24 at the end of 2000 and was a student.

Support Test. You must have provided over half of the person's total support in 2000. But there are two exceptions to this test: one for children of divorced or separated parents and one for persons supported by two or more taxpayers.



For more details about the tests, including any exceptions that apply, see Pub. 501.

#### Line 6c, Column (2)

You must enter each dependent's social security number (SSN). Be sure the name and SSN entered agree with the dependent's social security card. Otherwise, at the time we process your return, we may disallow the exemption claimed for the dependent and reduce or disallow any other tax benefits (such as the child tax credit and the earned income credit) based on that dependent. If

the name or SSN on the dependent's social security card is not correct, call the Social Security Administration at 1-800-772-1213.



page 15.

For details on how your dependent can get an SSN, see page 19. If your dependent will not have a number by April 16, 2001, see What if You Cannot File on Time? on

If your dependent child was born and died in 2000 and you do not have an SSN for the child, you may attach a copy of the child's birth certificate instead and enter "Died" in column (2).

Adoption Taxpayer Identification Numbers (ATINs). If you have a dependent who was placed with you by an authorized placement agency and you do not know his or her SSN, you must get an ATIN for the dependent from the IRS. An authorized placement agency includes any person authorized by state law to place children for legal adoption. See Form W-7A for details.

#### Line 6c, Column (4)

Check the box in this column if your dependent is a qualifying child for the child tax credit (defined below). If you have at least one qualifying child, you may be able to take the child tax credit on line 47.

**Qualifying Child for Child Tax Credit.** A qualifying child for purposes of the child tax credit is a child who:

• Is claimed as your dependent on line 6c, and

• Was under age 17 at the end of 2000, and

• Is your son, daughter, adopted child, grandchild, stepchild, or foster child, and

• Is a U.S. citizen or resident alien.

Note. The above requirements are not the same as the requirements to be a qualifying child for the earned income credit.

A child placed with you by an authorized placement agency for legal adoption is an adopted child even if the adoption is not final. An authorized placement agency includes any person authorized by state law to place children for legal adoption.

A grandchild is any descendant of your son, daughter, or adopted child and includes your great-grandchild, great-greatgrandchild, etc.

Beginning in 2000, a foster child is any child you cared for as your own child and who:

• Is (1) your brother, sister, stepbrother, or stepsister; (2) a descendant (such as a child, including an adopted child) of your brother, sister, stepbrother, or stepsister; or (3) a child placed with you by an authorized placement agency, and

• Lived with you for all of 2000. A child who was born or died in 2000 is considered to have lived with you for all of 2000 if your home was the child's home for the entire time he or she was alive during 2000.

#### Children Who Did Not Live With You Due to Divorce or Separation

If you are claiming a child who did not live with you under the rules in Pub. 501 for children of divorced or separated parents, attach Form 8332 or similar statement to your return. But see Exception below. If your divorce decree or separation agreement went into effect after 1984 and it states you can claim the child as your dependent without regard to any condition, such as payment of support, you may attach a copy of the following pages from the decree or agreement instead.

1. Cover page (put the other parent's SSN on that page),

2. The page that states you can claim the child as your dependent, and

3. Signature page with the other parent's signature and date of agreement.

Note. You must attach the required information even if you filed it in an earlier year.

Exception. You do not have to attach Form 8332 or similar statement if your divorce decree or written separation agreement went into effect before 1985 and it states that you can claim the child as your dependent.

#### Other Dependent Children

Include the total number of children who did not live with you for reasons other than divorce or separation on the line labeled "Dependents on 6c not entered above." Include dependent children who lived in Canada or Mexico during 2000.

### Income

#### **Foreign-Source Income**

You must report unearned income, such as interest, dividends, and pensions, from sources outside the United States unless exempt by law or a tax treaty. You must

Need more information or forms? See page 7.

also report earned income, such as wages and tips, from sources outside the United States.

If you worked abroad, you may be able to exclude part or all of your earned income. For details, see **Pub. 54** and **Form 2555** or **2555-EZ.** 

#### **Community Property States**

Community property states are Arizona, California, Idaho, Louisiana, Nevada, New Mexico, Texas, Washington, and Wisconsin. If you and your spouse lived in a community property state, you must usually follow state law to determine what is community income and what is separate income. For details, see **Pub. 555**.

#### Rounding Off to Whole Dollars

To round off cents to the nearest whole dollar on your forms and schedules, drop amounts under 50 cents and increase amounts from 50 to 99 cents to the next dollar. If you do round off, do so for all amounts. But if you have to add two or more amounts to figure the amount to enter on a line, include cents when adding and only round off the total.

#### Line 7

#### Wages, Salaries, Tips, etc.

Enter the total of your wages, salaries, tips, etc. If a joint return, also include your spouse's income. For most people, the amount to enter on this line should be shown in box 1 of their **Form(s) W-2.** But the following types of income must also be included in the total on line 7.

• Wages received as a **household employee** for which you did not receive a W-2 form because your employer paid you less than \$1,200 in 2000. Also, enter "HSH" and the amount not reported on a W-2 form on the dotted line next to line 7.

• **Tip income** you did not report to your employer. Also include **allocated tips** shown on your W-2 form(s) unless you can prove that you received less. Allocated tips should be shown in box 8 of your W-2 form(s). They are not included as income in box 1. See **Pub. 531** for more details.



You may owe social security and Medicare tax on unreported or allocated tips. See the instructions for line 53 on page 38.

• **Dependent care benefits**, which should be shown in box 10 of your W-2 form(s). But first complete **Form 2441** to

see if you may exclude part or all of the benefits.

• Employer-provided adoption benefits, which should be shown in box 13 of your W-2 form(s) with code **T.** But first complete Form 8839 to see if you may exclude part or all of the benefits.

• Scholarship and fellowship grants not reported on a W-2 form. Also, enter "SCH" and the amount on the dotted line next to line 7. Exception. If you were a degree candidate, include on line 7 only the amounts you used for expenses other than tuition and course-related expenses. For example, amounts used for room, board, and travel must be reported on line 7.

• Excess salary deferrals. The amount deferred should be shown in box 13 of your W-2 form and the "Deferred compensation" box in box 15 should be checked. If the total amount you (or your spouse if filing jointly) deferred for 2000 under all plans was more than \$10,500, include the excess on line 7. But a different limit may apply if amounts were deferred under a tax-sheltered annuity plan or an eligible plan of a state or local government or tax-exempt organization. See **Pub. 525** for details.



You may **not** deduct the amount deferred. It is not included as income in box 1 of your W-2 form.

• Disability pensions shown on Form 1099-R if you have not reached the minimum retirement age set by your employer. Disability pensions received after you reach that age and other pensions shown on Form 1099-R (other than payments from an IRA\*) are reported on lines 16a and 16b. Payments from an IRA are reported on lines 15a and 15b.

• Corrective distributions shown on Form 1099-R of (1) excess salary deferrals plus earnings and (2) excess contributions plus earnings to a retirement plan. But do not include distributions from an IRA\* on line 7. Instead, report them on lines 15a and 15b.

\*This includes a Roth, SEP, SIMPLE, or education IRA.

#### Were You a Statutory Employee?

If you were, the "Statutory employee" box in box 15 of your W-2 form should be checked. Statutory employees include fulltime life insurance salespeople, certain agent or commission drivers and traveling salespeople, and certain homeworkers. If you have related business expenses to deduct, report the amount shown in box 1 of your W-2 form on **Schedule C** or **C-EZ** along with your expenses. Missing or Incorrect Form W-2?

If you do not get a W-2 form from your employer by January 31, 2001, use TeleTax topic 154 (see page 11) to find out what to do. Even if you do not get a Form W-2, you must still report your earnings on line 7. If you lose your Form W-2 or it is incorrect, ask your employer for a new one.

#### Line 8a

#### Taxable Interest

Each payer should send you a **Form 1099-INT** or **Form 1099-OID.** Enter your total taxable interest income on line 8a. But you must fill in and attach **Schedule B** if the total is over \$400 or any of the other conditions listed at the beginning of the Schedule B instructions (see page B-1) apply to you.

Interest credited in 2000 on deposits that you could not withdraw because of the bankruptcy or insolvency of the financial institution may not have to be included in your 2000 income. For details, see **Pub. 550**.



If you get a 2000 Form 1099-INT for U.S. savings bond interest that includes amounts you reported before 2000, see Pub. 550.

#### Line 8b

#### **Tax-Exempt Interest**

If you received any tax-exempt interest, such as from municipal bonds, report it on line 8b. Include any exempt-interest dividends from a mutual fund or other regulated investment company. **Do not** include interest earned on your IRA.

#### Line 9

#### **Ordinary Dividends**

Each payer should send you a **Form 1099-DIV.** Enter your total ordinary dividends on line 9. But you must fill in and attach **Schedule B** if the total is over \$400 or you received, as a nominee, ordinary dividends that actually belong to someone else.

#### **Capital Gain Distributions**

If you received any capital gain distributions, see the instructions for line 13 on page 23.

(Continued on page 22)

#### Nontaxable Distributions

Some distributions are nontaxable because they are a return of your cost. They will not be taxed until you recover your cost. You must reduce your cost (or other basis) by these distributions. After you get back all of your cost (or other basis), you must report these distributions as capital gains on **Schedule D.** For details, see **Pub. 550.** 



Dividends on insurance policies are a partial return of the premiums you paid. **Do not** report them as dividends. Include them

in income only if they exceed the total of all net premiums you paid for the contract.

#### Line 10

#### Taxable Refunds, Credits, or Offsets of State and Local Income Taxes



None of your refund is taxable if, in the year you paid the tax, you **did not** itemize deductions.

State and Local Income Tax Refund Worksheet—Line 10

If you received a refund, credit, or offset of state or local income taxes in 2000, you may receive a **Form 1099-G.** If you chose to

apply part or all of the refund to your 2000 estimated state or local income tax, the amount applied is treated as received in 2000. If the refund was for a tax you paid in 1999 and you itemized deductions for 1999, use the worksheet below to see if any of your refund is taxable.

**Exceptions.** See **Recoveries** in **Pub. 525** instead of using the worksheet below if **any** of the following apply.

• You received a refund in 2000 that is for a tax year other than 1999.

• You received a refund other than an income tax refund, such as a real property tax refund, in 2000 of an amount deducted or credit claimed in an earlier year.

• Your 1999 taxable income was less than zero.

• You made your last payment of 1999 estimated state or local income tax in 2000.

• You owed alternative minimum tax in 1999.

• You could not deduct the full amount of credits you were entitled to in 1999 because the total credits exceeded the tax shown on your 1999 Form 1040, line 40.

• You could be claimed as a dependent by someone else in 1999.

Also, see **Tax Benefit Rule** in Pub. 525 instead of using the worksheet below if **all three** of the following apply.

**1.** You had to use the Itemized Deductions Worksheet in the 1999 Schedule A instructions because your 1999 adjusted gross income was over: \$126,600 if single, married filing jointly, head of household, or qualifying widow(er); \$63,300 if married filing separately.

**2.** You could not deduct all of the amount on line 1 of the 1999 Itemized Deductions Worksheet.

**3.** The amount on line 8 of that 1999 worksheet would be more than the amount on line 4 of that worksheet if the amount on line 4 were reduced by 80% of the refund you received in 2000.

#### Line 11

#### **Alimony Received**

Keep for Your Records

Enter amounts received as alimony or separate maintenance. You must let the person who made the payments know your social security number. If you do not, you may have to pay a \$50 penalty. For more details, use TeleTax topic 406 (see page 11) or see **Pub. 504.** 

///

	Enter the income tax refund from <b>Form(s) 1099-G</b> (or similar statement). But <b>do</b> a amount on your 1999 Schedule A (Form 1040), line 5	1
	<b>Note.</b> If the filing status on your 1999 Form 1040 was married filing separately and your spouse itemized deductions in 1999, skip lines 3, 4, and 5, and enter the amount from line 2 on line 6.	
3.	Enter the amount shown below for the filing status claimed on your <b>1999</b> Form 1040.	
	• Single—\$4,300	
	• Married filing jointly or qualifying widow(er)—\$7,200 } 3	
	• Married filing separately—\$3,600	
	• Head of household—\$6,350	
4.	Did you fill in line 35a on your 1999 Form 1040?	
	$\square$ No. Enter -0	
	<b>Yes.</b> Multiply the number on line 35a of your 1999	
	Form 1040 by: \$850 if your 1999 filing status 4.	
	was married filing jointly or separately or	
	qualifying widow(er); \$1,050 if your 1999	
_	filing status was single or head of household	_
	Add lines 3 and 4	5
	Subtract line 5 from line 2. If zero or less, enter -0	
7.	Taxable part of your refund. Enter the smaller of line 1 or line 6 here	
	line 10	7

#### Line 12

#### **Business Income or (Loss)**

If you operated a business or practiced your profession as a sole proprietor, report your income and expenses on Schedule C or C-EZ.

#### Line 13

#### Capital Gain or (Loss)

If you had a capital gain or loss, including any **capital gain distributions** from a mutual fund, you **must** complete and attach **Schedule D.** 

**Exception.** You do not have to file Schedule D if **all three** of the following apply.

1. The only amounts you have to report on Schedule D are capital gain distributions from box 2a of **Forms 1099-DIV** or substitute statements.

**2.** None of the Forms 1099-DIV or substitute statements have an amount in box 2b (28% rate gain), box 2c (unrecaptured section 1250 gain), or box 2d (section 1202 gain).

**3.** You are not filing **Form 4952** (relating to investment interest expense deduction) or the amount on line 4e of that form is not more than zero.

If all three of the above apply, enter your capital gain distributions on line 13 and check the box on that line. Also, be sure you use the **Capital Gain Tax Worksheet** on page 33 to figure your tax.

#### Line 14

#### Other Gains or (Losses)

If you sold or exchanged assets used in a trade or business, see the Instructions for **Form 4797.** 

#### Lines 15a and 15b

#### **IRA Distributions**

**Note.** If you converted part or all of an IRA to a Roth IRA in 1998 and you chose to report the taxable amount over 4 years, see **1998 Roth IRA Conversions** on this page.

You should receive a **Form 1099-R** showing the amount of the distribution from your individual retirement arrangement (IRA). Unless otherwise noted in the line 15a and 15b instructions, an IRA includes a traditional IRA, Roth IRA, education (Ed) IRA, simplified employee pension (SEP) IRA, and a savings incentive match plan for employees (SIMPLE) IRA. Leave line 15a blank and enter the total distribution on line 15b.

**Exception. Do not** enter your total IRA distribution on line 15b if **any** of the following apply.

1. You made nondeductible contributions to any of your traditional or SEP IRAs for 2000 or an earlier year. Instead, use Form 8606 to figure the amount to enter on line 15b; enter the total distribution on line 15a. If you made nondeductible contributions to these IRAs for 2000, also see Pub. 590.

**2.** You converted part or all of a traditional, SEP, or SIMPLE IRA to a Roth IRA in 2000. Instead, use Form 8606 to figure the amount to enter on line 15b; enter the total distribution on line 15a.

**3.** You made an excess contribution in 2000 to your IRA and withdrew it during the period of January 1, 2001, through April 16, 2001. Enter the total distribution on line 15a and the taxable part (the earnings) on line 15b.

**4.** You received a distribution from an Ed or Roth IRA and the total distribution was not rolled over into another IRA of the same type. Instead, use Form 8606 to figure the amount to enter on line 15b; enter the total distribution on line 15a.

5. You rolled your IRA distribution over into another IRA of the same type (for example, from one traditional IRA to another traditional IRA). Enter the total distribution on line 15a and put "Rollover" next to line 15b. If the total on line 15a was rolled over, enter zero on line 15b. If the total was not rolled over, enter the part not rolled over on line 15b. But if item 1 above also applies, use Form 8606 to figure the taxable part.

If you rolled over the distribution (a) in 2001 or (b) from a conduit IRA into a qualified plan, attach a statement explaining what you did.



You may have to pay an additional tax if (1) you received an early distribution from your IRA and the total distribution was not

rolled over or (2) you were born before July 1, 1929, and received less than the minimum required distribution. See the instructions for line 54 on page 38 for details.

**1998 Roth IRA Conversions.** If you converted an IRA to a Roth IRA in 1998 and you chose to report the taxable amount over 4 years, leave line 15a blank and enter on

line 15b the amount from your **1998 Form 8606**, line 17. **But** you may have to enter a different amount on line 15b if **any** of the following apply.

• You received a distribution from a Roth IRA in 2000. Use Form 8606 to figure the amount to enter on line 15b.

• You received a distribution from a Roth IRA in 1998 or 1999. See **Pub. 590** to figure the amount to enter on line 15b.

• The owner of the Roth IRA died in 2000. See Pub. 590 to figure the amount to enter on line 15b.

**Note.** If you received a distribution from another type of IRA, figure the taxable amount of the distribution and enter the total of the taxable amounts on line 15b.

#### Lines 16a and 16b

#### **Pensions and Annuities**

You should receive a **Form 1099-R** showing the amount of your pension and annuity payments. See page 25 for details on rollovers and lump-sum distributions. **Do not** include the following payments on lines 16a and 16b. Instead, report them on line 7.

• Disability pensions received before you reach the minimum retirement age set by your employer.

• Corrective distributions of excess salary deferrals or excess contributions to retirement plans.



Attach Form(s) 1099-R to Form 1040 if any Federal income tax was withheld.

## Fully Taxable Pensions and Annuities

If your pension or annuity is fully taxable, enter it on line 16b; **do not** make an entry on line 16a. Your payments are fully taxable if **either** of the following applies.

• You did not contribute to the cost (see page 25) of your pension or annuity **or** 

• You got your entire cost back tax free before 2000.

Fully taxable pensions and annuities also include military retirement pay shown on Form 1099-R. For details on military disability pensions, see **Pub. 525.** If you received a **Form RRB-1099-R**, see **Pub. 575** to find out how to report your benefits.

#### Partially Taxable Pensions and Annuities

If your pension or annuity is partially taxable and your Form 1099-R does not show

the taxable part, you must use the General Rule to figure the taxable part. The General Rule is explained in Pub. 939. However, if your annuity starting date (defined on this page) was after July 1, 1986, you may be able to use the Simplified Method explained on this page. But if your annuity starting date was after November 18, 1996, and items 1, 2, and 3 under Simplified Method apply, you must use the Simplified Method to figure the taxable part.

You can ask the IRS to figure the taxable part for you for an \$85 fee. For details, see Pub. 939.

If your Form 1099-R shows a taxable amount, you may report that amount on line 16b. But you may be able to report a lower taxable amount by using the General Rule or the Simplified Method.

Once you have figured the taxable part of your pension or annuity, enter that amount on line 16b and the total on line 16a.

#### **Annuity Starting Date**

Your annuity starting date is the later of the first day of the first period for which you received a payment, or the date the plan's obligations became fixed.

#### Simplified Method

If your annuity starting date (defined above) was after July 1, 1986, and all three of the following apply, you can use this simpler method. But if your annuity starting date was after November 18, 1996, and all three of the following apply, you must use the Simplified Method.

1. The payments are for (a) your life or (b) your life and that of your beneficiary.

2. The payments are from a qualified employee plan, a qualified employee annuity, or a tax-sheltered annuity.

3. At the time the pension or annuity payments began, either you were under age 75 or the number of years of guaranteed payments was fewer than 5. See Pub. 575 for the definition of guaranteed payments.

If all three apply, use the worksheet below to figure the taxable part of your pension or

160

#### Simplified Method Worksheet—Lines 16a and 16b

Sir	nplified Method Worksheet—Lines	ep for Your Records			
Er	<b>ote.</b> If you had more than one partially taxable the total of the taxable parts on Form 1040 2000 on Form 1040, line 16a.				
2. 3. 4.	Enter the total pension or annuity payment line 16a	starting date plus any death benefit starting date plus any death benefit below. But if your annuity starting date your life and that of your beneficiary, below		1	
7.	Enter the amount, if any, recovered tax free	in years after 1986 6 	·	8	
	<b>Taxable amount.</b> Subtract line 8 from line 1 on Form 1040, line 16b. If your Form 1099 of the amount from Form 1099-R	. Enter the result, but not less than zero. Al -R shows a larger amount, use the amoun	so, enter this amount t on this line instead	9	
		Table 1 for Line 3 Above			
		ity starting date was	_		
	<b>IF</b> the age at annuity starting date (see page 25) was	<b>before</b> November 19, 1996, enter on line 3	after November 18, 1996, enter on line 3		
	55 or under	300	360		
	56-60	260		310	
	61–65	240		260	
	66–70	170		210	

#### Table 2 for Line 3 Above

120

IF the combined ages at annuity starting date (see page 25) were

71 or older

ee page 25) were	<b>THEN</b> enter on line 3	
110 or under	410	
111–120	360	
121–130	310	
131–140	260	
141 or older	210	

annuity. For more details on the Simplified Method, see Pub. 575 or **Pub. 721** for U.S. Civil Service retirement.



If you received U.S. Civil Service retirement benefits and you chose the lump-sum credit option, use the worksheet in Pub.

721. **Do not** use the worksheet on page 24.

## Age (or Combined Ages) at Annuity Starting Date

If you are the retiree, use your age on the annuity starting date. If you are the survivor of a retiree, use the retiree's age on his or her annuity starting date. **But** if your annuity starting date was after 1997 and the payments are for your life and that of your beneficiary, use your combined ages on the annuity starting date.

If you are the beneficiary of an employee who died, see Pub. 575. If there is more than one beneficiary, see Pub. 575 or Pub. 721 to figure each beneficiary's taxable amount.

#### **Changing Methods**

If your annuity starting date was **after** July 1, 1986, and **before** November 19, 1996, you may be able to change from the General Rule to the Simplified Method (or the other way around). For details, see Pub. 575 or Pub. 721.

#### Cost

Your cost is generally your net investment in the plan as of the annuity starting date. It should be shown in box 9b of Form 1099-R for the first year you received payments from the plan.

Death Benefit Exclusion. If you are the beneficiary of a deceased employee or former employee who died before August 21, 1996, amounts paid to you by, or on behalf of, an employer because of the death of the employee may qualify for a death benefit exclusion of up to \$5,000. If you are entitled to this exclusion, add it to the amount you enter on line 2 of the worksheet on page 24. Do this even if the Form 1099-R shows a taxable amount. The payer of the annuity cannot add the death benefit exclusion to your cost when figuring the taxable amount. Special rules apply if you are the survivor under a joint and survivor's annuity. For details, see Pub. 939.

#### Rollovers

A rollover is a tax-free distribution of cash or other assets from one retirement plan that is contributed to another plan. Use lines 16a and 16b to report a rollover, including a direct rollover, from one qualified employer's plan to another or to an IRA or SEP.

Enter on line 16a the total distribution before income tax or other deductions were withheld. This amount should be shown in box 1 of **Form 1099-R.** From the total on line 16a, subtract any contributions (usually shown in box 5) that were taxable to you when made. From that result, subtract the amount that was rolled over either directly or within 60 days of receiving the distribution. Enter the remaining amount, even if zero, on line 16b. Also, put "Rollover" next to line 16b.

Special rules apply to partial rollovers of property. For more details on rollovers, including distributions under qualified domestic relations orders, see Pub. 575.

#### **Lump-Sum Distributions**

If you received a lump-sum distribution from a profit-sharing or retirement plan, your Form 1099-R should have the "Total distribution" box in box 2b checked. You may owe an additional tax if you received an early distribution from a qualified retirement plan and the total amount was not rolled over. For details, see the instructions for line 54 on page 38.

Enter the total distribution on line 16a and the taxable part on line 16b.



You may be able to pay less tax on the distribution if you were born before 1936, you meet certain other conditions, and you

choose to use **Form 4972** to figure the tax on any part of the distribution. You may also be able to use Form 4972 if you are the beneficiary of a deceased employee who was born before 1936. For details, see Form 4972.

### Line 19

#### Unemployment Compensation

You should receive a **Form 1099-G** showing the total unemployment compensation paid to you in 2000.

If you received an overpayment of unemployment compensation in 2000 and you repaid any of it in 2000, subtract the amount you repaid from the total amount you received. Enter the result on line 19. Also, enter "Repaid" and the amount you repaid on the dotted line next to line 19. If, in 2000, you repaid unemployment compensation that you included in gross income in an earlier year, you may deduct the amount repaid on **Schedule A**, line 22. But if you repaid more than \$3,000, see **Repayments** in **Pub. 525** for details on how to report the repayment.

#### Lines 20a and 20b

#### **Social Security Benefits**

You should receive a **Form SSA-1099** showing in box 3 the total social security benefits paid to you. Box 4 will show the amount of any benefits you repaid in 2000. If you received railroad retirement benefits treated as social security, you should receive a **Form RRB-1099.** 

Use the worksheet on page 26 to see if any of your benefits are taxable.

**Exceptions. Do not** use the worksheet on page 26 if **any** of the following apply.

• You made contributions to a traditional IRA for 2000 and you were covered by a retirement plan at work or through self-employment. Instead, use the worksheets in **Pub. 590** to see if any of your social security benefits are taxable and to figure your IRA deduction.

• You repaid any benefits in 2000 and your total repayments (box 4) were more than your total benefits for 2000 (box 3). **None** of your benefits are taxable for 2000. In addition, you may be able to take an itemized deduction for part of the excess repayments if they were for benefits you included in gross income in an earlier year. For more details, see **Pub. 915.** 

• You file Form 2555, 2555-EZ, 4563, or 8815, or you exclude employer-provided adoption benefits or income from sources within Puerto Rico. Instead, use the work-sheet in Pub. 915.

#### Line 21

#### **Other Income**



**Do not** report on this line any income from **self-employment** or fees received as a notary public. Instead, you **must** use

Schedule  $\overline{C}$ , C-EZ, or F, even if you do not have any business expenses. Also, do not report on line 21 any nonemployee compensation shown on Form 1099-MISC. Instead, see the chart on page 18 to find out where to report that income.

Use line 21 to report any other income not reported on your return or other schedules. See examples that begin on page 26. List the type and amount of income. If necessary, show the required information on an attached statement. For more details, see Miscellaneous Taxable Income in Pub. 525.



Do not report any nontaxable income on line 21, such as child support; money or property that was inherited, willed to you, or received as a gift; or life insurance proceeds

received because of a person's death.

Examples of income to report on line 21 are:

Prizes and awards.

• Gambling winnings, including lotteries, raffles, a lump-sum payment from the sale of a right to receive future lottery payments, etc. For details on gambling losses, see the instructions for Schedule A, line 27, on page A-6.

• Jury duty fees. Also, see the instructions for line 32 on page 30.

- Alaska Permanent Fund dividends.
- Qualified state tuition program earnings.

• Reimbursements or other amounts received for items deducted in an earlier year, such as medical expenses, real estate taxes, or home mortgage interest. See Recoveries

Keep for Your Records

#### Social Security Benefits Worksheet—Lines 20a and 20b

<b>Before you begin:</b> $$ Complete Form 1040, lines 21, 23, and 25 through 31a, if they apply to $$ Figure any amount to be entered on the dotted line next to line 32 (see p	bage 30).	
If you are married filing separately and you <b>lived apart</b> from your spous of 2000, enter "D" to the right of the word "benefits" on line 20a.	se for all	
$\checkmark$ Be sure you have read the <b>Exceptions</b> on page 25 to see if you must use publication instead of this worksheet to find out if any of your benefits a		
1. Enter the total amount from box 5 of all your Forms SSA-1099 and RRB-1099 1		
2. Is the amount on line 1 more than zero?		
$\square$ No. (STOP) None of your social security benefits are taxable.		
$\Box$ Yes. Enter one-half of line 1	2	
3. Add the amounts on Form 1040, lines 7, 8a, 9 through 14, 15b, 16b, 17 through 19, and 21. Do not		
include amounts from box 5 of Forms SSA-1099 or RRB-1099	3	
<b>4.</b> Enter the amount, if any, from Form 1040, line 8b	4	
6. Add the amounts on Form 1040, lines 23, and 25 through 31a, and any amount you entered on the	J	
dotted line next to line 32	6	
<b>7.</b> Subtract line 6 from line 5	7	
8. Enter: \$25,000 if single, head of household, qualifying widow(er), or married filing separately and you lived apart from your spouse for all of 2000; \$32,000 if married filing jointly; -0- if married filing are not used with your spouse of any time in 2000.	8	
separately and you lived with your spouse at any time in 2000	0	
<b>No.</b> None of your social security benefits are taxable. You do not have to enter any amounts on lines 20a or 20b of Form 1040. <b>But</b> if you are married filing separately and you		
<b>lived apart</b> from your spouse for all of 2000, enter -0- on line 20b. Be sure you entered "D" to the right of the word "benefits" on line 20a.		
$\Box$ Yes. Subtract line 8 from line 7	9	
<b>10.</b> Enter: \$9,000 if single, head of household, qualifying widow(er), or married filing separately and you <b>lived apart</b> from your spouse for all of 2000; \$12,000 if married filing jointly; -0- if married filing separately and you lived with your spouse at any time in 2000.	10	
<b>11.</b> Subtract line 10 from line 9. If zero or less, enter -0	11	
<b>12.</b> Enter the <b>smaller</b> of line 9 or line 10	12	
<b>13.</b> Enter one-half of line 12	13	
<b>14.</b> Enter the <b>smaller</b> of line 2 or line 13	14	
<b>15.</b> Multiply line 11 by 85% (.85). If line 11 is zero, enter -0	15	
<b>16.</b> Add lines 14 and 15	16	
<b>17.</b> Multiply line 1 by 85% (.85). <b>18.</b> Torrable accircl accurity benefits. Enter the smaller of line 16 or line 17.	17 18	
<ul> <li>18. Taxable social security benefits. Enter the smaller of line 16 or line 17</li></ul>	10	

be able to reduce the taxable amount. See Pub. 915 for details.

If part of your benefits are taxable for 2000 and they include benefits paid in 2000 that were for an earlier year, you may

in Pub. 525 for details on how to figure the amount to report.

• Income from the rental of personal property if you engaged in the rental for profit but were not in the business of renting such property. Also, see the instructions for line 32 on page 30.

• Income from an activity not engaged in for profit. See Pub. 535.

• Loss on certain corrective distributions of excess deferrals. See Pub. 525.

### **Adjusted Gross** Income

#### Line 23

#### **IRA** Deduction



If you made any nondeductible contributions to a traditional individual retirement arrangement (IRA) for 2000, you must report them on Form 8606.

If you made contributions to a traditional IRA for 2000, you may be able to take an IRA deduction. But you, or your spouse if filing a joint return, must have had earned income to do so. For IRA purposes, earned income includes certain alimony received. See Pub. 590 for details. You should receive a statement by May 31, 2001, that shows all contributions to your traditional IRA for 2000.

Use the worksheet on page 28 to figure the amount, if any, of your IRA deduction. But read the following list before you fill in the worksheet.

• If you were age  $70\frac{1}{2}$  or older at the end of 2000, you cannot deduct any contributions made to your traditional IRA for 2000 or treat them as nondeductible contributions.

• You cannot deduct contributions to a Roth IRA or an education IRA.



If you made contributions to both a traditional IRA and a Roth IRA for 2000, do not use the worksheet on page 28. Instead, use the

worksheet in Pub. 590 to figure the amount, if any, of your IRA deduction.

 If you made contributions to your IRA in 2000 that you deducted for 1999, do not include them in the worksheet.

• If you received a distribution from a nonqualified deferred compensation plan or section 457 plan that is included in box 1 of your W-2 form, do not include that distribution on line 8 of the worksheet. The distribution should be shown in box 11 of your W-2 form.

• You must file a joint return to deduct contributions to your spouse's IRA. Enter the total IRA deduction for you and your spouse on line 23.

• Do not include rollover contributions in figuring your deduction. Instead, see the instructions for lines 15a and 15b on page 23.

• Do not include trustee's fees that were billed separately and paid by you for your IRA. These fees can be deducted only as an itemized deduction on Schedule A.

• If the total of your IRA deduction on Form 1040 plus any nondeductible contribution to your traditional IRAs shown on Form 8606 is less than your total traditional IRA contributions for 2000, see Pub. 590 for special rules.



By April 1 of the year after the year in which you turn age  $70^{1/2}$ , you must start taking minimum required distributions from your

traditional IRA. If you do not, you may have to pay a 50% additional tax on the amount that should have been distributed. For details, including how to figure the minimum required distribution, see Pub. 590.

#### Were You Covered by a **Retirement Plan?**

If you were covered by a retirement plan (qualified pension, profit-sharing (including 401(k)), annuity, SEP, SIMPLE, etc.) at work or through self-employment, your IRA deduction may be reduced or eliminated. But you can still make contributions to an IRA even if you cannot deduct them. In any case, the income earned on your IRA contributions is not taxed until it is paid to you.

The "Pension plan" box in box 15 of your W-2 form should be checked if you were covered by a plan at work even if you were not vested in the plan. You are also covered by a plan if you were self-employed and had a SEP, SIMPLE, or qualified retirement plan.

If you were covered by a retirement plan and you file Form 2555, 2555-EZ, or 8815, or you exclude employer-provided adoption benefits, see Pub. 590 to figure the amount, if any, of your IRA deduction.

Married Persons Filing Separately. If you were not covered by a retirement plan but your spouse was, you are considered covered by a plan unless you lived apart from your spouse for all of 2000.

#### Line 24

#### Student Loan Interest Deduction

Use the worksheet on page 29 to figure your student loan interest deduction if all five of the following apply.

1. You paid interest in 2000 on a qualified student loan (see below).

2. At least part of the interest paid in 2000 was paid during the first 60 months that interest payments were required to be made. See **Example** below.

3. Your filing status is any status except married filing separately.

4. Your modified adjusted gross income (AGI) is less than: \$55,000 if single, head of household, or qualifying widow(er); \$75,000 if married filing jointly. Most people can use lines 3 through 5 of the worksheet on page 29 to figure their modified AGI.

5. You are not claimed as a dependent on someone's (such as your parent's) 2000 tax return.

**Example.** You took out a qualified student loan in 1993 while in college. You had 6 years to repay the loan and your first monthly payment was due July 1995, after you graduated. You made a payment every month as required. If you meet items 3 through 5 listed above, you may use only the interest you paid for January through June 2000 to figure your deduction. June is the end of the 60-month period (July 1995-June 2000).

Qualified Student Loan. This is any loan you took out to pay the qualified higher education expenses for yourself, your spouse, or anyone who was your dependent when the loan was taken out. The person for whom the expenses were paid must have been an eligible student (see page 28). However, a loan is not a qualified student loan if (1) any of the proceeds were used for other purposes or (2) the loan was from either a related person or a person who borrowed the proceeds under a qualified employer plan or a contract purchased under such a plan. To find out who is a related person, see Pub. 970.

**Oualified higher education expenses** generally include tuition, fees, room and board, and related expenses such as books

Need more information or forms? See page 7.

<sup>•</sup> You cannot deduct contributions to a 401(k) plan, SIMPLE plan, or the Federal Thrift Savings Plan. These amounts are not included as income in box 1 of your W-2 form.

and supplies. The expenses must be for education in a degree, certificate, or similar program at an eligible educational institution. An eligible educational institution includes most colleges, universities, and certain vocational schools. You must reduce the expenses by the following nontaxable benefits.

• Employer-provided educational assistance benefits that are not included in box 1 of your W-2 form(s).

• Excludable U.S. series EE and I savings bond interest from **Form 8815**.

• Qualified distributions from an education IRA.

• Any scholarship, educational assistance allowance, or other payment (but **not** gifts, inheritances, etc.) excluded from income.

For more details on these expenses, see Pub. 970.

An eligible student is a person who:

• Was enrolled in a degree, certificate, or other program (including a program of study abroad that was approved for credit by the institution at which the student was enrolled) leading to a recognized educational credential at an eligible educational institution **and** 

Keep for Your Records

IRA Deduction Worksheet—Line 23

Before you begin: √ Complete Form 1040, lines 25 through 31a, if they apply to you. ✓ Figure any amount to be entered on the dotted line next to line 32 (see page 30). ✓ Be sure you have read the list on page 27.				
		Your IRA	Spouse's IRA	
1a.	Were you covered by a retirement plan (see page 27)?	1a. 🗌 Yes 🗌 No		
1b.	If married filing jointly, was your spouse covered by a retirement plan? <b>Next.</b> If you checked "No" on line 1a, and, if married filing jointly, "No" on line 1b, skip lines 2–6, enter \$2,000 on line 7a (and 7b if applicable), and go to line 8. Otherwise, go to line 2.		1b. 🗌 Yes 🗌 No	
2.	<ul> <li>Enter the amount shown below that applies to you.</li> <li>Single, head of household, or married filing separately and you lived apart from your spouse for all of 2000, enter \$42,000</li> <li>Qualifying widow(er), enter \$62,000</li> <li>Married filing jointly, enter \$62,000 in both columns. But if you checked</li> </ul>	2a	2b	
	<ul> <li>"No" on either line 1a or 1b, enter \$160,000 for the person who was not covered by a plan</li> <li>Married filing separately and you lived with your spouse at any time in</li> </ul>			
2	2000, enter \$10,000			
3. 4.	Enter the amount from Form 1040, line 22			
	amount you entered on the dotted line next to line 32 4.			
5.	Subtract line 4 from line 3. Enter the result in both columns	5a	5b	
6.	Is the amount on line 5 less than the amount on line 2? No. No. None of your IRA contributions are deductible. For details on nondeductible IRA contributions, see Form 8606. Yes. Subtract line 5 from line 2 in each column. If the result is \$10,000 or	<i>,</i>	a	
7.	<b>more, enter \$2,000 on line 7 for that column</b>	6a	6b	
	it to the next multiple of \$10 (for example, increase \$490.30 to \$500). If the result is \$200 or more, enter the result. But if it is less than \$200, enter \$200	7a	7b	
8.	Enter your wages, and your spouse's if filing jointly, and other earned income from Form 1040, minus any deductions on Form 1040, lines 27 and 29. Do not reduce wages by any loss from self-employment			
	If married filing jointly and line 8 is less than \$4,000, stop here and see <b>Pub. 590</b> to figure your IRA deduction.			
9.	Enter traditional IRA contributions made, or that will be made by April 16, 2001, for 2000 to your IRA on line 9a and to your spouse's IRA on line 9b.	9a	9b	
10.	On line 10a, enter the <b>smallest</b> of line 7a, 8, or 9a. On line 10b, enter the <b>smallest</b> of line 7b, 8, or 9b. This is the most you can deduct. Add the amounts on lines 10a and 10b and enter the total on Form 1040, line 23. Or, if you want, you may deduct			
	a smaller amount and treat the rest as a nondeductible contribution (see Form 8606)	10a	10b	

• Carried at least half the normal fulltime workload for the course of study he or she was pursuing.

#### Line 25

#### **Medical Savings Account** Deduction

If you made contributions to a medical savings account for 2000, you may be able to take this deduction. See Form 8853.

### Line 26

#### Moving Expenses

If you moved in connection with your job or business or started a new job, you may be able to take this deduction. But your new workplace must be at least 50 miles farther from your old home than your old home was from your old workplace. If you had no former workplace, your new workplace must be at least 50 miles from your old home. Use TeleTax topic 455 (see page 11) or see Form 3903.

#### Line 27

#### One-Half of Self-**Employment Tax**

If you were self-employed and owe selfemployment tax, fill in Schedule SE to figure the amount of your deduction.

#### Line 28

#### Self-Employed Health Insurance Deduction

You may be able to deduct part of the amount paid for health insurance for yourself, your spouse, and dependents if either of the following applies.

• You were self-employed and had a net profit for the year.

• You received wages in 2000 from an S corporation in which you were a morethan-2% shareholder. Health insurance benefits paid for you may be shown in box 14 of your W-2 form.

Form 1040-Lines 24 Through 28

under your business. But if you were also eligible to participate in any subsidized health plan maintained by your or your spouse's employer for any month or part of a month in 2000, amounts paid for health insurance coverage for that month cannot be used to figure the deduction. For example, if you were eligible to participate in a subsidized health plan maintained by your spouse's employer from September 30 through December 31, you cannot use amounts paid for health insurance coverage for September through December to figure your deduction. For more details, see Pub. 535.

If you qualify to take the deduction, use the worksheet on page 30 to figure the amount you can deduct.

Exception. Use Pub. 535 instead of the worksheet on page 30 to find out how to figure your deduction if any of the following apply.

• You had more than one source of income subject to self-employment tax.

• You file Form 2555 or 2555-EZ.

• You are using amounts paid for qualified long-term care insurance to figure the deduction.

#### Student Loan Interest Deduction Worksheet—Line 24

Be	Fore you begin: $\checkmark$ Complete Form 1040, lines 25 through 31a, if they apply to you. $\checkmark$ Figure any amount to be entered on the dotted line next to line 32 (see page 30). $\checkmark$ See the instructions for line 24 that begin on page 27.			
CAU	If you are filing <b>Form 2555, 2555-EZ</b> , or <b>4563</b> , or you are excluding income from sources within Puerto Rico, skip lines 3 and 4 below and see Pub. 970 to figure your modified AGI to enter on line 5 below.			
	Enter the total interest you paid in 2000 on qualified student loans (defined on page 27). Do not include interest that was required to be paid after the first 60 months			
2.	Enter the smaller of line 1 or \$2,000			
3.	Enter the amount from Form 1040, line 22			
4.	<ul> <li>4. Enter the total of the amounts from Form 1040, line 23, lines 25 through 31a, plus any amount you entered on the dotted line next to line 32</li> <li>4</li> </ul>			
5.	Modified AGI. Subtract line 4 from line 3			
6.	Enter the amount shown below for your filing status.			
	<ul> <li>Single, head of household, or qualifying widow(er)—\$40,000</li> <li>Married filing jointly—\$60,000</li> </ul>			
7.	Is the amount on line 5 more than the amount on line 6?			
	No.         Skip lines 7 and 8, enter -0- on line 9, and go to line 10.           Yes.         Subtract line 6 from line 5			
8.	Divide line 7 by \$15,000. Enter the result as a decimal (rounded to at least three places). Do not enter more than "1.000"			
9.	Multiply line 2 by line 8			
10.	Student loan interest deduction. Subtract line 9 from line 2. Enter the result here and on Form 1040,         line 24. Do not include this amount in figuring any other deduction on your return (such as on         Schedule A, C, E, etc.)         .       .			

Need more information or forms? See page 7.

#### Keep for Your Records

#### Line 29

## Self-Employed SEP, SIMPLE, and Qualified Plans

If you were self-employed or a partner, you may be able to take this deduction. See **Pub. 560** or, if you were a minister, **Pub. 517.** 

#### Line 30

## Penalty on Early Withdrawal of Savings

The **Form 1099-INT** or **Form 1099-OID** you received will show the amount of any penalty you were charged.

#### Lines 31a and 31b

#### **Alimony Paid**

If you made payments to or for your spouse or former spouse under a divorce or separation instrument, you may be able to take this deduction. Use TeleTax topic 452 (see page 11) or see **Pub. 504.** 

#### Line 32

Include in the total on line 32 any of the following adjustments. To find out if you can take the deduction, see the form or publication indicated. On the dotted line next to line 32, enter the amount of your deduction and identify it as indicated.

• Performing-arts-related expenses (see **Form 2106** or **2106-EZ**). Identify as "QPA."

• Jury duty pay given to your employer (see **Pub. 525**). Identify as "Jury Pay."

• Deductible expenses related to income reported on line 21 from the rental of personal property engaged in for profit. Identify as "PPR."

• Reforestation amortization (see **Pub.** 535). Identify as "RFST."

• Repayment of supplemental unemployment benefits under the Trade Act of 1974 (see **Pub. 525**). Identify as "Sub-Pay TRA."

• Contributions to section 501(c)(18) pension plans (see **Pub. 525**). Identify as "501(c)(18)."

• Contributions by certain chaplains to section 403(b) plans (see **Pub. 517**). Identify as "403(b)."

• Deduction for clean-fuel vehicles (see **Pub. 535**). Identify as "Clean-Fuel."

• Employee business expenses of feebasis state or local government officials (see **Form 2106** or **2106-EZ**). Identify as "FBO."

### Line 33

If line 33 is less than zero, you may have a net operating loss that you can carry to another tax year. See **Pub. 536.** 

## Tax and Credits

#### Line 35a

If you were age 65 or older or blind, check the appropriate box(es) on line 35a. If you were married and checked the box on line 6b of Form 1040 and your spouse was age 65 or older or blind, also check the appropriate box(es) for your spouse. Be sure to enter the total number of boxes checked.

#### Age

If you were age 65 or older on January 1, 2001, check the "65 or older" box on your 2000 return.

#### Blindness

If you were partially blind as of December 31, 2000, you must get a statement certified by your eye doctor or registered optometrist that:

• You cannot see better than 20/200 in your better eye with glasses or contact lenses or

• Your field of vision is 20 degrees or less.

If your eye condition is not likely to improve beyond the conditions listed above, you can get a statement certified by your eye doctor or registered optometrist to this effect instead.

You must keep the statement for your records.

#### Self-Employed Health Insurance Deduction Worksheet—Line 28

Keep for Your Records

Before you begin: <ul> <li>✓ Be sure you have read the Exception on page 29 to see if you can use the worksheet instead of Pub. 535 to figure your deduction.</li> <li>✓ Complete Form 1040, line 29, if it applies to you.</li> </ul>	uis	
1. Enter the total amount paid in 2000 for health insurance coverage established under your business for 2000 for you, your spouse, and dependents. But do not include amounts for any month you were eligible to participate in an employer-sponsored health plan	1	
<b>2.</b> Multiply line 1 by 60% (.60)	2	
<ul> <li>3. Enter your net profit and any other earned income* from the business under which the insurance plan is established, minus any deductions you claim on Form 1040, lines 27 and 29</li> <li>3</li> </ul>		
<b>4. Self-employed health insurance deduction.</b> Enter the <b>smaller</b> of line 2 or line 3 here and on Form 1040, line 28. <b>Do not</b> include this amount in figuring any medical expense deduction on Schedule A (Form 1040)	4	
* Earned income includes net earnings and gains from the sale, transfer, or licensing of property you created. It does not include capital gain income. If		

#### Line 35b

If your spouse itemizes deductions on a separate return or if you were a dual-status alien, check the box on line 35b. But if you were a dual-status alien and you file a joint return with your spouse who was a U.S. citizen or resident at the end of 2000 and you and your spouse agree to be taxed on your combined worldwide income, **do not** check the box.

#### Line 36

#### Itemized Deductions or Standard Deduction

In most cases, your Federal income tax will be less if you take the **larger** of:

- Your itemized deductions or
- Your standard deduction.



If you checked the box on **line 35b**, your standard deduction is zero.

#### Itemized Deductions

To figure your itemized deductions, fill in Schedule A.

(Continued on page 32)

#### Standard Deduction Chart for People Age 65 or Older or Blind-Line 36

If someone can claim you (or your spouse if married filing jointly) as a dependent, use the worksheet below instead. Do not use the number of exemptions from Enter the number from the box on line 35a of line 6d. Form 1040 . . . . . . . . . . . . AND the number in the THEN your standard IF your filing status is . . . box above is . . . deduction is . . . 1 \$5,500 Single 2 6,600 1 \$8,200 Married filing jointly 2 9.050 or 3 9,900 Qualifying widow(er) 4 10,750 1 \$4,525 2 5,375 Married filing separately 3 6,225 4 7,075 1 \$7,550 Head of household 2 8,650

#### Standard Deduction Worksheet for Dependents—Line 36

#### Keep for Your Records

1.	Add \$250 to your earned income*. Enter the total	1	
2.	Minimum standard deduction	2	700.00
3.	Enter the <b>larger</b> of line 1 or line 2	3	
۱.	Enter the amount shown below for your filing status.		
	• Single—\$4,400		
	• Married filing separately—\$3,675	4	
	<ul> <li>Married filing separately—\$5,075</li> <li>Married filing jointly or qualifying widow(er)—\$7,350</li> </ul>	4	
	• Head of household—\$6,450		
5.	Standard deduction.		
a.	Enter the <b>smaller</b> of line 3 or line 4. If under 65 and not blind, <b>stop here</b> and enter this amount on Form 1040, line 36. <b>Otherwise</b> , go to line 5b	5a	
b.	If 65 or older or blind, multiply the number on Form 1040, line 35a, by: \$1,100 if single or head of household; \$850 if married filing jointly or separately, or qualifying widow(er)	5h	
c.	Add lines 5a and 5b. Enter the total here and on Form 1040, line 36	5c	

It also includes any amount received as a scholarship that you must include in your income. Generally, your earned income is the total of the amount(s) you reported on Form 1040, lines 7, 12, and 18, minus the amount, if any, on line 27.

#### **Standard Deduction**

Most people can find their standard deduction by looking at the amounts to the left of line 36 of Form 1040. But if you checked **any** box on **line 35a, or** you (or your spouse if filing jointly) can be claimed as a dependent on someone's 2000 return, use the chart or worksheet on page 31 that applies to you to figure your standard deduction. Also, if you checked the box on **line 35b**, your standard deduction is zero, even if you were age 65 or older or blind.

## Electing To Itemize for State Tax or Other Purposes

If you itemize even though your itemized deductions are less than your standard deduction, enter "IE" next to line 36.

#### Line 39

**Taxable Income** 

#### If You Want, the IRS Will Figure Your Tax and Some of Your Credits

**Tax.** If you have paid too much, we will send you a refund. If you did not pay enough, we will send you a bill. For details, including who is eligible and what to do, see **Pub. 967.** 

**Credit for the Elderly or the Disabled.** If you can take this credit and you want us to figure it for you, see the Instructions for **Schedule R.** 

**Earned Income Credit (EIC).** Follow the steps that begin on page 40 to see if you can take this credit and, if you can, what to do if you want us to figure it for you. But first, complete your Form 1040 through line 59.

#### Line 40

#### Тах

Use one of the following methods to figure your tax. Also include in the total on line 40 any of the following taxes.

• Tax from **Forms 8814** and **4972.** Be sure to check the appropriate box(es).

• Tax from recapture of an education credit. See Form 8863 to find out if you owe this tax and, if you do, how to figure the amount to include on line 40. You may owe this tax if (1) you claimed an education credit on your 1998 or 1999 return and (2) you, your spouse if filing jointly, or your dependent received in 2000 either a refund of qualified tuition and related expenses or tax-free educational assistance. Enter the amount and "ECR" on the dotted line next to line 40.

#### Tax Table or Tax Rate Schedules

If your taxable income is less than \$100,000, you **must** use the Tax Table, which starts

\_ . ..

Deo	luction for Exemptions Worksheet—Line 38	Keep for Your Records
1.	Is the amount on Form 1040, line 34, more than the amount shown on line 4 below for	your filing status?
	<b>No.</b> Stop Multiply \$2,800 by the total number of exemptions claimed on Form 10 the result on line 38.	40, line 6d, and enter
	□ Yes. Continue →	
2.	Multiply \$2,800 by the total number of exemptions claimed on Form 1040, line 6d	2.
3.	Enter the amount from Form 1040, line 34	
4.	Enter the amount shown below for your filing status.	
	• Single—\$128,950	
	• Married filing jointly or qualifying widow(er)—\$193,400	
	• Married filing separately—\$96,700	
	• Head of household—\$161,150	
5.	Subtract line 4 from line 3         5.           5.         5.	
	<b>Note.</b> If line 5 is more than: \$122,500 if single, married filing jointly, head of household, or qualifying widow(er); \$61,250 if married filing separately, <b>stop here.</b> You <b>cannot</b> take a deduction for exemptions. Enter -0- on Form 1040, line 38.	
6.	Divide line 5 by: \$2,500 if single, married filing jointly, head of household, or qualifying widow(er); \$1,250 if married filing separately. If the result is not a whole number, increase it to the next higher whole number (for example, increase 0.0004 to 1)	
7.	Multiply line 6 by 2% (.02) and enter the result as a decimal amount $\ldots$ $\ldots$	
8.	Multiply line 2 by line 7	<b>8.</b>
9.	Deduction for exemptions. Subtract line 8 from line 2. Enter the result here and on For	rm 1040, line 38 <b>9.</b>

Need more information or forms? See page 7.

on page 59 to figure your tax. Be sure you use the correct column. If your taxable income is \$100,000 or more, use the Tax Rate Schedules on page 71.

**Exceptions. Do not** use the Tax Table or Tax Rate Schedules to figure your tax if **either** of the following applies.

• You are required to use Form 8615, Schedule D, or the Capital Gain Tax Worksheet below or

• You use **Schedule J** (for farm income).

#### Form 8615

Form 8615 must generally be used to figure the tax for any child who was under age 14 on January 1, 2001, and who had more than \$1,400 of investment income, such as taxable interest, ordinary dividends, or capital gains (including capital gain distributions). But if neither of the child's parents was alive on December 31, 2000, do not use Form 8615 to figure the child's tax.

Capital Gain Tax Worksheet—Line 40

#### Schedule D

If you had a net capital gain on Schedule D (both lines 16 and 17 of Schedule D are gains) and the amount on Form 1040, line 39, is more than zero, use Part IV of Schedule D to figure your tax.

#### **Capital Gain Tax Worksheet**

If you received capital gain distributions but you are not required to file Schedule D, use the worksheet below to figure your tax.

#### Schedule J

If you had income from farming, your tax may be less if you choose to figure it using income averaging on Schedule J.

#### Line 41

#### **Alternative Minimum Tax**

Use the worksheet on page 34 to see if you should fill in **Form 6251.** 

**Exception.** Fill in Form 6251 instead of using the worksheet on page 34 if you claimed or received any of the following items.

1. Accelerated depreciation.

**2.** Stock by exercising an incentive stock option and you did not dispose of the stock in the same year.

**3.** Tax-exempt interest from private activity bonds.

**4.** Intangible drilling, circulation, research, experimental, or mining costs.

**5.** Amortization of pollution-control facilities or depletion.

**6.** Income or (loss) from tax-shelter farm activities or passive activities.

7. Percentage-of-completion income from long-term contracts.

**8.** Interest paid on a home mortgage **not** used to buy, build, or substantially improve your home.

9. Investment interest expense reported on Form 4952.

(Continued on page 34)

#### Keep for Your Records

Be	<ul> <li>fore you begin: √ Be sure you do not have to file Schedule D (see the instructions for Form 1040, line 13, on page 23).</li> <li>√ Be sure you checked the box on line 13 of Form 1040.</li> </ul>		<b>,</b>
1.	Enter the amount from Form 1040, line 39		
2.	Enter the amount from Form 1040, line 13		
3.	Subtract line 2 from line 1. If zero or less, enter -0		
4.	Figure the tax on the amount on line 3. Use the Tax Table or Tax Rate Schedules, whichever applies	4	
5.	Enter the <b>smaller</b> of:		
	• The amount on line 1 or		
	• \$26,250 if single; \$43,850 if married filing jointly or qualifying widow(er); \$21,925 if married filing separately; or \$35,150 if head of household.		
6.	Is the amount on line 3 equal to or more than the amount on line 5?		
	<b>Yes.</b> Leave lines 6 through 8 blank; go to line 9 and check the "No" box.		
	□ No. Enter the amount from line 3 6		
7.	Subtract line 6 from line 5		
8.	Multiply line 7 by 10% (.10)	8	
9.	Are the amounts on lines 2 and 7 the same?		
	<b>Yes.</b> Leave lines 9 through 12 blank; go to line 13.		
	$\Box$ No. Enter the smaller of line 1 or line 2 9.		
10.	Enter the amount, if any, from line 7		
11.	Subtract line 10 from line 9. If zero or less, enter -0		
12.	Multiply line 11 by 20% (.20)	12	
13.	Add lines 4, 8, and 12	13	
14.	Figure the tax on the amount on line 1. Use the Tax Table or Tax Rate Schedules, whichever applies	14	
15.	Tax on all taxable income (including capital gain distributions). Enter the smaller of line 13 or line 14 here and on Form 1040, line 40	15	

Need more information or forms? See page 7.

**10.** Net operating loss deduction.

**11.** Alternative minimum tax adjustments from an estate, trust, electing large partnership, or a cooperative.

**12.** Section 1202 exclusion.



Form 6251 should be filled in for a child under age 14 if the child's adjusted gross income from Form 1040, line 34, exceeds the

child's earned income by more than \$5,200.

#### Line 43

#### Foreign Tax Credit

If you paid income tax to a foreign country, you may be able to take this credit. But you must complete and attach **Form 1116** to do so.

**Exception.** You do not have to file Form 1116 to take this credit if **all five** of the following apply.

1. All of your gross foreign-source income is from interest and dividends and all of that income and the foreign tax paid on it is reported to you on Form 1099-INT or Form 1099-DIV (or substitute statement).

**2.** If you have dividend income from shares of stock, you held those shares for at least 16 days.

**3.** You are not filing **Form 4563** or excluding income from sources within Puerto Rico.

(Continued on page 35)

#### Worksheet To See if You Should Fill in Form 6251-Line 41

Keep for Your Records

Before you begin:		$\checkmark$	Be sure you have read the <b>Exception</b> that begins on page 33 to see if you must fill in Form 6251 instead of using this worksheet.		
		$\checkmark$	If you are claiming the foreign tax credit (see the instructions for Form 1040, line 43, above), enter that credit on line 43.		
	Enter the amount from I Are you filing <b>Schedule</b> <b>Yes.</b> Leave line 2 bla	e A?	1040, line 37	1	
3.	Enter the smaller of the	amou	eduction from Form 1040, line 36, and go to line 5	2 3	
5.	Add lines 9 and 26 of S Add lines 1 through 4 al	chedu bove .	le A and enter the total	4	
6.		usehol or qu	d—\$33,750 alifying widow(er)—\$45,000 }	6	
7.		more	than the amount on line 6?		
8.	$\Box No. \qquad Stop You do not find the first operation of the first operation of the first operation of the first operation operat$	rom l		7	
0	• Married filing separa	or qu tely—	alifying widow(er)—\$150,000 }	8	
	<ul><li>☐ No. Enter -0- here ar</li><li>☐ Yes. Subtract line 8 f</li></ul>	nd on From 1	line 10 and go to line 11.		
11.	Add lines 7 and 10 .			10 11	
12.	<ul> <li>Single, married filing jointly, head of household, or qualifying widow(er)—\$175,000</li> <li>Married filing separately—\$87,500</li> <li>Yes. (STOP) Fill in Form 6251 to see if you owe the alternative minimum tax.</li> </ul>				
13.	□ No. Multiply line 11 by 26% (.26)       12.         13. Enter the amount from Form 1040, line 40, minus the total of any tax from Form 4972 and any amount on Form 1040, line 43.       13.				
Nex	t. Is the amount on line	12 ma 51 to	re than the amount on line 13? see if you owe the alternative minimum tax.		

**4.** The total of your foreign taxes is not more than \$300 (not more than \$600 if married filing jointly).

5. All of your foreign taxes were:

• Legally owed and not eligible for a refund and

• Paid to countries that are recognized by the United States and do not support terrorism.

**Note.** If you need more information about these requirements, see the Instructions for Form 1116.

Do you meet all five requirements that begin on page 34?

**Yes.** Enter on line 43 the **smaller** of your total foreign tax or the amount on Form 1040, line 40.

**No.** See Form 1116 to find out if you can take the credit and, if you can, if you have to file Form 1116.

#### Line 44

## Credit for Child and Dependent Care Expenses

You may be able to take this credit if you paid someone to care for your child **under age 13** or your dependent or spouse who could not care for himself or herself. For details, use TeleTax topic 602 (see page 11) or see Form 2441.

#### Line 45

## Credit for the Elderly or the Disabled

You may be able to take this credit if by the end of 2000 (1) you were age 65 or older or (2) you retired on **permanent and total disability** and you had taxable disability income. But you usually **cannot** take the credit if the amount on Form 1040, line 34, is \$17,500 or more (\$20,000 if married filing jointly and only one spouse is eligible for the credit; \$25,000 if married filing jointly and both spouses are eligible; \$12,500 if married filing separately). See **Schedule R** and its instructions for details.

#### Line 46

#### **Education Credits**

If you (or your dependent) paid qualified expenses in 2000 for yourself, your spouse, or your dependent to enroll in or attend an eligible educational institution, you may be able to take an education credit. See **Form 8863** for details. However, you **cannot** take an education credit if **any** of the following apply.

• You are claimed as a dependent on someone's (such as your parent's) 2000 tax return.

• Your filing status is married filing separately.

• The amount on Form 1040, line 34, is \$50,000 or more (\$100,000 or more if married filing jointly).

• You (or your spouse) were a nonresident alien for any part of 2000 unless your filing status is married filing jointly.

### Line 47—Child Tax Credit

#### What Is the Child Tax Credit?

This credit is for people who have a qualifying child as defined in the instructions for line 6c, column (4), on page 20. It is in addition to the credit for child and dependent care expenses on Form 1040, line 44, and the earned income credit on Form 1040, line 60a.



If you only have one or two qualifying children and the amount on Form 1040, line 42, is zero, you cannot take this credit. You also cannot take the additional child tax credit on Form 1040, line 62.

#### Three Steps To Take the Child Tax Credit!

- **Step 1.** Make sure you have a qualifying child for the child tax credit. See the instructions for line 6c, column (4), on page 20.
- **Step 2.** Make sure you checked the box in column (4) of line 6c on Form 1040 for each qualifying child.
- **Step 3.** Answer the questions on this page to see if you may use the worksheet on page 37 to figure your credit or if you must use Pub. 972, Child Tax Credit. If you need Pub. 972, see page 7.

You
Will
Need:



Questions





- **1.** Are you excluding income from Puerto Rico **or** are you filing any of the following forms?
  - Form 2555 or 2555-EZ (relating to foreign earned income)
  - Form 4563 (exclusion of income for residents of American Samoa)

🗌 No. Continue 🍞	You must use Pub. 972 to figure your credit instead of the worksheet on
	page 37.

- **2.** Is the amount on Form 1040, line 34, more than the amount shown below for your filing status?
  - Married filing jointly \$110,000
  - Single, head of household, or qualifying widow(er) \$75,000
  - Married filing separately \$55,000

**3.** Do you have three or more qualifying children for the child tax credit?

🗆 No. STOP	🗌 Yes. Continue 🔪
Use the worksheet	$\checkmark$
on page 37 to figure	
your credit.	

- 4. Are you claiming any of the following credits?
  - Adoption credit, Form 8839 (see the instructions for Form 1040, line 48, on page 38)
  - Mortgage interest credit, Form 8396 (see the instructions for Form 1040, line 49, on page 38)
  - District of Columbia first-time homebuyer credit, Form 8859

<b>No</b> . Use the	Yes.
worksheet on	Pub. 9
page 37 to figure	child
your child tax credit.	the w
	You v
	form(

Yes. You must use Pub. 972 to figure your child tax credit instead of the worksheet on page 37. You will also need the form(s) listed above for any credit(s) you are claiming.

Keep for Your Records

# Child Tax Credit Worksheet—Line 47



**Do not** use this worksheet if you answered "Yes" to question 1, 2, or 4 on page 36. Instead, use Pub. 972.

1.	Number of qualifying children: × \$500. Enter the result.	1
2.	Enter the amount from Form 1040, line 42.	
3.	Add the amounts from Form 1040:         Line 43	
	Line 46 + Enter the total. 3	
1.	Are the amounts on lines 2 and 3 the same? Yes. STOP You cannot take this credit because there is no tax to reduce. However, see the <b>TIP</b> below before completing the rest of your Form 1040.	
	<b>No.</b> Subtract line 3 from line 2.	4
5.	Is the amount on line 1 more than the amount on line 4?          Yes. Enter the amount from line 4.       This is your child tax         See the TIP below.       This is your child tax         No. Enter the amount from line 1.       This is your child tax	5 Enter this amount or Form 1040, line 47.
		1040
	You may be able to take the <b>additional child tax credit</b> on Form 1040, line 62, only if you answered "Yes" on line 4 <b>or</b> line 5 above <b>and</b> the amount on line 1 is \$1,500 or more.	

## Line 48

### **Adoption Credit**

You may be able to take this credit if you paid expenses in 2000 to adopt a child. See **Form 8839** for details.

# Line 49

### **Other Credits**

Include in the total on line 49 any of the following credits and check the appropriate box(es). If box **d** is checked, also enter the form number. To find out if you can take the credit, see the form or publication indicated.

• Mortgage interest credit. If a state or local government gave you a mortgage credit certificate, see Form 8396.

• Credit for prior year minimum tax. If you paid alternative minimum tax in a prior year, see **Form 8801.** 

• Qualified electric vehicle credit. If you placed a new electric vehicle in service in 2000, see **Form 8834.** 

• General business credit. This credit consists of a number of credits that usually apply only to individuals who are partners, shareholders in an S corporation, self-employed, or who have rental property. See Form 3800 or Pub. 334.

• Empowerment zone employment credit. See Form 8844.

• District of Columbia first-time homebuyer credit. See Form 8859.

# Line 50

If you sold fuel produced from a nonconventional source, see Internal Revenue Code section 29 to find out if you can take the **nonconventional source fuel credit.** If you can, attach a schedule showing how you figured the credit. Include the credit in the total on line 50. Enter the amount and "FNS" on the dotted line next to line 50.

# **Other Taxes**

Line 53

### Social Security and Medicare Tax on Tip Income Not Reported to Employer

If you received tips of \$20 or more in any month and you did not report the full amount to your employer, you must pay the social security and Medicare or railroad retirement (RRTA) tax on the unreported tips. You must also pay this tax if your W-2 form(s) shows allocated tips that you are including in your income on Form 1040, line 7.

To figure the tax, use **Form 4137.** To pay the RRTA tax, contact your employer. Your employer will figure and collect the tax.

You may be charged a penalty equal to 50% of the social security and Medicare tax due on tips you received but did not report to your employer.

# Line 54

### Tax on IRAs, Other Retirement Plans, and MSAs

If **any** of the following apply, see **Form 5329** and its instructions to find out if you owe this tax and if you must file Form 5329.

**1.** You received any early distributions from (a) an IRA or other qualified retirement plan, (b) an annuity, or (c) a modified endowment contract entered into after June 20, 1988.

**2.** You made excess contributions to your IRA or MSA.

**3.** You were born before July 1, 1929, and did not take the minimum required distribution from your IRA or other qualified retirement plan.

**Exception.** If **only** item **1** applies to you **and** distribution code 1 is correctly shown in box 7 of your **Form 1099-R**, you do not have to file Form 5329. Instead, multiply the taxable amount of the distribution by 10% (.10) and enter the result on line 54. The taxable amount of the distribution is the part of the distribution you reported on line 15b or line 16b of Form 1040 or on Form 4972. Also, put "No" next to line 54 to indicate that you do not have to file Form 5329. **But** if distribution code 1 is incorrectly shown in box 7, you must file Form 5329.

### Line 55

# Advance Earned Income Credit Payments

Enter the total amount of advance earned income credit (EIC) payments you received. These payments are shown in box 9 of your W-2 form(s).

### Line 56

# Household Employment Taxes

If **any** of the following apply, see **Schedule H** and its instructions to find out if you owe these taxes.

**1.** You paid **any one** household employee (defined below) cash wages of \$1,200 or more in 2000. Cash wages include wages paid by checks, money orders, etc.

**2.** You withheld Federal income tax during 2000 at the request of any household employee.

**3.** You paid **total** cash wages of \$1,000 or more in **any** calendar **quarter** of 1999 or 2000 to household employees.



For item **1**, do not count amounts paid to an employee who was under age 18 at any time in 2000 and was a student.

Household Employee. Any person who does household work is a household employee if you can control what will be done and how it will be done. Household work includes work done in or around your home by babysitters, nannies, health aides, maids, yard workers, and similar domestic workers.

### Line 57

### **Total Tax**

Include in the total on line 57 any of the following taxes. To find out if you owe the tax, see the form or publication indicated. On the dotted line next to line 57, enter the amount of the tax and identify it as indicated.

#### **Recapture of the Following Credits.**

• Investment credit (see Form 4255). Identify as "ICR."

• Low-income housing credit (see **Form 8611**). Identify as "LIHCR."

• Indian employment credit. Identify as "IECR."

**Recapture of Federal Mortgage Subsidy.** If you sold your home in 2000 and it was financed (in whole or in part) from the proceeds of any tax-exempt qualified mortgage bond or you claimed the mortgage interest credit, see **Form 8828.** Identify as "FMSR."

Section 72(m)(5) Excess Benefits Tax (see **Pub. 560**). Identify as "Sec. 72(m)(5)."

Uncollected Social Security and Medicare or RRTA Tax on Tips or Group-Term Life Insurance. This tax should be shown in box 13 of your Form W-2 with codes A and B or M and N. Identify as "UT."

**Golden Parachute Payments.** If you received an excess parachute payment (EPP), you must pay a 20% tax on it. This tax should be shown in box 13 of your W-2 form with code **K.** If you received a **Form 1099-MISC**, the tax is 20% of the EPP shown in box 13. Identify as "EPP."

Tax on Accumulation Distribution of Trusts. Enter the amount from Form 4970 and identify as "ADT."

# **Payments**

# Line 58

### Federal Income Tax Withheld

Add the amounts shown as Federal income tax withheld on your **Forms W-2, W-2G,** and **1099-R.** Enter the total on line 58. The amount withheld should be shown in box 2 of Form W-2 or W-2G, and in box 4 of Form 1099-R. If line 58 includes amounts withheld as shown on Form 1099-R, attach the Form 1099-R to the front of your return.

If you received a 2000 Form 1099 showing Federal income tax withheld on dividends, interest income, unemployment compensation, social security benefits, or other income you received, include the amount withheld in the total on line 58. This should be shown in box 4 of the 1099 form or box 6 of **Form SSA-1099**.

# Line 59 2000 Estimated Tax Payments

Enter any payments you made on your estimated Federal income tax (Form 1040-ES) for 2000. Include any overpayment from your 1999 return that you applied to your 2000 estimated tax. If you and your spouse paid joint estimated tax but are now filing separate income tax returns, either of you can claim all of the amount paid. Or you can each claim part of it. See **Pub. 505** for details on how to report your payments. Be sure to show both social security numbers (SSNs) in the space provided on the separate returns. If you or your spouse paid separate estimated tax but you are now filing a joint return, add the amounts you each paid. Follow these instructions even if your spouse died in 2000 or in 2001 before filing a 2000 return.

#### **Divorced Taxpayers**

If you got divorced in 2000 and you made joint estimated tax payments with your former spouse, put your former spouse's SSN in the space provided on the front of Form 1040. If you were divorced and remarried in 2000, put your present spouse's SSN in the space provided on the front of Form 1040. Also, under the heading "Payments" to the left of line 59, put your former spouse's SSN, followed by "DIV."

### Name Change

If you changed your name because of marriage, divorce, etc., and you made estimated tax payments using your former name, attach a statement to the front of Form 1040. On the statement, explain all the payments you and your spouse made in 2000 and the name(s) and SSN(s) under which you made them.

# Lines 60a and 60b— Earned Income Credit (EIC)

### What Is the EIC?

The EIC is a credit for certain people who work. The credit may give you a refund even if you do not owe any tax.

### To Take the EIC:

- Follow the steps below.
- Complete the worksheet that applies to you or let the IRS figure the credit for you.
- If you have a qualifying child, complete and attach Schedule EIC.

#### You Will Need:





If you take the EIC even though you are not eligible and it is determined that your error is due to reckless or intentional disregard of the EIC rules, you will not be allowed to take the credit for 2 years even if you

are otherwise eligible to do so. If you fraudulently take the EIC, you will not be allowed to take the credit for 10 years. You may also have to pay penalties.

## Step 1 All Filers

1. Is the amount on Form 1040, line 34, less than \$31,152 (or \$10,380 if a child did not live with you in 2000)?

Yes. Continue No. STOP You cannot take the credit.
2. Do you, and your spouse if filing a joint return, have a

social security number that allows you to work (see page 43)?

**Yes**. Continue

You cannot take the credit. Put "No" directly to the right of line 60a.

(STOP)

No. Continue

No.

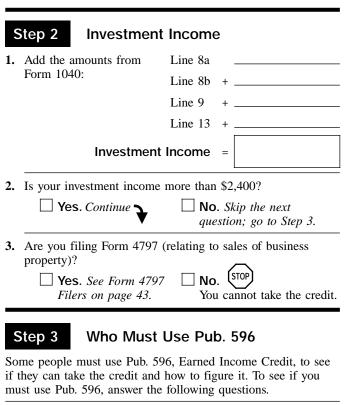
3. Is your filing status married filing separately?

You cannot take the credit.

**4.** Are you filing Form 2555 or 2555-EZ (relating to foreign earned income)?

Yes. (STOP) You cannot take the credit.	No. Continue
---	--------------

- 5. Were you a nonresident alien for any part of 2000?
  - ☐ Yes. See Nonresident ☐ No. Go to Step 2. Aliens on page 43.



STOP

it.

To get

page 7.

Pub. 596, see

🔄 Yes. 🗕

🔛 Yes. 🔶

🔄 Yes. 🗕

page 41.

You must

use Pub. 596

to see if you

can take the

how to figure

credit and

- **1.** Are you filing Schedule E?
- No. Continue Yes. →
  Are you claiming a loss on Form 1040, line 12, 13, or 18?
  No. Continue Yes. →
- **3.** Are you reporting income or a loss from the rental of personal property not used in a trade or business?

🗌 No. Continue 🗅

🗌 No. Continue 🥆

🗌 No. Continue 🗅

on page 41.

- 4. Did you, or your spouse if filing a joint return, receive a distribution from a pension, annuity, or IRA that is not fully taxable?
- 5. Are you reporting income on Form 1040, line 21, from Form 8814 (relating to election to report child's interest and dividends)?
- 6. Did you enter an amount other than zero on Form 1040, line 41?
- No. Continue Yes. → 
  7. Did a child live with you in 2000?
  Yes. Go to Step 4 □ No. Go to Step 5 on

### Continued from page 40

#### Step 4 **Qualifying Child**

#### A qualifying child is a child who is your...

Grandchild

Stepchild

Son

Daughter

Adopted child Foster child (see page 43)

If the child was married, see page 43.



#### was at the end of 2000...

Under age 19

or

Under age 24 and a student (see page 43)

or

Any age and permanently and totally disabled (see page 43)



who...

Lived with you in the United States for more than half of 2000 or, if a foster child, for all of 2000. If the child did not live with you for the required time, see Exception to "Time Lived With You" Condition on page 43.

1. Look at the qualifying child conditions above. Could you, or your spouse if filing a joint return, be a qualifying child of another person in 2000?

> STOP Yes. 🗌 No. Continue 🖣 You cannot take the credit. Put "No" directly to the right of line 60a.

2. Do you have at least one child who meets the above conditions to be your qualifying child?

> Yes. Continue **No.** *Skip the next question;*

go to Step 5, question 2.

born and died in 2000. Skip Step 5; go to Step 6.

- 3. Does the child meet the conditions to be a qualifying child of any other person (other than your spouse if filing a joint return) for 2000?
  - **Yes**. See Qualifying No. This child is your Child of More Than qualifying child. The child One Person on must have a social security number as defined on page page 43. 43 unless the child was
- Step 5 Filers Without a Qualifying Child 1. Look at the qualifying child conditions in Step 4. Could you, or your spouse if filing a joint return, be a qualifying child of another person in 2000? 🗌 No. Continue 🗅 You cannot take the credit. Put "No" directly to the right of line 60a. 2. Can you, or your spouse if filing a joint return, be claimed as a dependent on someone else's 2000 tax return? □ Yes. (STOP **No**. *Continue* You cannot take the credit. 3. Were you, or your spouse if filing a joint return, at least age 25 but under age 65 at the end of 2000? STOP 🗌 Yes. Continue  $\square$ No. You cannot take the credit. Put "No" directly to the right of line 60a. 4. Was your home, and your spouse's if filing a joint return, in the United States for more than half of 2000? Members of the military stationed outside the United States, see page 43 before you answer. STOP Yes. Go to Step 6. No. You cannot take the credit. Put "No" directly to the right of line 60a. Step 6 Modified Adjusted Gross Income **1.** Add the amounts from Line 8b Form 1040: Line 34 Modified Adjusted **Gross Income** 2. If you have: 2 or more qualifying children, is Box A less than \$31,152? 1 qualifying child, is Box A less than \$27,413? No qualifying children, is Box A less than \$10,380? STOP  $\Box$  Yes. Go to Step 7 No. You cannot take the credit. on page 42. (Continued on page 42)


### Continued from page 41

### Step 7

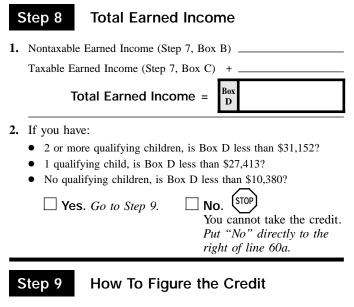
### Nontaxable and Taxable Earned Income

- 1. Add all your nontaxable earned income, including your spouse's if filing a joint return. This includes anything of value (money, goods, or services) that is not taxable that you received from your employer for your work. Types of nontaxable earned income are listed below.
- Salary deferrals, such as a 401(k) plan or the Federal Thrift Savings Plan, shown in box 13 of your W-2 form. See page 43.
- Salary reductions, such as under a cafeteria plan, unless they are included in box 1 of your W-2 form. See page 43.
- Mandatory contributions to a state or local retirement plan.
- Military employee basic housing, subsistence, and combat zone compensation. These amounts are shown in box 13 of your W-2 form with code Q.
- Meals and lodging provided for the convenience of your employer.
- Housing allowances or rental value of a parsonage for clergy members. If filing Schedule SE, see Clergy on this page.
- Excludable dependent care benefits from Form 2441, line 18, employer-provided adoption benefits from Form 8839, line 26, and educational assistance benefits (these benefits may be shown in box 14 of your W-2 form).
- Certain amounts received by Native Americans. See Pub. 596.

**Note.** Nontaxable earned income does not include welfare benefits or workfare payments (see page 43), or qualified foster care payments.



 Yes. Skip Steps 8 and □ No. Go to Step 8.
 9; go to Worksheet B on page 45.



1. Do you want the IRS to figure the credit for you?

<b>Yes</b> . See Credit Figured by the IRS	C	<b>No.</b> Go to Worksheet A on page 44.
below.		

## **Definitions and Special Rules**

(listed in alphabetical order)

Adopted Child. Any child placed with you by an authorized placement agency for legal adoption. An authorized placement agency includes any person authorized by state law to place children for legal adoption. The adoption does not have to be final.

**Church Employees.** Determine how much of the amount on Form 1040, line 7, was also reported on Schedule SE, line 5a. Subtract that amount from the amount on Form 1040, line 7, and enter the result in the first space of Step 7, line 3. Be sure to answer "Yes" on line 4 of Step 7.

**Clergy.** If you are filing Schedule SE and the amount on line 2 of that schedule includes an amount that was also reported on Form 1040, line 7:

- 1. Put "Clergy" directly to the right of line 60a of Form 1040.
- 2. Do not include any housing allowance or rental value of the parsonage as nontaxable earned income in Box B if it is required to be included on Schedule SE, line 2.
- 3. Determine how much of the amount on Form 1040, line 7, was also reported on Schedule SE, line 2.
- 4. Subtract that amount from the amount on Form 1040, line 7. Enter the result in the first space of Step 7, line 3.
- 5. Be sure to answer "Yes" on line 4 of Step 7.

**Credit Figured by the IRS**. To have the IRS figure the credit for you:

- 1. Put "EIC" directly to the right of line 60a of Form 1040.
- 2. Be sure you entered the amount and the type of any nontaxable earned income (Step 7, Box B, on this page) on Form 1040, line 60b.
- If you have a qualifying child, complete and attach Schedule EIC. If your 1997, 1998, or 1999 EIC was reduced or disallowed, see Form 8862, Who Must File, on page 43.

(Continued on page 43)

### Continued from page 42

**Exception to "Time Lived With You" Condition.** A child is considered to have lived with you for all of 2000 if the child was born or died in 2000 and your home was this child's home for the entire time he or she was alive in 2000. Temporary absences, such as for school, vacation, medical care, or detention in a juvenile facility, count as time lived at home. If you were in the military stationed outside the United States, see Members of the Military below.

**Form 4797 Filers.** If the amount on Form 1040, line 13, includes an amount from Form 4797, you must use Pub. 596 to see if you can take the EIC and how to figure it. To get Pub. 596, see page 7. Otherwise, stop; you cannot take the EIC.

**Form 8862**, **Who Must File**. You must file Form 8862 if your 1997, 1998, or 1999 EIC was reduced or disallowed for any reason other than a math or clerical error. But do not file Form 8862 if, after your EIC was reduced or disallowed in an earlier year:

- You filed Form 8862 (or other documents) and your EIC was then allowed and
- Your EIC has not been reduced or disallowed again for any reason other than a math or clerical error.

Also, do not file Form 8862 or take the credit if it was determined that your error was due to reckless or intentional disregard of the EIC rules or fraud.

**Foster Child.** Any child you cared for as your own child **and** who is (1) your brother, sister, stepbrother, or stepsister; (2) a descendant (such as a child, including an adopted child) of your brother, sister, stepbrother, or stepsister; or (3) a child placed with you by an authorized placement agency. For example, if you acted as the parent of your niece or nephew, this child is considered your foster child.

**Grandchild**. Any descendant of your son, daughter, or adopted child. For example, a grandchild includes your great-grandchild, great-great-grandchild, etc.

**Married Child.** A child who was married at the end of 2000 is a qualifying child only if (1) you can claim him or her as your dependent on Form 1040, line 6c, or (2) this child's other parent claims him or her as a dependent under the rules in Pub. 501 for children of divorced or separated parents.

**Members of the Military.** If you were on extended active duty outside the United States, your home is considered to be in the United States during that duty period. Extended active duty is military duty ordered for an indefinite period or for a period of more than 90 days. Once you begin serving extended active duty, you are considered to be on extended active duty even if you serve fewer than 90 days.

**Nonresident Aliens.** If your filing status is married filing jointly, go to Step 2 on page 40. Otherwise, stop; you cannot take the EIC.

**Permanently and Totally Disabled Child.** A child who cannot engage in any substantial gainful activity because of a physical or mental condition and a doctor has determined that this condition:

- Has lasted or can be expected to last continuously for at least a year or
- Can lead to death.

**Qualifying Child of More Than One Person.** If the child meets the conditions to be a qualifying child of more than one person, only the person who had the **highest** modified AGI (adjusted gross income) for 2000 may treat that child as a qualifying child. The other person(s) cannot take the EIC for people who do not have a qualifying child. If the other person is your spouse and you are filing a joint return, this rule does not apply. If you have the highest modified AGI, this child is your qualifying child. The child must have a social security number as defined on this page unless the child was born and died in 2000. Skip Step 5; go to Step 6 on page 41. If you do not have the highest modified AGI, stop; you cannot take the EIC. Put "No" directly to the right of line 60a.

Modified AGI is the total of the amounts on Form 1040, lines 8b and 34, increased by:

- Any loss claimed on Form 1040, line 13,
- Any loss from the rental of personal property not used in a trade or business,
- 75% of any losses on Form 1040, lines 12 and 18,
- Certain nontaxable distributions from a pension, annuity, or IRA (see Pub. 596), and
- Certain amounts reported on Schedule E (see Pub. 596).

**Example.** You and your 5-year-old daughter moved in with your mother in April 2000. You are not a qualifying child of your mother. Your daughter meets the conditions to be a qualifying child for both you and your mother. Your modified AGI for 2000 was \$8,000 and your mother's was \$14,000. Because your mother's modified AGI was higher, your daughter is your mother's qualifying child. You **cannot** take any EIC, even if your mother does not claim the credit. You would put "No" directly to the right of line 60a.

**Salary Deferrals.** Contributions from your pay to certain retirement plans, such as a 401(k) plan or the Federal Thrift Savings Plan, shown in box 13 of your W-2 form. The "Deferred compensation" box in box 15 of your W-2 form should be checked.

**Salary Reductions.** Amounts you could have been paid but chose instead to have your employer contribute to certain benefit plans, such as a cafeteria plan. A cafeteria plan is a plan that allows you to choose to receive either cash or certain benefits that are not taxed (such as accident and health insurance).

**Social Security Number (SSN).** For purposes of taking the EIC, an SSN is a number issued by the Social Security Administration to a U.S. citizen or to a person who has permission from the Immigration and Naturalization Service to work in the United States. It does not include an SSN issued only to allow a person to apply for or receive Federally funded benefits. If your social security card, or your spouse's if filing a joint return, says "Not valid for employment," you cannot take the EIC.

To find out how to get an SSN, see page 19. If you will not have an SSN by April 16, 2001, see What if You Cannot File on Time? on page 15.

Student. A child who during any 5 months of 2000:

- Was enrolled as a full-time student at a school or
- Took a full-time, on-farm training course given by a school or a state, county, or local government agency.

A **school** includes technical, trade, and mechanical schools. It does not include on-the-job training courses, correspondence schools, or night schools.

Welfare Benefits, Effect of Credit on. Any refund you receive as a result of taking the EIC will not be used to determine if you are eligible for the following programs, or how much you can receive from them.

- Temporary Assistance for Needy Families (TANF).
- Medicaid and supplemental security income (SSI).
- Food stamps and low-income housing.

**Workfare Payments.** Cash payments certain people receive from a state or local agency that administers public assistance programs funded under the Federal Temporary Assistance for Needy Families (TANF) program in return for certain work activities such as:

- Work experience activities (including work associated with remodeling or repairing publicly assisted housing) if sufficient private sector employment is not available or
- Community service program activities.

Norksheet $A_{-}$	Earned Income Credit (EIC)—Lines 60a and 60b Keep for Your Record
Before you begi	T: √ Be sure you are using the correct worksheet. Do not use this worksheet if you were self-employed, or you are filing Schedule SE because you had church employee income, or you are filing Schedule C or C-EZ as a statutory employee. Instead, use Worksheet B on page 45.
Part 1 All Filers Using Worksheet A	<ol> <li>Enter your total earned income from Step 8, Box D, on page 42.</li> <li>Look up the amount on line 1 above in the EIC Table on pages 47–49 to find the credit. Enter the credit here.</li> <li>If line 2 is zero, TOP You cannot take the credit. <i>Put "No" directly to the right of line 60a.</i></li> <li>Enter your modified adjusted gross income from Step 6, Box A, on page 41.</li> <li>Are the amounts on lines 3 and 1 the same?</li> <li>Yes. Skip line 5; enter the amount from line 2 on line 6.</li> <li>No. Go to line 5.</li> </ol>
Part 2 Filers Who Answered "No" on Line 4	<ul> <li>5. Is the amount on line 3 less than:</li> <li>\$5,800 if you do not have a qualifying child or</li> <li>\$12,700 if you have one or more qualifying children?</li> <li>Yes. Leave line 5 blank; enter the amount from line 2 on line 6.</li> <li>No. Look up the amount on line 3 in the EIC Table on pages 47–49 to find the credit. Enter the credit here. Look at the amounts on lines 5 and 2. Then, enter the smaller amount on line 6.</li> </ul>
Part 3 Your Earned Income Credit	<ul> <li>6. This is your earned income credit.</li> <li><i>Reminder</i></li></ul>
	If your 1997, 1998, or 1999 EIC was reduced or disallowed, see page 43 to find out if you must file Form 8862 to take the credit for 2000.

# Worksheet **B**—Earned Income Credit (EIC)—Lines 60a and 60b

Keep for Your Records

### Use this worksheet if you were self-employed, or you are filing Schedule SE because you had church employee income, or you are filing Schedule C or C-EZ as a statutory employee.

Complete the parts below (Parts 1 through 3) that apply to you. Then, continue to Part 4.  $\checkmark$ 

If you are married filing a joint return, include your spouse's amounts, if any, with yours to figure the  $\checkmark$ amounts to enter in Parts 1 through 3.

	1. Esten the survey from Cabable CE Casting A line 2 and			
Part 1	<ol> <li>Enter the amount from Schedule SE, Section A, line 3, or Section B, line 3, whichever applies.</li> </ol>		1a	
Self-Employed	<b>b.</b> Enter any amount from Schedule SE, Section B, line 4b, and line 5a.	+	1b	
and People With Church	c. Add lines 1a and 1b.	=	1c	
Employee Income Filing	<b>d.</b> Enter the amount from Schedule SE, Section A, line 6, or Section B, line 13, whichever applies.	_	1d	
Schedule SE	e. Subtract line 1d from 1c.	=	1e	
Part 2	2. Do not include on these lines any statutory employee income or any amount self-employment tax as the result of the filing and approval of Form 4029 or			
Self-Employed NOT Filing	a. Enter any net farm profit from Schedule F, line 36, and from farm partnerships, Schedule K-1 (Form 1065), line 15a.		2a	
Schedule SE For example, your	<b>b.</b> Enter any net profit from Schedule C, line 31; Schedule C-EZ, line 3; Schedule K-1 (Form 1065), line 15a (other than farming); and Schedule K-1 (Form 1065-B), box 9.	+	2b	
net earnings from self-employment were less than \$400.	c. Add lines 2a and 2b.	=	2c	
Part 3 Statutory Employees Filing Schedule C or C-EZ	<b>3.</b> Enter the amount from Schedule C, line 1, or Schedule C-EZ, line 1, that you are filing as a statutory employee.		3	
Part 4	<b>4a.</b> Add lines 1e, 2c, and 3.		4a	
All Filers Using Worksheet B	<b>b.</b> Enter your nontaxable earned income from Step 7, Box B, on page 42.	+	4b	
Note. If line 4d	c. Enter your taxable earned income from Step 7, Box C, on page 42.	+	4c	
includes income on which you should have paid self-	d. Add lines 4a, 4b, and 4c. This is your total earned income.	=	4d	
employment tax but did not, we may reduce your credit by the amount of self-employment tax not paid.	<ul> <li>5. If you have:</li> <li>2 or more qualifying children, is line 4d less than \$31,152?</li> <li>1 qualifying child, is line 4d less than \$27,413?</li> <li>No qualifying children, is line 4d less than \$10,380?</li> </ul>	. (*		
	<ul> <li>Yes. If you want the IRS to figure your credit, see page 42. If you want to the credit yourself, enter the amount from line 4d on line 6 (page 46</li> <li>No. STOP You cannot take the credit. Put "No" directly to the right of line 60a.</li> </ul>			ntinued on page 46)

(Continued on page 46)

# Worksheet **B**\_Continued from page 45

Part 5 All Filers Using Worksheet B	<ul> <li>6. Enter your total earned income from Part 4, line 4d, on page 45.</li> <li>7. Look up the amount on line 6 above in the EIC Table on pages 47–49 to find the credit. Enter the credit here.</li> <li>If line 7 is zero, yow You cannot take the credit. Put "No" directly to the right of line 60a.</li> <li>8. Enter your modified adjusted gross income from step 6, Box A, on page 41.</li> <li>9. Are the amounts on lines 8 and 6 the same?</li> <li>Yes. Skip line 10; enter the amount from line 7 on line 11.</li> <li>No. Go to line 10.</li> <li>10. Is the amount on line 8 less than:</li> <li>\$55,800 if you do not have a qualifying child or</li> <li>\$12,700 if you have one or more qualifying child or</li> <li>\$12,700 if you have one or more qualifying child re?</li> <li>Yes. Leave line 10 blank; enter the amount from line 7 on line 11.</li> <li>No. Look up the amount on line 8 in the EIC Table on pages 47–49 to find the credit. Enter the credit here. Look at the amount on line 8 10 and 7. Then, enter the smaller amount on line 11.</li> </ul>
Part 6 Your Earned Income Credit	<ul> <li>11. This is your earned income credit.</li> <li><i>Reminder</i>—</li> <li>✓ Be sure you entered the amount and the type of any nontaxable earned income (Step 7, Box B, on page 42) on Form 1040, line 60b.</li> <li>✓ If you have a qualifying child, complete and attach Schedule EIC.</li> <li>If your 1997, 1998, or 1999 EIC was reduced or disallowed, see page 43 to find out if you must file Form 8862 to take the credit for 2000.</li> </ul>

# 2000 Earned Income Credit (EIC) Table



# This is **not** a tax table.

1. To find your credit, read down the "At least - But less than" columns and find the line that includes the amount you were told to look up from your EIC Worksheet.

2. Then, read across to the column that includes the number of qualifying children you have. Enter the credit from that column on your EIC Worksheet.

**Example.** If you have one qualifying child and the amount you are looking up from your EIC Worksheet is \$4,875, you would enter \$1,658.

If the a		And you have—							
up from worksh		No children	One child	Two children					
At least	But less than	Your	credit i	s—					
4,800 4,850 4,900 4,950	4,850 4,900 4,950 5,000	353/	1,658 1,675	1,930 1,950 1,970 1,990					

If the are you are up from worksh	looking h the	And No children	you ha One child	<b>ve—</b> Two children	up from	looking h the	And No children	you ha	Two	up fron	looking	And No childrer	l you ha	Two	up from	looking the	And No childrei	l you ha	Two children
At least	But less than	Your	credit i	s—	At least	But less than	Your	credit	is—	At least	But less than	You	r credit	is—	At least	But less than	You	r credit	is—
\$1 50 100 150	150	6 10	\$9 26 43 60	\$10 30 50 70	2,200 2,250 2,300 2,350	2,250 2,300 2,350 2,400	174 178	757 774 791 808	890 910 930 950	4,400 4,450 4,500 4,550	4,500 4,550	342 346	1,522 1,539	1,770 1,790 1,810 1,830	6,600 6,650 6,700 6,750	6,700 6,750	283 280	2,253 2,270 2,287 2,304	2,670 2,690
200 250 300 350	300 350	21 25	77 94 111 128	90 110 130 150	2,400 2,450 2,500 2,550	2,450 2,500 2,550 2,600	189 193		970 990 1,010 1,030	4,600 4,650 4,700 4,750	4,700 4,750	353 353	1,590 1,607	1,850 1,870 1,890 1,910	6,800 6,850 6,900 6,950	6,900 6,950	268 264	2,321 2,338 2,353 2,353	2,750 2,770
400 450 500 550	500 550	36 40	145 162 179 196	170 190 210 230	2,600 2,650 2,700 2,750	2,650 2,700 2,750 2,800	205 208	910 927	1,050 1,070 1,090 1,110	4,800 4,850 4,900 4,950	4,900 4,950	353 353	1,658 1,675	1,930 1,950 1,970 1,990	7,000 7,050 7,100 7,150	7,100 7,150	253 249	2,353 2,353 2,353 2,353 2,353	2,830 2,850
600 650 700 750	700 750	52 55	213 230 247 264	250 270 290 310	2,800 2,850 2,900 2,950	2,850 2,900 2,950 3,000	220 224	978 995	1,130 1,150 1,170 1,190	5,000 5,050 5,100 5,150	5,100 5,150	353 353	1,726 1,743	2,010 2,030 2,050 2,070	7,200 7,250 7,300 7,350	7,300 7,350	238 234	2,353 2,353 2,353 2,353 2,353	2,910 2,930
800 850 900 950	900 950	67 71	281 298 315 332	330 350 370 390	3,000 3,050 3,100 3,150	3,100 3,150	235 239	1,046 1,063	1,210 1,230 1,250 1,270	5,200 5,250 5,300 5,350	5,300 5,350	353 353	1,794 1,811	2,090 2,110 2,130 2,150	7,400 7,450 7,500 7,550	7,500 7,550	222 218	2,353 2,353 2,353 2,353 2,353	2,990 3,010
1,000 1,050 1,100 1,150	1,150	82 86	349 366 383 400	410 430 450 470	3,200 3,250 3,300 3,350	3,300 3,350	251 254	1,114 1,131	1,290 1,310 1,330 1,350	5,400 5,450 5,500 5,550	5,500 5,550	353 353	1,862 1,879	2,170 2,190 2,210 2,230	7,600 7,650 7,700 7,750	7,700 7,750	207 203	2,353 2,353 2,353 2,353 2,353	3,070 3,090
1,200 1,250 1,300 1,350	1,300 1,350	98	417 434 451 468	490 510 530 550	3,400 3,450 3,500 3,550	3,550	266 270	1,182 1,199	1,390	5,600 5,650 5,700 5,750	5,700 5,750	353 353	1,930 1,947	2,250 2,270 2,290 2,310	7,800 7,850 7,900 7,950	7,900 7,950	192 188	2,353 2,353 2,353 2,353 2,353	3,150 3,170
1,400 1,450 1,500 1,550	1,500 1,550	109 113 117 120	485 502 519 536	570 590 610 630	3,600 3,650 3,700 3,750	3,700 3,750	281 285	1,250 1,267	1,450 1,470 1,490 1,510	5,800 5,850 5,900 5,950	5,900 5,950	345 341	1,998 2,015	2,330 2,350 2,370 2,390	8,000 8,050 8,100 8,150	8,100	176 173	2,353 2,353 2,353 2,353 2,353	3,230 3,250
1,600 1,650 1,700 1,750	1,700 1,750	124 128 132 136	553 570 587 604	650 670 690 710	3,800 3,850 3,900 3,950	3,900 3,950	296 300	1,318 1,335	1,530 1,550 1,570 1,590	6,000 6,050 6,100 6,150	6,100 6,150	329 326	2,066 2,083	2,410 2,430 2,450 2,470	8,200 8,250 8,300 8,350	8,300 8,350	161 157	2,353 2,353 2,353 2,353 2,353	3,310 3,330
1,800 1,850 1,900 1,950	1,900 1,950	140 143 147 151	621 638 655 672	730 750 770 790	4,000 4,050 4,100 4,150	4,100 4,150	312 316	1,386 1,403	1,610 1,630 1,650 1,670	6,200 6,250 6,300 6,350	6,300 6,350	314 310	2,134 2,151	2,490 2,510 2,530 2,550	8,400 8,450 8,500 8,550	8,500 8,550	146 142	2,353 2,353 2,353 2,353 2,353	3,390 3,410
2,000 2,050 2,100 2,150	2,100 2,150	155 159 163 166	689 706 723 740	810 830 850 870	4,200 4,250 4,300 4,350	4,300 4,350	327 331	1,454 1,471	1,690 1,710 1,730 1,750	6,400 6,450 6,500 6,550	6,500 6,550	299 295	2,202 2,219	2,570 2,590 2,610 2,630	8,600 8,650 8,700 8,750	8,700 8,750	130 127	2,353 2,353 2,353 2,353 2,353	3,470 3,490

(Continued on page 48)

Need more information or forms? See page 7.

2000 E	Earned	Income	Credit	(EIC) T	able (	Contin	ued	(	Cautio	<b>n</b> . This	is <b>nc</b>	otat	ax tak	ole.)				
If the an you are up from workshe	looking the	And you ha	Two children	If the am you are l up from t workshee	ooking the	And y No children	ou ha One child	ve— Two children	If the an you are up from worksh	looking the	And No children	you ha	Two children	If the ar you are up from worksh	looking the	And No children	you ha One child	ve— Two children
	But less than	Your credit	is—		But less than	Your	credit	is—	At least	But less than	Your	credit	is—	At least	But less than	Your	credit	is—
8,800 8,850 8,900 8,950	8,900	) 119 2,353 ) 115 2,353 ) 111 2,353 ) 107 2,353	3,550 3,570	13,850 13,900 13,950 14,000	13,900 13,950 14,000 14,050	0 2 0 2	2,155 2,147	3,638 3,628 3,617 3,607	16,650 16,700 16,750 16,800	16,700 16,750 16,800 16,850	0 0	1,708 1,700	3,049 3,038 3,028 3,017	19,450 19,500 19,550 19,600	19,500 19,550 19,600 19,650	0 0	1,261 1,253	2,459 2,449 2,438 2,427
9,000 9,050 9,100 9,150	9,050 9,100 9,150 9,200	96 2,353	3,630 3,650	14,050 14,100 14,150 14,200	14,100 14,150 14,200 14,250	0 2 2	2,123 2,115	3,596 3,586 3,575 3,565	16,850 16,900 16,950 17,000	16,900 16,950 17,000 17,050	0 0	1,676 1,668	3,007 2,996 2,986 2,975	19,650 19,700 19,750 19,800	19,700 19,750 19,800 19,850	0 0	1,229 1,221	2,417 2,406 2,396 2,385
9,200 9,250 9,300 9,350	9,250 9,300 9,350 9,400	85 2,353 81 2,353	3,710 3,730	14,250 14,300 14,350 14,400	14,300 14,350 14,400 14,450	0 2 0 2	2,092 2,084	3,554 3,544 3,533 3,523	17,050 17,100 17,150 17,200	17,100 17,150 17,200 17,250	0 0	1,644 1,636	2,965 2,954 2,943 2,933	19,850 19,900 19,950 20,000	19,900 19,950 20,000 20,050	0 0	1,197 1,189	2,375 2,364 2,354 2,343
9,400 9,450 9,500 9,550	9,450 9,500 9,550 9,600	69 2,353 65 2,353	3,790 3,810	14,450 14,500 14,550 14,600	14,500 14,550 14,600 14,650	0 2 0 2	2,060 2,052	3,512 3,502 3,491 3,480	17,250 17,300 17,350 17,400	17,300 17,350 17,400 17,450	0 0			20,050 20,100 20,150 20,200	20,100 20,150 20,200 20,250	0 0	1,165	2,333 2,322 2,312 2,301
9,600 9,650 9,700 9,750	9,650 9,700 9,750 9,800	54 2,353 50 2,353 46 2,353	3,870 3,888 3,888	14,650 14,700 14,750 14,800	14,700 14,750 14,800 14,850	0 2 0 2 0 2	2,028 2,020 2,012	3,470 3,459 3,449 3,438	17,450 17,500 17,550 17,600	17,500 17,550 17,600 17,650	0 0 0	1,580 1,572 1,564	2,880 2,870 2,859 2,849	20,250 20,300 20,350 20,400	20,300 20,350 20,400 20,450	0 0 0	1,133 1,125 1,117	2,291 2,280 2,270 2,259
9,800 9,850 9,900 9,950	9,850 9,900 9,950 10,000	39 2,353 35 2,353	3,888 3,888	14,850 14,900 14,950 15,000	14,900 14,950 15,000 15,050	0 1 0 1	,996 ,988	3,428 3,417 3,407 3,396	17,650 17,700 17,750 17,800	17,700 17,750 17,800 17,850	0 0	1,548 1,540	2,838 2,828 2,817 2,807	20,450 20,500 20,550 20,600	20,500 20,550 20,600 20,650	0 0	1,101 1,093	2,248 2,238 2,227 2,217
10,000 10,050 10,100 10,150	10,050 10,100 10,150 10,200	23 2,353 20 2,353	3,888 3,888	15,050 15,100 15,150 15,200	15,100 15,150 15,200 15,250	0 1 0 1	,964 ,956	3,386 3,375 3,365 3,354	17,850 17,900 17,950 18,000	17,900 17,950 18,000 18,050	0 0	1,516 1,508	2,796 2,786 2,775 2,764	20,650 20,700 20,750 20,800	20,700 20,750 20,800 20,850	0 0	1,069 1,061	2,206 2,196 2,185 2,175
10,200 10,250 10,300 10,350	10,250 10,300 10,350 10,400	8 2,353 4 2,353	3,888	15,250 15,300 15,350 15,400	15,300 15,350 15,400 15,450	0 1 0 1	,932 ,924	3,344 3,333 3,323 3,312	18,050 18,100 18,150 18,200	18,100 18,150 18,200 18,250	0 0	1,484 1,476	2,754 2,743 2,733 2,722	20,850 20,900 20,950 21,000	20,900 20,950 21,000 21,050	0 0	1,037 1,029	2,164 2,154 2,143 2,133
10,400 12,700 12,750 12,800	12,700 12,750 12,800 12,850	0 2,347 0 2,339	3,881 3,870	15,450 15,500 15,550 15,600	15,500 15,550 15,600 15,650	0 1 0 1	,900 ,892	3,301 3,291 3,280 3,270	18,250 18,300 18,350 18,400	18,300 18,350 18,400 18,450	0 0	1,452 1,444	2,701 2,691	21,050 21,100 21,150 21,200	21,100 21,150 21,200 21,250	0 0	1,005 997	2,122 2,112 2,101 2,091
12,850 12,900 12,950 13,000	12,900 12,950 13,000 13,050	0 2,315 0 2,307	3,839 3,828	15,650 15,700 15,750 15,800	15,700 15,750 15,800 15,850	0 1 0 1	,868 ,860	3,259 3,249 3,238 3,228	18,450 18,500 18,550 18,600	18,500 18,550 18,600 18,650	0 0	1,420 1,412	2,649	21,250 21,300 21,350 21,400	21,300 21,350 21,400 21,450	0 0	973 965	2,080 2,069 2,059 2,048
13,050 13,100 13,150 13,200	13,100 13,150 13,200 13,250	0 2,283 0 2,275	3,796 3,786	15,850 15,900 15,950 16,000	15,900 15,950 16,000 16,050	0 1 0 1	,836 ,828	3,217 3,207 3,196 3,186	18,650 18,700 18,750 18,800	18,700 18,750 18,800 18,850	0 0	1,388 1,380	2,606	21,450 21,500 21,550 21,600	21,500 21,550 21,600 21,650	0 0	941 933	2,038 2,027 2,017 2,006
13,250 13,300 13,350 13,400	13,300 13,350 13,400 13,450	0 2,251 0 2,243 0 2,235	3,754 3,744 3,733	16,050 16,100 16,150 16,200	16,100 16,150 16,200 16,250	0 1 0 1 0 1	,804 ,796 ,788	3,175 3,165 3,154 3,144	18,850 18,900 18,950 19,000	18,900 18,950 19,000 19,050	0 0 0	1,356 1,348 1,340	2,554	21,650 21,700 21,750 21,800	21,700 21,750 21,800 21,850	0 0 0	909 901 893	1,996 1,985 1,975 1,964
13,450 13,500 13,550 13,600	13,500 13,550 13,600 13,650	0 2,219 0 2,211 0 2,203	3,712 3,702 3,691	16,250 16,300 16,350 16,400	16,300 16,350 16,400 16,450	0 1 0 1 0 1	,772 ,764 ,756	3,122 3,112 3,101	19,050 19,100 19,150 19,200	19,100 19,150 19,200 19,250	0 0 0	1,324 1,316 1,309	2,522 2,512	21,850 21,900 21,950 22,000	21,900 21,950 22,000 22,050	0 0 0	877 869 861	1,954 1,943 1,933 1,922
13,650 13,700 13,750 13,800	13,700 13,750 13,800 13,850	0 2,187 0 2,179 0 2,171	3,670 3,659 3,649	16,600	16,500 16,550 16,600 16,650	0 1 0 1 0 1	,740 ,732 ,724	3,070 3,059	19,250 19,300 19,350 19,400	19,300 19,350 19,400 19,450	0 0 0	1,293 1,285 1,277	2,480 2,470	22,050 22,100 22,150 22,200	22,100 22,150 22,200 22,250	0 0 0	845 837 829	1,912 1,901 1,890 1,880

\*If the amount you are looking up from the worksheet is at least \$10,350 but less than \$10,380, your credit is \$1. Otherwise, you cannot take the credit. (Continued on page 49)

Need more information or forms? See page 7.

2000	Earned	Inco	me (	Credit	(EIC)	Table	Contin	ued	(	Cautio	<b>n</b> . This	is <b>no</b>	t a ta	ax tab	ole.)				
	looking		you ha	ave—	If the an you are	looking	Í	ou hav		If the ar you are	nount looking	And	you ha		If the ar you are	looking	And	you hav	/e— 
up from worksh		No children	One child	Two children	up from workshe		No children	One child	Two children	up from workshe		No children	One child	Two children	up from worksh		No children	One child	Two children
At least	But less than	Your	credit	is—	At least	But less than	Your	credit	is—	At least	But less than	Your	credit i	s—	At least	But less than	Your	credit	is—
22,250 22,300	22,300 22,350			1,869 1,859	24,650 24,700	•			1,364 1,353		27,100 27,150	0 0	54 46	859 848	29,450	29,500 29,550	0 0	0 0	353 343
22,350	22,400	0	805	1,848	24,750	24,800		422	1,343	27,150	27,200 27,250	0	38 30	837 827	29,550 29,600	29,600	0 0	0 0	332 321
22,400				1,838	24,800		-		1,332		27,250	0	22			,	-		
22,450 22,500	22,500 22,550	0	781	1,817	24,850 24,900	24,950	0	398	1,322 1,311	27,300	27,350	0	14	816 806	29,650 29,700	29,700 29,750	0 0	0 0	311 300
22,550 22,600	22,600 22,650			1,806 1,796	24,950 25,000	•	0 0		1,301 1,290		27,400 27,450	0 0	6 **	795 785	29,750 29,800	•	0 0	0 0	290 279
22,650	22,700			1,785	25,050	25,100	0		1,280		27,500	0	0	774	29,850	29,900	0	0	269
22,700 22,750	22,750 22,800		749 741	1,775 1,764	25,100 25,150	25,150 25,200	0 0	366 358	1,269 1,259	27,550	27,550 27,600	0 0	0 0	764 753	29,900 29,950	•	0 0	0 0	258 248
22,800	22,850	0	733	1,754	25,200	25,250	0	350	1,248	27,600	27,650	0	0	743	30,000	•	0	0	237
22,850 22,900	22,900 22,950			1,743 1,733	25,250 25,300	25,300 25,350	0 0		1,238 1,227	1	27,700 27,750	0 0	0 0	732 722	30,050 30,100	•	0 0	0 0	227 216
22,950 23,000	23,000 23,050	0	709	1,722 1,711	25,350 25,400	25,400	0	326		27,750	27,800 27,850	0	0	711 701	30,150	30,200	0	0	206
23,000	23,100			1,701	25,450	25,500	0		1,195	-	27,900	0	0	690	30,200	-	0	0	195
23,100	23,150	0	685	1,690	25,500	25,550	0	302	1,185	27,900	27,950	0	0	680	30,250 30,300	30,350	0 0	0 0	185 174
23,150 23,200	23,200 23,250			1,680 1,669	25,550 25,600	25,600 25,650	0 0		1,174 1,164	27,950 28,000	•	0 0	0 0	669 658	30,350 30,400	•	0 0	0 0	164 153
23,250	23,300			1,659	25,650	25,700	0		1,153		28,100	0	0	648	30,450	•	0	0	142
23,300 23,350	23,350 23,400	0	645	1,648 1,638	25,700 25,750	25,750 25,800	0 0	262	1,143 1,132	28,150	•	0 0	0 0	637 627	30,500 30,550	•	0 0	0 0	132 121
23,400	23,450		637	1,627	25,800	25,850	0	254	1,122		28,250	0	0	616	30,600	•	0	0	111
23,450 23,500	23,500 23,550			1,617 1,606	25,850 25,900	25,900 25,950	0 0		1,111 1,101	28,250 28,300	28,300 28,350	0 0	0 0	606 595	30,650 30,700	•	0 0	0 0	100 90
23,550 23,600	23,600 23,650			1,596 1,585	25,950 26,000	26,000 26,050	0 0	230 222	1,090 1,080	28,350 28,400		0 0	0 0	585 574	30,750 30,800		0 0	0 0	79 69
23,650	23,700			1,575	26,050	26,100	0	214	1,069	28,450	28,500	0	0	564	30,850	30,900	0	0	58
23,700 23,750	23,750 23,800	0		1,564 1,553	26,100 26,150	26,150 26,200	0 0		1,059 1,048	28,500 28,550		0 0	0 0	553 543	30,900 30,950		0 0	0 0	48 37
23,800	23,850			1,543	26,200	26,250	0	190		28,600		Ő	0	532		31,050	Ő	Ő	27
23,850 23,900	23,900 23,950			1,532 1,522	26,250 26,300	26,300 26,350	0 0	182 174	1,027 1,016		28,700 28,750	0 0	0 0	522 511		31,100 31,150	0 0	0 0	16 6
23,950	24,000	0	549	1,511	26,350	26,400	0	166	1,006	28,750	28,800	0	0	500	31,150	31,152	0	0	1
24,000	24,050			1,501	26,400	-		158	995		28,850	0	0	490	31,152	or more	0	0	0
24,050 24,100	24,100 24,150			1,490 1,480	26,450 26,500	26,500 26,550	0 0	150 142	985 974	28,900	28,900 28,950	0 0	0 0	479 469					
24,150 24,200	24,200 24,250			1,469 1,459	26,550 26,600		0 0	134 126	964 953		29,000 29,050	0 0	0 0	458 448					
24,250	24,300			1,448	26,650	26,700	0	118	943		29,100	0	0	437					
24,300 24,350	24,350 24,400	0	494	1,438 1,427	26,750	26,750 26,800	0 0	110 102	932 922		29,150 29,200	0 0	0 0	427 416					
24,330	24,450			1,417	26,800		0	94	911		29,250	Ő	Ő	406					
24,450	24,500			1,406		26,900	0 0	86 78	901 890		29,300 29,350	0 0	0 0	395 385					
24,500 24,550	24,550 24,600	0	454	1,396 1,385	26,950	26,950 27,000	0	70	880	29,350	29,400	0	0	374					
24,600	24,650	0	446	1,374	27,000	27,050	0	62	869	29,400	29,450	0	0	364					

\*\*If the amount you are looking up from the worksheet is at least \$27,400 but less than \$27,413, your credit is \$1. Otherwise, you cannot take the credit.

# Line 61

### **Excess Social Security and RRTA Tax Withheld**

If you, or your spouse if filing a joint return, had more than one employer for 2000 and total wages of more than \$76,200, too much social security tax may have been withheld. You can take a credit on this line for the amount withheld in excess of \$4,724.40. But if any one employer withheld more than \$4,724.40, you must ask that employer to refund the excess to you. You cannot claim it on your return. Figure this amount separately for you and your spouse.

If you had more than one railroad employer for 2000 and your total compensation was over \$56,700, too much railroad retirement (RRTA) tax may have been withheld.

For more details, see Pub. 505.

# Line 62

# Additional Child Tax Credit

### What Is the Additional Child Tax Credit?

This credit is for certain people who have three or more qualifying children as defined in the instructions for line 6c, column (4), on page 20. The additional child tax credit may give you a refund even if you do not owe any tax.

#### Two Steps To Take the Additional Child Tax Credit!

Step 1. Be sure you figured the amount, if any, of your child tax credit. See the instructions for line 47 that begin on page 36.

Step 2. Read the TIP at the end of your Child Tax Credit Worksheet. Use Form 8812 to see if you can take the additional child tax credit only if you meet the two conditions given in that TIP.

## Line 63

### Amount Paid With Request for Extension To File

If you either filed Form 4868 or used direct debit or your credit card to get an automatic extension of time to file Form 1040, enter any amount you paid with that form or by direct debit or credit card. If you paid by credit card, do not include on line 63 the convenience fee you were charged. Also, include any amounts paid with Form 2688 or 2350.

# Line 64

### Other Payments

Check the box(es) on line 64 to report any credit from Form 2439 or 4136.

# Refund

# Line 66

## **Amount Overpaid**

If line 66 is under \$1, we will send a refund only on written request.

If you want to check the status of your refund, please wait at least 4 weeks from the date you filed your return to do so. See page 11 for details.



If the amount you overpaid is large, you may want to decrease the amount of income tax withheld from your pay. See Income

Tax Withholding and Estimated Tax Payments for 2001 on page 53.

### **Refund Offset**

If you owe past-due Federal tax, state income tax, child support, spousal support, or certain Federal nontax debts, such as student loans, all or part of the overpayment on line 66 may be used (offset) to pay the past-due amount. Offsets for Federal taxes are made by the IRS. All other offsets are made by the Treasury Department's Financial Management Service (FMS). You will receive a notice from FMS showing the amount of the offset and the agency receiving it. To find out if you may have an offset or if you have any questions about it, contact the agency(ies) you owe the debt to.

### **Injured Spouse Claim**

If you file a joint return and your spouse has not paid past-due Federal tax, state income tax, child support, spousal support, or a Federal nontax debt, such as a student loan, part or all of the overpayment on line 66 may be used (offset) to pay the past-due amount. But your part of the overpayment may be refunded to you after the offset occurs if certain conditions apply and you complete Form 8379. For details, use TeleTax topic 203 (see page 11) or see Form 8379.

# Lines 67b Through 67d

### Direct Deposit of Refund

Complete lines 67b through 67d if you want us to directly deposit the amount shown on line 67a into your account at a bank or other financial institution (such as a mutual fund, brokerage firm, or credit union) instead of sending you a check.

### Why Use Direct Deposit?

• You get your refund fast—even faster if you *e-file!* 

• Payment is more secure—there is no check to get lost.

• More convenient. No trip to the bank to deposit your check.

 Saves tax dollars. A refund by direct deposit costs less than a check.



You can check with your financial institution to make sure your deposit will be accepted and to get the correct routing and account numbers. The IRS is not responsible for a lost refund if you enter the wrong account information.

If you file a joint return and fill in lines 67b through 67d, you are appointing your spouse as an agent to receive the refund. This appointment cannot be changed later.

### Line 67b

The routing number must be nine digits. The first two digits must be 01 through 12 or 21 through 32. Otherwise, the direct deposit will be rejected and a check sent instead. On the sample check on page 51, the routing number is 250250025.

Your check may state that it is payable through a bank different from the financial institution at which you have your checking account. If so, do not use the routing number on that check. Instead, contact your financial institution for the correct routing number to enter on line 67b.

### Line 67d

The account number can be up to 17 characters (both numbers and letters). Include hyphens but omit spaces and special symbols. Enter the number from left to right and leave any unused boxes blank. On the sample check on page 51, the account number is 20202086. Be sure not to include the check number.

(Continued on page 51)



Some financial institutions will not allow a joint refund to be deposited into an individual account. If the direct deposit is re-

jected, a check will be sent instead. The IRS is not responsible if a financial institution rejects a direct deposit.

# Line 68

# Applied to 2001 Estimated Tax

Enter on line 68 the amount, if any, of the overpayment on line 66 you want applied to your 2001 estimated tax. We will apply this amount to your account unless you attach a statement requesting us to apply it to your spouse's account. Include your spouse's social security number in the attached statement. This election to apply part or all of the amount overpaid to your 2001 estimated tax cannot be changed later.

# Amount You Owe

## Line 69

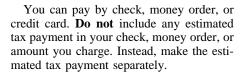
### Amount You Owe



Sample Check

You do not have to pay if line 69 is under \$1.

Include any estimated tax penalty from line 70 in the amount you enter on line 69.



To Pay by Check or Money Order. Make your check or money order payable to the "United States Treasury" for the full amount due. Do not send cash. Do not attach the payment to your return. Write "2000 Form 1040" and your name, address, daytime phone number, and social security number (SSN) on your payment. If you are filing a joint return, enter the SSN shown first on your tax return.

To help us process your payment, enter the amount on the right side of the check like this: \$ XXX.XX. Do not use dashes or lines (for example, do not enter "\$ XXX-" or "\$ XXX  $\frac{XX}{100}$ ").

Then, please complete **Form 1040-V** following the instructions on that form and enclose it in the envelope with your payment. Although you do not have to use Form 1040-V, doing so allows us to process your payment more accurately and efficiently.

**To Pay by Credit Card.** You may use your American Express® Card, Discover® Card, or MasterCard® card. To pay by credit card, call toll free or access by Internet one of the service providers listed on this page and follow the instructions of the provider. A convenience fee will be charged by the service provider based on the amount you are paying. Fees may vary between the providers. You will be told what the fee is during the transaction and you will have the option to either continue or cancel the transaction. You can also find out what the fee will be by calling the provider's toll-free automated

1234 FRANK MAPLE KATHY MAPLE 15-0000/ 123 Main Street Anyplace, NJ 07000 PAY TO THE ORDER OF DOLLARS Routing Account number number ANYPLACE BANK Do not include Anyplace, NJ 07000 (line 67b) (line 67d) the check number. For | :(250250025)| :(202020m+86)m · 1234

Note. The routing and account numbers may be in different places on your check.

customer service number or visiting the provider's Web Site shown below. **If you paid by credit card**, enter on page 1 of Form 1040 in the upper left corner the confirmation number you were given at the end of the transaction and the amount you charged (not including the convenience fee).

> Official Payments Corporation 1-800-2PAY-TAX (1-800-272-9829) 1-877-754-4413 (Customer Service) www.officialpayments.com

PhoneCharge, Inc.

1-888-ALLTAXX (1-888-255-8299) 1-877-851-9964 (Customer Service) www.About1888ALLTAXX.com



You may need to (a) increase the amount of income tax withheld from your pay or (b) make estimated tax payments for 2001.

See Income Tax Withholding and Estimated Tax Payments for 2001 on page 53.

### What if You Cannot Pay?

If you cannot pay the full amount shown on line 69 when you file, you may ask to make monthly **installment payments.** You may have up to 60 months to pay. However, you will be charged interest and may be charged a late payment penalty on the tax not paid by April 16, 2001, even if your request to pay in installments is granted. You must also pay a fee. To limit the interest and penalty charges, pay as much of the tax as possible when you file. But before requesting an installment agreement, you should consider other less costly alternatives, such as a bank loan.

To ask for an installment agreement, use **Form 9465.** You should receive a response to your request for installments within 30 days. But if you file your return after March 31, it may take us longer to reply.

# Line 70

### Estimated Tax Penalty



You must include household employment taxes reported on line 56 to see if you owe the penalty if line 58 is more than zero

**or** you would owe the penalty even if you did not include those taxes. But if you entered an amount on Schedule H, line 7, include the total of that amount plus the amount on Form 1040, line 56.

You may owe this penalty if:

• Line 69 is at least \$1,000 and it is more than 10% of the tax shown on your return or

• You did not pay enough estimated tax by any of the due dates. This is true even if you are due a refund.

For most people, the "tax shown on your return" is the amount on line 57 minus the total of any amounts shown on lines 60a and 62 and Forms 8828, 4137, 4136, and 5329 (Parts III, IV, V, VI, and VII only).

**Exceptions.** You will not owe the penalty if your 1999 tax return was for a tax year of 12 full months **and either** of the following applies.

**1.** You had no tax liability for 1999 and you were a U.S. citizen or resident for all of 1999 **or** 

**2.** The total of lines 58, 59, and 61 on your 2000 return is at least as much as the tax liability shown on your 1999 return. Your estimated tax payments for 2000 must have been made on time and for the required amount.



If your 1999 adjusted gross income was over \$150,000 (over \$75,000 if your 2000 filing status is married filing separately), item

**2** above applies only if the total of lines 58, 59, and 61 on your 2000 return is at least 108.6% of the tax liability shown on your 1999 return. This rule does not apply to farmers and fishermen.

### Figuring the Penalty

If the **Exceptions** above do not apply and you choose to figure the penalty yourself, see **Form 2210** (or **2210-F** for farmers and fishermen) to find out if you owe the penalty. If you do, you can use the form to figure the amount. In certain situations, you may be able to lower your penalty. For details, see the Instructions for Form 2210 (or 2210-F). Enter the penalty on Form 1040, line 70. Add the penalty to any tax due and enter the total on line 69. If you are due a refund, subtract the penalty from the overpayment you show on line 66. **Do not** file Form 2210 with your return unless Form 2210 indicates that you must do so. Instead, keep it for your records.

Because Form 2210 is complicated, if you want to, you can leave line 70 blank and the IRS will figure the penalty and send you a bill. We will not charge you interest on the penalty if you pay by the date specified on the bill.

# Sign Your Return

Form 1040 is not considered a valid return unless you sign it. If you are filing a joint return, your spouse must also sign. If your spouse cannot sign the return, see **Pub. 501**. If you have someone prepare your return, you are still responsible for the correctness of the return. If you are filing a joint return as a surviving spouse, see **Death of a Taxpayer** on page 54.

#### Child's Return

If your child cannot sign the return, either parent may sign the child's name in the space provided. Then, add "By (your signature), parent for minor child."

#### **Daytime Phone Number**

Providing your daytime phone number may help speed the processing of your return. We may have questions about items on your return, such as the earned income credit, credit for child and dependent care expenses, etc. By answering our questions over the phone, we may be able to continue processing your return without mailing you a letter. If you are filing a joint return, you may enter either your or your spouse's daytime phone number.

# Paid Preparer Must Sign Your Return

Generally, anyone you pay to prepare your return must sign it by hand in the space provided. Signature stamps or labels cannot be used. The preparer must give you a copy of the return for your records. Someone who prepares your return but does not charge you should not sign your return.

# Paid Preparer Authorization

If you want to allow the IRS to discuss your 2000 tax return with the paid preparer who signed it, check the "Yes" box in the signature area of the return. This authorization applies only to the individual whose signature appears in the "Paid Preparer's Use Only" section of your return. It does not apply to the firm, if any, shown in that section.

If you check the "Yes" box, you, and your spouse if filing a joint return, are authorizing the IRS to call the paid preparer to answer any questions that may arise during the processing of your return. You are also authorizing the paid preparer to:

• Give the IRS any information that is missing from your return,

• Call the IRS for information about the processing of your return or the status of your refund or payment(s), and

• Respond to certain IRS notices that you have shared with the preparer about math errors, offsets, and return preparation. The notices will not be sent to the preparer.

You are not authorizing the paid preparer to receive any refund check, bind you to anything (including any additional tax liability), or otherwise represent you before the IRS. If you want to expand the paid preparer's authorization, see **Pub. 947.** 

The authorization cannot be revoked. However, the authorization will automatically end no later than the due date (without regard to extensions) for filing your 2001 tax return. This is April 15, 2002, for most people.

# Assemble Your Return

Assemble any schedules and forms behind Form 1040 in order of the "Attachment Sequence No." shown in the upper right corner of the schedule or form. If you have supporting statements, arrange them in the same order as the schedules or forms they support and attach them last. **Do not** attach correspondence or other items unless required to do so. Attach a copy of Forms W-2, W-2G, and 2439 to the front of Form 1040. Also attach Form(s) 1099-R if tax was withheld.

Need more information or forms? See page 7.

# **General Information**

# How To Avoid Common Mistakes

Mistakes may delay your refund or result in notices being sent to you.

**1.** Make sure you entered the correct name and SSN for each dependent you claim on line 6c. Also, make sure you check the box in column (4) of line 6c for each dependent who is also a qualifying child for the child tax credit.

2. Check your math, especially for the child tax credit, earned income credit, taxable social security benefits, total income, itemized deductions or standard deduction, deduction for exemptions, taxable income, total tax, Federal income tax withheld, and refund or amount you owe.

**3.** Be sure you use the correct method to figure your tax. See the instructions for line 40 that begin on page 32.

**4.** Be sure to enter your social security number (SSN) in the space provided on page 1 of Form 1040. If you are married filing a joint or separate return, also enter your spouse's SSN. Be sure to enter your SSN in the space next to your name.

**5.** Make sure your name and address are correct on the peel-off label. If not, enter the correct information. If you did not get a peel-off label, enter your (and your spouse's) name in the same order as shown on your last return.

**6.** If you are taking the standard deduction and you checked any box on line 35a or you (or your spouse if filing jointly) can be claimed as a dependent on someone else's 2000 return, see page 31 to be sure you entered the correct amount on line 36.

**7.** If you received capital gain distributions but were not required to file Schedule D, make sure you check the box on line 13.

**8.** Remember to **sign** and date Form 1040 and enter your occupation.

**9.** Attach your W-2 form(s) and other required forms and schedules. Put all forms and schedules in the proper order. See **Assemble Your Return** on page 52.

**10.** If you owe tax and are paying by check or money order, be sure to include all the required information on your payment. See the instructions for line 69 on page 51 for details.

# What Are Your Rights as a Taxpayer?

You have the right to be treated fairly, professionally, promptly, and courteously by IRS employees. Our goal at the IRS is to protect your rights so that you will have the highest confidence in the integrity, efficiency, and fairness of our tax system. To ensure that you always receive such treatment, you should know about the many rights you have at each step of the tax process. For details, see **Pub. 1.** 

# **Innocent Spouse Relief**

You may qualify for relief from liability for tax on a joint return if (1) there is an understatement of tax because your spouse omitted income or claimed false deductions or credits, (2) you are divorced, separated, or no longer living with your spouse, or (3) given all the facts and circumstances, it would not be fair to hold you liable for the tax. See Form 8857 or Pub. 971 for more details.

## Income Tax Withholding and Estimated Tax Payments for 2001

If the amount you owe or the amount you overpaid is large, you may want to file a new **Form W-4** with your employer to change the amount of income tax withheld from your 2001 pay. In general, you do not have to make estimated tax payments if you expect that your 2001 Form 1040 will show a tax refund **or** a tax balance due the IRS of less than \$1,000. If your total estimated tax (including any household employment taxes or alternative minimum tax) for 2001 is \$1,000 or more, see **Form 1040-ES.** It has a worksheet you can use to see if you have to make estimated tax payments. For more details, see **Pub. 505.** 

# Do Both the Name and SSN on Your Tax Forms Agree With Your Social Security Card?

If not, certain deductions and credits may be reduced or disallowed, your refund may be delayed, and you may not receive credit for your social security earnings. If your Form W-2, Form 1099, or other tax document shows an incorrect SSN or name, notify your employer or the form-issuing agent as soon as possible to make sure your earnings are credited to your social security record. If the name or SSN on your social security card is incorrect, call the Social Security Administration at 1-800-772-1213.

# How Do You Make a Gift To Reduce the Public Debt?

If you wish to do so, make a check payable to "Bureau of the Public Debt." You can send it to: Bureau of the Public Debt, Department G, P.O. Box 2188, Parkersburg, WV 26106-2188. Or you can enclose the check with your income tax return when you file. Do not add your gift to any tax you may owe. See page 51 for details on how to pay any tax you owe.



If you itemize your deductions for 2001, you may be able to deduct this gift.

# **Address Change**

If you move after you file, always notify the IRS in writing of your new address. To do this, you can use **Form 8822.** 

# How Long Should Records Be Kept?

Keep a copy of your tax return, worksheets you used, and records of all items appearing on it (such as W-2 and 1099 forms) until the statute of limitations runs out for that return. Usually, this is 3 years from the date the return was due or filed, or 2 years from the date the tax was paid, whichever is later. You should keep some records longer. For example, keep property records (including those on your home) as long as they are needed to figure the basis of the original or replacement property. For more details, see **Pub. 552.** 

# **Amended Return**

File **Form 1040X** to change a return you already filed. Generally, Form 1040X must be filed within 3 years after the date the original return was filed, or within 2 years after the date the tax was paid, whichever is later. But you may have more time to file Form 1040X if you are physically or mentally unable to manage your financial affairs. See **Pub. 556** for details.

# Need a Copy of Your Tax Return?

If you need a copy of your tax return, use **Form 4506.** If you have questions about your account, call or write your local IRS office. If you want a printed copy of your account, it will be mailed to you free of charge.

# Death of a Taxpayer

If a taxpayer died before filing a return for 2000, the taxpayer's spouse or personal representative may have to file and sign a return for that taxpayer. A personal representative can be an executor, administrator, or anyone who is in charge of the deceased taxpayer's property. If the deceased taxpayer did not have to file a return but had tax withheld, a return must be filed to get a refund. The person who files the return should enter **"DECEASED,"** the deceased taxpayer's name, and the date of death across the top of the return.

If your spouse died in 2000 and you did not remarry in 2000, you can file a joint return. You can also file a joint return if your spouse died in 2001 before filing a return for 2000. A joint return should show your spouse's 2000 income before death and your income for all of 2000. Enter "Filing as surviving spouse" in the area where you sign the return. If someone else is the personal representative, he or she must also sign.

The surviving spouse or personal representative should promptly notify all payers of income, including financial institutions, of the taxpayer's death. This will ensure the proper reporting of income earned by the taxpayer's estate or heirs. A deceased taxpayer's social security number should not be used for tax years after the year of death, except for estate tax return purposes.

# Claiming a Refund for a Deceased Taxpayer

If you are filing a joint return as a surviving spouse, you only need to file the tax return to claim the refund. If you are a courtappointed representative, file the return and attach a copy of the certificate that shows your appointment. All other filers requesting the deceased taxpayer's refund must file the return and attach **Form 1310**.

For more details, use TeleTax topic 356 (see page 11) or see **Pub. 559.** 



CLICK.ZIP.FAST ROUND TRIP

# Fast Refunds Secure Accurate

Join the 40 million taxpayers who *e-file*! You can file and get your refund or even pay electronically. IRS *e-file* offers fast, safe, accurate, and easy alternatives to traditional paper returns. There is a quick and automatic IRS computer check for errors or other missing information upon receipt of the tax return information. This year, more forms and schedules can be *e-filed*—even those with a foreign address! The chance of an audit of an *e-filed* tax return is no greater than a paper tax return. Millions of taxpayers just like you filed their tax returns electronically using an IRS *e-file* option because of the many benefits:

- FREE Filing!
- Fast Refunds!
- Security!
- Accuracy!
- NEW Paperless Filing!
- Proof of Acceptance!
- Electronic Payments!
- File Federal and State Tax Returns Together!

Here's How You Can Participate in IRS *e-file* 



Use an Authorized IRS *e-file* Provider. Many tax professionals file tax returns electronically for their clients. Ask for IRS *e-file*. You can prepare

your own return and have a professional electronically transmit it to the IRS or you can have your return prepared and transmitted by a tax professional. Depending on the tax professional and the specific services requested, a fee may be charged. Look for the "Authorized IRS *e-file* Provider" sign or

check the IRS Web Site and click on "Electronic Services" for an "Authorized IRS *e-file* Provider" near you.

IRS e-file Through Your Personal Computer. You can file your tax return in a fast, safe, convenient way through your personal computer right from home. And now it's paperless! Find free filing opportunities at our Web Site, click on "Electronic Services" and then click on "IRS e-file Partners." For a list of software companies that participate in the IRS e-file program, visit our Web Site, click on "Electronic Services" and then click on "On-Line Filing Software Companies." Depending on which software program you use to file your taxes, you will need a modem and/or Internet access. IRS e-file using a personal computer is available 24 hours a day, 7 days a week.



**IRS** *e-file* **Using a Telephone.** For millions of eligible taxpayers, TeleFile is the easiest way to file. TeleFile allows you to file

your simple Federal tax return using a touchtone phone. Only taxpayers who met the qualifications for Form 1040EZ in the prior year may qualify to use TeleFile for the current year. A TeleFile Tax Package is automatically mailed to those who qualify. TeleFile is completely paperless—there are no forms to mail. Just complete the TeleFile Tax Record in the booklet, pick up a telephone, and call the toll-free number any time day or night. TeleFile usually takes about 10 minutes and it's absolutely FREE. **Parents: If your children receive a TeleFile Tax Package, please encourage them to use TeleFile.** 

**IRS** *e-file* **Through Employers and Financial Institutions.** Some businesses offer free *e-file* to their employees, members, or customers. Others offer it for a fee. Ask your employer or financial institution if they offer IRS *e-file* as an employee, member, or customer benefit.

**Visit a VITA or TCE Site.** Volunteer Income Tax Assistance (VITA) and Tax Counseling for the Elderly (TCE) sites are open to low-income individuals, others who need help with their tax returns, and the elderly. Both programs are free and can be found in community locations such as libraries, colleges, universities, shopping malls, and retirement and senior centers. Find the closest VITA or TCE site by calling 1-800-829-1040. Remember to take your, your spouse's, and your dependent's social security card and other identifying documents. Ask for IRS *e-file* at these sites.

#### More About IRS e-file Benefits

Get a Fast Refund. Choose Direct Deposit—a fast, simple, safe, secure way to have your Federal income tax refund deposited automatically into your checking or savings account. To choose Direct Deposit, taxpayers indicate on the refund portion of the electronic return, the financial institution's routing number, the account number, and the type of account—either checking or savings. Taxpayers who file electronically and choose Direct Deposit receive their refunds in less than half the time that paper filers do!

**Paperless Filing.** Paperless filing is available to most taxpayers who file electronically using tax preparation software or file through a tax professional. The process includes self-selecting a five-digit Personal Identification Number (PIN) and entering two pieces of information from your 1999 tax return. If you don't have your 1999 return, call the IRS (see page 13) to get a free transcript of your account. It may take 7 to 10 days to receive the transcript. Paperless filing is also available for first-time filers who were 16 or older on December 31, 2000. There's nothing to sign and nothing to mail; not even your W-2s.

**Electronic Payment Options.** If you have a balance due, you can make your payment electronically.

Direct Debit. You can file and pay in a single step by authorizing a direct debit (automatic withdrawal) payment from your checking or savings account. This option is available through tax software packages, tax professionals, and TeleFile. If you select the direct debit payment option, you will be prompted to enter your account number, your financial institution's routing number, and account type (checking or savings). You can schedule the payment for a future date up to and including the tax return due date (April 16, 2001). Check with your financial institution to make sure that an automatic withdrawal is allowed and to get the correct routing and account numbers.

*Credit Card.* You can also file and pay in a single step by authorizing a credit card payment. This option is available through some tax software packages and tax professionals. Two other ways to pay by credit card are by phone or Internet (see page 51, "Amount You Owe" for details). Service providers charge a convenience fee for credit card payments.

File Federal and State Tax Returns Together. File Federal and state tax returns together using *e-file* and double the benefits of *e-file*! The tax preparation software automatically transfers relevant data from the Federal return to the state return as the information is entered. All states that have income taxes support *e-file*. Most states offer the same benefits that IRS *e-file* offers. Check the IRS Web Site for a list of companies that provide state on-line filing software. **Form 1040PC Is History!** The IRS no longer accepts the Form 1040PC format. If you used Form 1040PC in the past, the IRS encourages you to file using the fastest, most accurate way to file—IRS *e-file*!

# Other Ways To Get Help

Send Your Written Tax Questions to the IRS. You should get an answer in about 30 days. If you do not have the address, call us. See page 13 for the number. Do not send questions with your return.

Assistance With Your Return. IRS offices can help you prepare your return. An assister will explain a Form 1040EZ, 1040A, or 1040 with Schedules A and B to you and other taxpayers in a group setting. You may also be able to file your return electronically by computer free of charge at some IRS offices. To find the IRS office nearest you, look in the phone book under "United States Government, Internal Revenue Service" or call us. See page 13 for the number.

VITA and TCE. These programs help older, disabled, low-income, and non-English-speaking people fill in their returns. For details, call us. See page 13 for the number. If you received a Federal income tax package in the mail, take it with you when you go for help. Also take a copy of your 1999 tax return if you have it. **Or** to find the nearest AARP Tax-Aide site, visit AARP's Web Site at www.aarp.org/taxaide or call **1-877-227-7844**.

**On-Line Services.** If you subscribe to an on-line service, ask about on-line filing or tax information.

Large-Print Forms and Instructions. Pub. 1614 has large-print copies of Form 1040, Schedules A, B, D, E, EIC, and R, and Form 1040-V, and their instructions. You can use the large-print forms and schedules as worksheets to figure your tax, but you cannot file on them. You can get Pub. 1614 by phone or mail. See pages 7 and 57.

Help for People With Disabilities. Telephone help is available using TTY/TDD equipment. See page 13 for the number. Braille materials are available at libraries that have special services for people with disabilities.

# **Interest and Penalties**



You do not have to figure the amount of any interest or penalties you may owe. Because figuring these amounts can be com-

plicated, we will do it for you if you want. We will send you a bill for any amount due.

If you include interest or penalties (other than the estimated tax penalty) with your payment, identify and enter the amount in the bottom margin of Form 1040, page 2. Please **do not** include interest or penalties (other than the estimated tax penalty) in the **amount you owe** on line 69.

#### Interest

We will charge you interest on taxes not paid by their due date, even if an extension of time to file is granted. We will also charge you interest on penalties imposed for failure to file, negligence, fraud, substantial valuation misstatements, and substantial understatements of tax. Interest is charged on the penalty from the due date of the return (including extensions).

### Penalties

Late Filing. If you do not file your return by the due date (including extensions), the penalty is usually 5% of the amount due for each month or part of a month your return is late, unless you have a reasonable explanation. If you do, attach it to your return. The penalty can be as much as 25% (more in some cases) of the tax due. If your return is more than 60 days late, the minimum penalty will be \$100 or the amount of any tax you owe, whichever is smaller.

Late Payment of Tax. If you pay your taxes late, the penalty is usually ½ of 1% of the unpaid amount for each month or part of a month the tax is not paid. The penalty can be as much as 25% of the unpaid amount. It applies to any unpaid tax on the return. This penalty is in addition to interest charges on late payments.

**Frivolous Return.** In addition to any other penalties, the law imposes a penalty of \$500 for filing a frivolous return. A frivolous return is one that does not contain information needed to figure the correct tax or shows a substantially incorrect tax because you take a frivolous position or desire to delay or interfere with the tax laws. This includes altering or striking out the preprinted language above the space where you sign.

**Other.** Other penalties can be imposed for negligence, substantial understatement of tax, and fraud. Criminal penalties may be imposed for willful failure to file, tax evasion, or making a false statement. See **Pub. 17** for details on some of these penalties.

The IRS Restructuring and Reform Act of 1998, the Privacy Act of 1974, and Paperwork Reduction Act of 1980 require that when we ask you for information we must first tell you our legal right to ask for the information, why we are asking for it, and how it will be used. We must also tell you what could happen if we do not receive it and whether your response is voluntary, required to obtain a benefit, or mandatory under the law.

This notice applies to all papers you file with us, including this tax return. It also applies to any questions we need to ask you so we can complete, correct, or process your return; figure your tax; and collect tax, interest, or penalties.

Our legal right to ask for information is Internal Revenue Code sections 6001, 6011, and 6012(a) and their regulations. They say that you must file a return or statement with us for any tax you are liable for. Your response is mandatory under these sections. Code section 6109 requires that you provide your social security number or individual taxpayer identification number on what you file. This is so we know who you are, and can process your return and other papers. You must fill in all parts of the tax form that apply to you. But you do not have to check the boxes for the Presidential Election Campaign Fund or for authorizing the IRS to discuss your return with the paid preparer shown. You also do not have to provide your daytime phone number.

You are not required to provide the information requested on a form that is subject to the Paperwork Reduction Act unless the form displays a valid OMB control number. Books or records relating to a form or its instructions must be retained as long as their contents may become material in the administration of any Internal Revenue law.

We ask for tax return information to carry out the tax laws of the United States. We need it to figure and collect the right amount of tax.

If you do not file a return, do not provide the information we ask for, or provide fraudulent information, you may be charged penalties and be subject to criminal prosecution. We may also have to disallow the exemptions, exclusions, credits, deductions, or adjustments shown on the tax return. This could make the tax higher or delay any refund. Interest may also be charged.

Generally, tax returns and return information are confidential, as stated in Code section 6103. However, Code section 6103 allows or requires the Internal Revenue Service to disclose or give the information shown on your tax return to others as described in the Code. For example, we may disclose your tax information to the Department of Justice, to enforce the tax laws, both civil and criminal, and to cities, states, the District of Columbia, U.S. commonwealths or possessions, and certain foreign governments to carry out their tax laws. We may disclose your tax information to the Department of Treasury and contractors for tax administration purposes; and to other persons as necessary to obtain information which we cannot get in any other way in order to determine the amount of or to collect the tax you owe. We may disclose your tax information to the Comptroller General of the United States to permit the Comptroller General to review the Internal Revenue Service. We may also disclose your tax

information to Committees of Congress; Federal, state, and local child support agencies; and to other Federal agencies for the purposes of determining entitlement for benefits or the eligibility for and the repayment of loans.

Please keep this notice with your records. It may help you if we ask you for other information. If you have questions about the rules for filing and giving information, please call or visit any Internal Revenue Service office.

# The Time It Takes To Prepare Your Return

We try to create forms and instructions that can be easily understood. Often this is difficult to do because our tax laws are very complex. For some people with income mostly from wages, filling in the forms is easy. For others who have businesses, pensions, stocks, rental income, or other investments, it is more difficult.

#### We Welcome Comments on Forms

If you have comments concerning the accuracy of the time estimates shown below or suggestions for making these forms simpler, we would be happy to hear from you. You can e-mail us your suggestions and comments through the IRS Internet Home Page (www.irs.gov/help/email.html) or write to the Tax Forms Committee, Western Area Distribution Center, Rancho Cordova, CA 95743-0001. **Do not** send your return to this address. Instead, see the back cover.

### **Estimated Preparation Time**

The time needed to complete and file Form 1040, its schedules, and accompanying worksheets will vary depending on individual circumstances. The estimated average times are:

Form	Recordkeeping	Learning about the law or the form	Preparing the form	copying, assembling, and sending the form to the IRS	Totals
Form 1040	2 hr., 45 min.	3 hr., 25 min.	6 hr., 16 min.	35 min.	13 hr., 1 min.
Sch. A	3 hr., 4 min.	39 min.	1 hr., 34 min.	20 min.	5 hr., 37 min.
Sch. B	33 min.	8 min.	25 min.	20 min.	1 hr., 26 min.
Sch. C	6 hr., 2 min.	1 hr., 21 min.	2 hr., 19 min.	41 min.	10 hr., 23 min.
Sch. C-EZ	45 min.	3 min.	35 min.	20 min.	1 hr., 43 min.
Sch. D	1 hr., 30 min.	3 hr., 4 min.	1 hr., 50 min.	34 min.	6 hr., 58 min.
Sch. D-1	13 min.	1 min.	11 min.	34 min.	59 min.
Sch. E	3 hr., 3 min.	1 hr., 1 min.	1 hr., 25 min.	34 min.	6 hr., 3 min.
Sch. EIC		1 min.	13 min.	20 min.	34 min.
Sch. F:					
Cash Method	3 hr., 29 min.	36 min.	1 hr., 27 min.	20 min.	5 hr., 52 min.
Accrual Method	3 hr., 36 min.	26 min.	1 hr., 25 min.	20 min.	5 hr., 47 min.
Sch. H	1 hr., 38 min.	30 min.	53 min.	34 min.	3 hr., 35 min.
Sch. J	19 min.	10 min.	1 hr., 11 min.	20 min.	2 hr.
Sch. R	19 min.	15 min.	30 min.	34 min.	1 hr., 38 min.
Sch. SE:					
Short	13 min.	14 min.	12 min.	13 min.	52 min.
Long	26 min.	20 min.	33 min.	20 min.	1 hr., 39 min.

# Order Blank for Forms and Publications

The most frequently ordered forms and publications are listed on the order blank below. See pages 8 through 10 for the titles of the forms and publications. We will mail you two copies of each form and one copy of each publication you order. To help reduce waste, please order only the items you need to prepare your return.



For faster ways of getting the items you need, such as by computer or fax, see page 7.

# How To Use the Order Blank

Circle the items you need on the order blank below. Use the blank spaces to order items not listed. If you need more space, attach a separate sheet of paper. Print or type your name and address accurately in the space provided below. An accurate address is necessary to ensure delivery of your order. Cut the order blank on the dotted line. Enclose the order blank in your own envelope and send it to the IRS address shown below that applies to you. You should receive your order within 10 days after we receive your request.

**Do not** send your tax return to any of the addresses listed on this page. Instead, see the back cover.

Apt./Suite/Room

International postal code

ZIP code

#### Where To Mail Your Order Blank for Free Forms and Publications

THEN mail to	AT this address
Western Area Distribution Center	Rancho Cordova, CA 95743-0001
Central Area Distribution Center	P.O. Box 8903 Bloomington, IL 61702-8903
Eastern Area Distribution Center	P.O. Box 85074 Richmond, VA 23261-5074
	Western Area Distribution Center Central Area Distribution Center

Detach at this line

### **Order Blank**

Fill in your name and address.

Number and street

Name

City

State

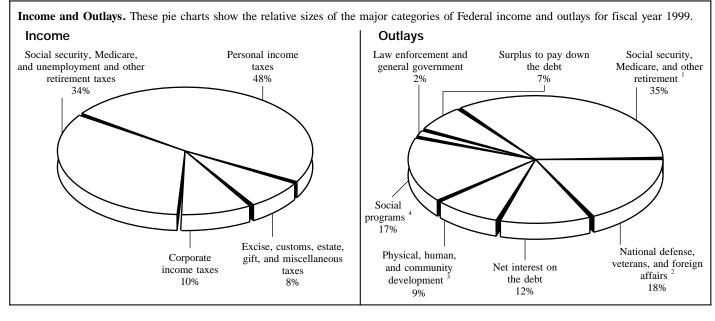
Foreign country

Daytime phone number

The items in **bold** may be picked up at many IRS offices, post offices, and libraries. You may also download all these items from the Internet at www.irs.gov or place an electronic order for them.

1040	Schedule F (1040)	Schedule 3 (1040A)	2441	8812	Pub. 463	Pub. 527	Pub. 910
Schedules A&B (1040)	Schedule H (1040)	1040EZ	3903	8822	Pub. 501	Pub. 529	Pub. 926
Schedule C (1040)	Schedule J (1040)	1040-ES (2001)	4562	8829	Pub. 502	Pub. 535	Pub. 929
Schedule C-EZ (1040)	Schedule R (1040)	1040-V	4868	8863	Pub. 505	Pub. 550	Pub. 936
Schedule D (1040)	Schedule SE (1040)	1040X	5329	9465	Pub. 508	Pub. 554	Pub. 970
Schedule D-1 (1040)	1040A	2106	8283	Pub. 1	Pub. 521	Pub. 575	Pub. 972
Schedule E (1040)	Schedule 1 (1040A)	2106-EZ	8582	Pub. 17	Pub. 523	Pub. 590	
Schedule EIC (1040A or 1040)	Schedule 2 (1040A)	2210	8606	Pub. 334	Pub. 525	Pub. 596	

Circle the forms and publications you need. The instructions for any form you order will be included.



On or before the first Monday in February of each year, the President is required by law to submit to the Congress a budget proposal for the fiscal year that begins the following October. The budget plan sets forth the President's proposed receipts, spending, and the surplus or deficit for the Federal Government. The plan includes recommendations for new legislation as well as recommendations to change, eliminate, and add programs. After receiving the President's proposal, the Congress reviews it and makes changes. It first passes a budget resolution setting its own targets for receipts, outlays, and the surplus or deficit. Next, individual spending and revenue bills that are consistent with the goals of the budget resolution are enacted.

In fiscal year 1999 (which began on October 1, 1998, and ended on September 30, 1999), Federal income was \$1,827 billion and outlays were \$1,703 billion, leaving a surplus of \$124 billion.

#### Footnotes for Certain Federal Outlays

**1. Social security, Medicare, and other retirement:** These programs provide income support for the retired and disabled and medical care for the elderly.

**2. National defense, veterans, and foreign affairs:** About 15% of outlays were to equip, modernize, and pay our armed forces and to fund other national defense activities; about 2% were for veterans benefits and services; and about 1% were for international activities, including military and economic assistance to foreign countries and the maintenance of U.S. embassies abroad.

**3.** Physical, human, and community development: These outlays were for agriculture; natural resources; environment; transportation; aid for elementary and secondary education and direct assistance to college students; job training; deposit insurance, commerce and housing credit, and community development; and space, energy, and general science programs.

**4. Social programs:** About 12% of total outlays were for Medicaid, food stamps, temporary assistance for needy families, supplemental security income, and related programs; and 6% for health research and public health programs, unemployment compensation, assisted housing, and social services.

Note. Detail may not add to totals due to rounding. The percentages on this page exclude undistributed offsetting receipts, which were -\$40 billion in fiscal year 1999. In the budget, these receipts are offset against spending in figuring the outlay totals shown above. These receipts are for the U.S. Government's share of its employee retirement programs, rents and royalties on the Outer Continental Shelf, and proceeds from the sale of assets.

# Index to Instructions

Address Change							19 :	and	53
Addresses of Internal	Rev	enue	Ser	vice					
Centers						. 1	Back	Co	ver
Adjusted Gross Incom	ie							27-	-30
Adoption Expenses-									
Credit for									38
Employer-Provided			s for						21
Advance Earned Incon					nts				38
After School Child Ca	ire E	xpe	nses						35
Alimony Paid		÷							30
Alimony Received									22
Alternative Minimum	Tax					-		33	-34
Amended Return						-			54
Amount You Owe					2				51
A	:	•	:		2	•	•	23	-25
At-Risk Rules	•	•	•				∗, an		
Attachments to the Re	• •turn	•	•	U	. ,	- 0	,		52

### В

Blindness—Proof of	30–31
Business Income and Expenses (Schedule C	) . C-1*
Business Use of Home A-5*, C	-5*, and F-6*

### $\overline{c}$

С	
Capital Gains and Losses (Schedule D).	D-1*
Capital Gain Distributions	
Capital Gain Tax Worksheet	. 33
Casualty and Theft Losses	A-5*
Charity—Gifts to	
Child and Dependent Care Expenses-	
Credit for	. 35
Child Tax Credits	, and 50
Children of Divorced or Separated	
Parents-Exemption for	. 20
Community Property States	. 21
Contributions To Reduce the Public Debt	. 53
Corrective Distributions	. 21
Customer Service Standards	. 6
D	
Day-Care Center Expenses	. 35
Death of a Taxpayer	54
Debt, Gift To Reduce the Public	53
Dependent Care Benefits	21
Dependents—	•
Exemptions for	. 20
Standard Deduction	31
Who Can Be Claimed as	20
Direct Deposit of Refund	50-51
Disclosure, Privacy Act, and Paperwork Reductio	n
Act Notice	. 56
Dividends-	
Nominee	B-2*
Other Distributions	21-22
Divorced or Separated Parents-Children of	. 20
Dual-Status Aliens	. 15

### F

L						
Earned Income Credit (EIC)			14	l an	d 40	-49
Nontaxable Earned Income .						42
Education—						
Credits			. 3	85 ai	nd A	-5*
Expenses		27-2	9, 3	5, a	nd A	-5*
Recapture of Education Credits	s.			·.		32
Elderly Persons-						
Expenses for Care of						35
Credit for						35
Standard Deduction						31
Electronic Filing (e-file) .			. 3	3 an	d 54	-55
Employee Business Expenses					A	-5*
Estates and Trusts						-6*
Estimated Tax		39.			and	53
Excess Salary Deferrals						21
Excess Social Security and RRTA	A Ta	ax Wi	ithhe	eld		50
Exemptions						-20
Extension of Time To File				15	and	50
	-	-	-			
F						
I Erme Income and Ermone (Cale	.11	- E)			Б	1.4
Farm Income and Expenses (Sche				•		-1*

Farm Income and Expenses (Schedule F)		. F-1*
Farm Income Averaging (Schedule J)		. J-1*
Filing Requirements		15-16
Filing Status		. 19
Foreign Accounts and Trusts		B-2*

Foreign-Source Income	:				20-21
Foreign Tax Credit					34–35
Form W-2					. 21
Forms W-2, 1098, and Report Certain Items					17–18
Forms, How To Get					7

Report Certain Forms, How To C										8 7
G										-
Gambling .							. 2	26 ai	nd A-6	*
Gifts to Charity									A-4	*
Golden Parachute	Par	yme	nts						. 3	9
Group-Term Life	Ins	uran	ice. I	Unco	ollec	ted '	Tax	on	. 3	9

### Н

Head of Household				19
Health Insurance Deduction-				
Self-Employed		29	and	30
Help With Unresolved Tax Issues				6
Home, Sale of			. D-	2*
Household Employment Taxes .				38
1.				

### I

Income	20-27
	39 and 53
Income Tax Withholding (Federal)	39 and 53
Individual Retirement Arrangements (IRAs)-	
Contributions to (line 23)	14 and 27
Distributions from (lines 15a and 15b)	23
Nondeductible Contributions to .	23 and 27
Injured Spouse Claim	50
Innocent Spouse Relief	53
Installment Payments	13 and 51
Interest—	
Late Payment of Tax	55
Penalty on Early Withdrawal of Savings	30
Interest Income—	
Exclusion of Savings Bond Interest	. B-1*
Nominee	B-1*
Taxable	21 and B-1*
	21 and B-1*
Interest You Paid	A-3*
Itemized Deductions or Standard Deduction	31-32

### L

Line Instructions for Form 104	0					- 19	9–52
Long-Term Care Insurance				. 2	29 a	nd /	A-1*
Lump-Sum Distributions .	•	•	•	•	•		25

### М

Medical and Dental Expenses	A-1*
Medical Savings Accounts (MSAs)	29
Mileage Rates, Standard . 14, A-1*, A	
Miscellaneous Itemized Deductions A	-5* and A-6*
Mortgage Interest Credit	38 and A-3*
Moving Expenses	29

#### N Na C

Name Change							19 and 53
National Debt, Gift	To R	educ	e th	e			53
Nonresident Alien		•	•	•	•	•	15 and 19

0		
Order Blank for Forms and Publications		. 57
Original Issue Discount (OID)		B-1*
Other Income		25 - 27
Other Taxes		38-39

P						
Paid Preparer Authorization						52
Partnerships					, 1	E-5*
Partnership Expenses, Unre					, 1	E-5*
Passive Activity-						
Losses		C-2*,	E-4	*, a	nd 🛛	F-2*
Material Participation			C-2	2* a	nd	F-2*
Payments					3	9–50
Penalty-						
Early Withdrawal of Sav	ings					30
Estimated Tax						52
Frivolous Return .						55
Late Filing						55
Late Payment						55
Other						55

Pensions and Annuities			23-2	25
Preparer—Tax Return			. 4	52
Presidential Election \$3 Check-Off			. 1	19
Private Delivery Services			. 1	
Public Debt, Gift To Reduce the				
Publications, How To Get				7

0	
Qualified Retirement Plans—Deduction for Qualified State Tuition Program Earnings	30 17 and 26
Quanned State Tuttion Program Earnings .	17 and 20

# R

Railroad Ret	iremen	t Ben	efits-	_					
Treated as	s a Pen	sion							. 23
Treated as	s Socia	1 Secu	irity						. 25
Records-Ho	ow Lon	ig To	Kee	þ					53-54
Refund .		۰.	. '	٠.					50-51
Refund Infor									. 11
Refund Offse	et .								. 50
Refunds, Cre									
Local Inc									. 22
Rental Incon	ne and	Exper	nses	(Scl	nedu	le E	).		, E-1*
Retirement F	'lan De	ductio	on—	Self	-Em	ploy	ed		. 30
Rights of Ta	xpayers	s.							. 53
Rollovers								23	and 25
Roth IRAs									. 23
Rounding Of									. 21
Royalties .						1			E-1*
		-					-	-	
S									
Sale of Hom									D-2*
Sale of Hom			•	·	•	•	•	•	D-2*

5					
Sale of Home				D-2*	
Schedules, Instructions for				A-1*	
Scholarship and Fellowship Grants				. 21	
S Corporations				. E-5*	
Self-Employment Tax—					
Income Subject to				SE-2*	
Deduction for One-Half of				. 29	
Signing Your Return				. 52	
Social Security and Equivalent Railro	oad				
Retirement Benefits				. 25	
Social Security Number			19 a	and 53	
Standard Deduction or Itemized Dedu	uction	IS		31-32	
State and Local Income Taxes-Taxa	able				
Refunds, Credits, or Offsets of .				. 22	
Statutory Employees	21,	C-2*	, and	d C-6*	
Student Loan Interest Deduction .	•	14	and	27–29	

# Ŧ

Alternative Minimum Tax Lump-Sum Distributions.	•		•	•	33-34	
IRAs, Other Retirement Pla	• •	ind I			. 23	
Recapture					38-39	
Section 72(m)(5)			-		. 39	
Self-Employment Tax					SE-1*	
Tax Rate Schedules					. 71	
Tax Table					59–70	
Taxes You Paid			•		A-2*	
Taxpayer Advocate, Office of .	•		•		. 6	
Telephone Assistance—						
Federal Tax Information .					11-13	
TeleTax Information .					11-12	
Tip Income				21	and 38	
Tips Reported to Employer, Unco	ollec	ted 7	Гах	on	. 39	
Trusts—Foreign					B-2*	

Unemployment Compensation .		_			. 25
U.S. Citizens and Resident Aliens Living Abroad				15	and 20
Living Abroad	•	•	•	15	anu 20
W					
What if You Cannot Pay?				13	and 51
When Should You File?					. 15
Where Do You File?		15	and	Back	Cover
Who Must File					15-16
Who Should File					. 15
Widows and Widowers, Qualifying	;				. 19
Winnings-Prizes, Gambling, and	Lot	ter	ies		
(Other Income)					25 - 27
Withholding-Federal Income Tax				39	and 53

\* These items may not be included in this package. To reduce printing costs, we have sent you only the forms you may need based on what you filed last year.

# Where Do You File?

What's Inside?

If an envelope addressed to "Internal Revenue Service Center" came with this booklet, please use it. If you do not have one or if you moved during the year, mail your return to the Internal Revenue Service Center shown that applies to you.



Envelopes without enough postage will be returned to you by the post office. Your envelope may need additional postage if it contains more than five pages or is oversized (for example, it is over 1/4" thick). Also, include your complete return address.

	THEN use this address if you:				
IF you live in	Are not enclosing a check or money order	Are enclosing a check or money order			
Florida, Georgia, South Carolina, West Virginia	Internal Revenue Service Center Atlanta, GA 39901-0002	Internal Revenue Service Center Atlanta, GA 39901-0102			
Delaware, New Jersey, New York (New York City and counties of Nassau, Rockland, Suffolk, and Westchester)	Internal Revenue Service Center Holtsville, NY 00501-0002	Internal Revenue Service Center Holtsville, NY 00501-0102			
New York (all other counties), Connecticut, Maine, Massachusetts, New Hampshire, Rhode Island, Vermont	Internal Revenue Service Center Andover, MA 05501-0002	Internal Revenue Service Center Andover, MA 05501-0102			
Illinois, Iowa, Kansas, Minnesota, Missouri, Oregon, Wisconsin	Internal Revenue Service Center Kansas City, MO 64999-0002	Internal Revenue Service Center Kansas City, MO 64999-0102			
District of Columbia, Indiana, Maryland, Pennsylvania, Virginia	Internal Revenue Service Center Philadelphia, PA 19255-0002	Internal Revenue Service Center Philadelphia, PA 19255-0102			
Michigan, Ohio	Internal Revenue Service Center Cincinnati, OH 45999-0002	Internal Revenue Service Center Cincinnati, OH 45999-0102			
Colorado, Idaho, Montana, New Mexico, Oklahoma, Texas, Wyoming	Internal Revenue Service Center Austin, TX 73301-0002	Internal Revenue Service Center Austin, TX 73301-0102			
Arizona, California (counties of Alpine, Amador, Butte, Calaveras, Colusa, Contra Costa, Del Norte, El Dorado, Glenn, Humboldt, Lake, Lassen, Marin, Mendocino, Modoc, Napa, Nevada, Placer, Plumas, Sacramento, San Joaquin, Shasta, Sierra, Siskiyou, Solano, Sonoma, Sutter, Tehama, Trinity, Yolo, and Yuba), Nevada, North Dakota, South Dakota, Utah, Washington	Internal Revenue Service Center Ogden, UT 84201-0002	Internal Revenue Service Center Ogden, UT 84201-0102			
California (all other counties), Alaska, Hawaii	Internal Revenue Service Center Fresno, CA 93888-0002	Internal Revenue Service Center Fresno, CA 93888-0102			
Alabama, Arkansas, Kentucky, Louisiana, Mississippi, Nebraska, North Carolina, Tennessee	Internal Revenue Service Center Memphis, TN 37501-0002	Internal Revenue Service Center Memphis, TN 37501-0102			
All APO and FPO addresses, American Samoa, nonpermanent residents of Guam or the Virgin Islands*, Puerto Rico ( <i>or if excluding income under Internal Revenue Code section 933</i> ), a foreign country: U.S. citizens and those filing Form 2555, 2555-EZ, or 4563	Internal Revenue Service Center Philadelphia, PA 19255-0215 USA	Internal Revenue Service Center Philadelphia, PA 19255-0215 USA			

\* Permanent residents of Guam should use: Department of Revenue and Taxation, Government of Guam, P.O. Box 23607, GMF, GU 96921; permanent residents of the Virgin Islands should use: V.I. Bureau of Internal Revenue, 9601 Estate Thomas, Charlotte Amalie, St. Thomas, VI 00802.

> **Instructions for Form 1040** Index (inside back cover) When to file (page 15) What's new for 2000 (page 14) **Commissioner's message (page 2)** How to comment on forms (page 56) How to avoid common mistakes (page 53)

> > ${f igodold S}$

Help with unresolved tax issues (page 6) Free tax help (pages 7 and 55) How to get forms and publications (page 7) Tax table (page 59) How to make a gift to reduce the public debt (page 53)